369-144 1 03.16.10

### Pico Wireless Control and Pedestal

The Pico Wireless Control is a flexible and easy to use device that allows the user to control Maestro Wireless dimmers, lamp dimmers, and switches. The Pico wireless control can function as a tabletop control on a pedestal, a lightweight handheld remote, a control clipped to a car visor, or it can be wall-mounted with or without a Lutron® Claro® faceplate, to mimic a traditional keypad. The battery operated control requires no external power or communication wiring.

### **Features**

- · Provides control for Maestro Wireless dimmers and switches, allowing users to:
  - · Raise and lower lighting levels (MRF2-3BRL-L, MRF2-2BRL-L)
  - · Recall favorite lighting levels
- · Control available in 8 colors to suit a variety of applications
- · Easy configuration for use as a handheld control, car visor control, wall-mount control, or table top control with use of the optional pedestal
- Simply installed in a 1-gang, 2-gang or multi-gang installation with the included wall mount adapter and mounting template
- Tabletop pedestal available in black and white
- · Battery powered control requires no wiring
- · Control provided with the battery included
- · Can provide control to up to ten (10) Maestro Wireless dimmers, switches and lamp dimmers within a 100 ft (30 m) line of sight, or 30 ft (9 m) through walls, range

### **Model Numbers**

### Pico wireless controls

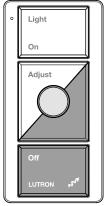
MRF2-3BRL-L-XX 3 buttons with Raise/Lower MRF2-3B-L-XX 3 buttons with Preset Button MRF2-3B-L-XX-E01 3 buttons with Welcome Button MRF2-2BRL-L-XX 2 buttons with Raise/Lower

MRF2-2B-L-XX 2 buttons

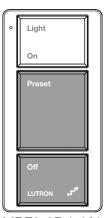
### **Pedestals**

I -PFD1-XX Single pedestal L-PED2-XX Double pedestal

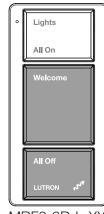
"XX" in the model number represents color/finish code.



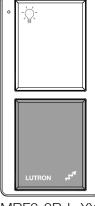
MRF2-3BRL-L-XX



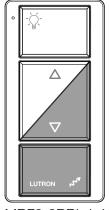
MRF2-3B-L-XX



MRF2-3B-L-XX-E01 Available Q2



MRF2-2B-L-XX Available Q2



MRF2-2BRL-L-XX Available Q2

### **LUTRON** SPECIFICATION SUBMITTAL

Page 1 Job Name: Model Numbers: Job Number:

369-144 2 03.16.10

# **Specifications**

### **Standards**

- FCC Approved. Complies with the limits for a Class B digital device, pursuant to Part 15 of the FCC Rules.
- · Industry Canada Certified.

# **Power**

- Operating Voltage 3 V===
- (1) CR2032 Battery (included)

# **Key Design Features**

- Configurable for use as a handheld control, car visor control, wall-mount control, or table top control, with the use of the optional pedestal
- Fits inside a Lutron® Claro® wallplate or standard designer wallplate opening
- · Can be wall mounted in a variety of configurations
  - · Alone without a wallplate
  - · Alone within a 1-gang wallplate
  - With another Pico wireless control in a 2-gang or multi-gang wallplate
  - With other designer style devices in a 2-gang or multi-gang wallplate
- · For easy mounting to a wall use PICO-FP-ADAPT.
- Optional pedestal is available for converting the Pico wireless control to a tabletop control.
- 5-year battery life.

# **System Communication and Capacity**

- Pico wireless controls communicate with Maestro Wireless dimmers and switches with radio frequency (RF) at 434 MHz FM
- Unique serial number prevents interference between systems
- Pico wireless controls can be assigned to control up to ten (10) Maestro Wireless dimmers, switches and lamp dimmers that are within a 100 ft (30 m) line of sight or 30 ft (9 m) through walls range

Ambient operating temperature:
32 °F to 140 °F (0 °C to 60 °C)

# Warranty

1-year limited warranty

# Color/Finish Codes

#### Pico wireless control Gloss Colors Code WG White/Grav\* White WH IV Ivorv Almond AL Light Almond LA ΒI Black Gray GR Brown BR

\* Note: On the MRF2-3BRL-L White/Gray *Pico* wireless controls, the preset button is silver, the top and raise button are white, and the bottom and lower buttons are gray. On the MRF2-2BRL-L White/Gray *Pico* wireless controls, the top and raise button are white, and the bottom and lower buttons are gray. On the MRF2-3B-L and MRF2-2B-L White/Gray *Pico* wireless controls, the top button is white and the preset and/or bottom buttons are gray. All other offerings have uniform button colors.

Pedestal		
Gloss Colors	Code	
White	WH	
Black	BL	

# **Environment**

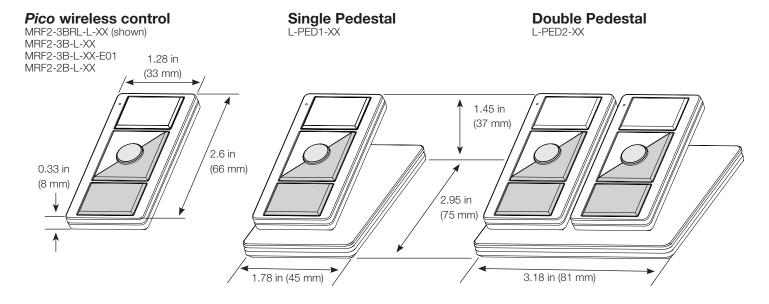
31/2 I	TRON	SPECIFICATION	SLIBMITTAL
2.5		SPECIFICATION	SUDWILLAL

D	2	a	Δ	2

Job Name:	Model Numbers:	
Job Number:		

369-144 3 03.16.10

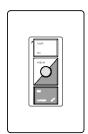
# **Dimensions**



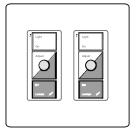
# **Wall Mounting Configurations:**



Pico wireless control without a wallplate

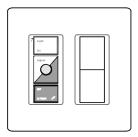


Pico wireless control with a 1-gang wallplate



Two *Pico* wireless controls with a 2-gang wallplate

Claro Wallplate Colors



Pico wireless control and existing device with a 2-gang wallplate

BR

### Claro® Wallplate Models

<u>Model</u>	<u>Configuration</u>	<u>Color</u>	Color Code
CW-1-XX	1-gang	White	WH
CW-2-XX	2-gang	lvory	IV
CW-3-XX	3-gang	Almond	AL
CW-4-XX	4-gang	Light Almond	LA
		Black	BL
		Gray	GR

## **LUTRON.** SPECIFICATION SUBMITTAL

Page 3

Job Name:	Model Numbers:
Job Number:	

Brown