

Table of Contents

Overview	
Ty-Rap® Cable Ties	
Cable Ties	
Identification Cable Ties .	C12-C13
Speciality Cable Ties	C14
Stripped-Coloured Cable	Ties
Cable Ties Dispenser	C17
Cable Ties for Special En	vironments
Ty-Rap® Stainless Steel Cable Ties	and Accessories
SS – Two-Piece Solid	C23
TYS – Multi-Lok™ Self-Lo	ockingC24
SSR – Reusable	C25
SSH – Heavy-Duty Clamp)
•	
	tem
LS – Heavy-Duty Ball-Lo	ck MechanismC31
DELTEC™ Cable Support System	
Ty-Rap® Hook and Loop Fasteners	C36
Material Selection Ordering Guide.	
Physical Properties of Ca	ble Tie MaterialsC37
Chemical Resistance Cha	rtC38-C40
Catamount® Cable Ties	
T&B Cable Ties®	C49-C53
Cable Ties	
Double Loop Cable Ties	C51
Low-Profile Cable Ties	C52
Ski-Badge Holder Cable 1	Fies
Ty-Rap® Cable Tie Mounting Bases	s
Ty-Rap® Cable Clamps and Clips	
	C66
	y-Duty Applications
, ,	
· ·	ommeting
Tv-Ran® Cable Tie Installation Tool	
TV-RADE L'AND THE INSTALLATION TOOL	g II/h=II/X





Trust Ty-Rap® to securely fasten your cables!

Installers Know and Trust Ty-Rap® High-Performance Fastening Products from Thomas & Betts

Wire bundling is an integral part of modern electrical and electronic installations. To finish your harnessing and bundling project as reliably and economically as possible, choose genuine Ty-Rap® cable ties. These fastening systems include a full range of cable ties, identification ties, clamps, bases, harnessing aids and installing tools. Using Ty-Rap® fastening systems for all wiring jobs, large and small, will speed and improve the reliability of harnessing and wire bundling while saving you money.

Point-to-point and Long Distance Wiring

- · Bundling & fastening cables between equipment
- · Panel & Machine Tool Builders
- Industrial & Commercial Applications, Refineries, Office Buildings

Installers prefer the ease of use and exceptional durability of genuine Ty-Rap® cable ties. Engineered for labor savings and high performance, Ty-Rap® cable ties are commonly used in a variety of applications. Standoffs, bulkhead mounting bases, adhesive mounting bases and a wide variety of clamping devices will meet or exceed any requirements. Weatherable and special material Ty-Rap® cable ties are exceptionally suited for years of service in extreme environments.

Harnessing

- Harness Board pre-wiring prior to installation
- Large OEMs-Automotive, Aerospace, Computers, Electronics, Copiers, appliances and other Durable Goods



T&B® fastening systems for large volume cable tying combine high-speed ergonomically designed automatic and semi-automatic tools, along with a wide selection of ties and harnessing aids to meet your application requirements.

Accessories include various harnessing aids, retainers, supports, posts, pins and guides that allow the wire to be quickly routed with or without the use of nails.

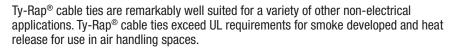






Other Applications

- HVAC
- Recreational
- · Telecom & Utility
- Packaging



Ty-Rap® cable ties meet international standards such as CSA and CE as well as UL, 🕦 , Belcor, ADC and military specifications in North America.

T&B[®] also offers a complete stainless steel Deltec[™] cable fastening system for demanding and weather-resistant applications. Choose genuine Ty-Rap[®] cable ties for the rugged "Grip of Steel[®]". Look for the oval head.



Tools

Ty-Rap® installing tools finish the installation of the cable tie. Ties are cinched to the proper tension and the excess tail is cut off precisely flush with the head, leaving no sharp corners or ragged edges. Ty-Rap® installing tools have narrow noses and slim profiles for work in tight spaces or between harness board nails. The operation is quick, reliable and cost effective.

Cable Fastening Accessories

Choose from one of the largest assortments of mounting bases, clips and clamps, spacers, lashing straps, harness board accessories, braided wire sleeve, and accessories for heavy-duty lashing. Use Thomas & Betts cable fastening accessories for the finishing touch on your next wiring project.



Choose Genuine Ty-Rap® High-Performance Cable Ties for Quality, Performance and Innovation.

The original oval, Low-Profile Head gives a professional, quality look to wire bundling projects. The classic-shaped head is designed to prevent snags on uneven surfaces and is easier to pull through bulkheads. There are no sharp edges, so these ties are also easier on the installer's hands.



The **Turned-up Tail** makes the tie easier to pick up off a flat surface and provides the ability to orient the cable tie for easy assembly without looking down — perfect for blind or repetitive applications.

No-Slip Tail provides extra grip during tensioning.



For a whole bundle of reasons, trust only Genuine **Ty-Rap**^{md} **High-Performance Attaches pour câbles** by Thomas & Betts in your next wiring installation.

"The Grip of Steel™" Non-Hydroscopic Stainless Steel Locking Device ensures maximum performance, strength and life.

The original oval,

high-performance cable ties

Invented in 1958

Versatile Nylon 6/6 Material provides high strength and a wide temperature range. Ty-Rap® High-Performance Cable Ties are also available in a wide range of other materials for a variety of extreme environments.

Smooth, Notchless Body reduces stress concentration points under tension, making the tie stronger and increasing life expectancy, especially in changing environments.

Ribbed and Stippled Body grips the bundle and prevents slippage.










Type Classifications Explained

The Ty-Rap® Advantage:

- Ty-Rap® cable ties identified in this catalogue as TYPE 21S are certified to meet the requirements of TYPE 21S.
 - TYPE 21S is a 2015 CEC requirement that stipulates that «cable ties is a type specifically approved for the purpose» can be used as a method of supporting for:
 - Cable (clauses 12-510, 12-706).
 - Flexible metal conduit (clause 12-1010).
 - · Liquidtight flexible conduit (clause 12-1308) and.
 - Electrical nonmetallic tubing (clause 12-1504).

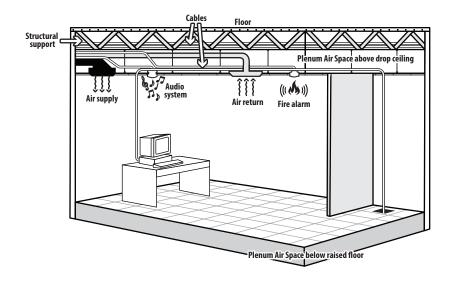


- Ty-Rap® product line includes a wide range of AH-2 plenum-rated cable ties.
 - AH-2 is a 2015 CEC rating for air-handling spaces (drop ceilings, raised floors, etc.)

Plenum Ratings:

If a cable tie is identified as suitable for use in air-handling spaces, the following plenum rating is declared, AH-1 or AH-2.

New Short-Form Coding (proposed)	Product Type	Standard Label Marking
AH-1	Metallic Cable Ties and Fixing Devices	"Suitable for use in Air-Handling Spaces (plenums)" in accordance with Section 300.22 (B), (C), and (D) of the National Electrical Code, and Rules 12-010 (3), (4), and (5), and 12-020 of the Canadian Electrical Code, Part I or an equivalent wording.
AH-2	Nonmetallic or Composite Cable Ties and Fixing Devices	"Suitable for use in Air-Handling Spaces (plenums)" in accordance with Section 300.22 (C), and (D) of the National Electrical Code, and Rules 12-010 (3), (4), and (5), and 12-020 of the Canadian Electrical Code, Part I or an equivalent wording.







Type Classifications Explained

The new Canadian CSA 62275 standard, cable ties for electrical installations replaces standard CSA C22.2 No.18.5 (Positioning Devices). The new standard was adopted on June 1, 2014.

It is based on the international standard IEC 62275 (Cable Management Systems-Cable Ties for Electrical Installations). It is harmonized with U.S standard UL 62275 and Mexican standard NMX-623-ANCE Products conforming to the new standard will be identified by new "TYPE" classifications and "Standard performance ratings".



The "Type" classification in the latest standard is based on the demonstrated ability of the product to retain its mechanical performance both before and after exposure to various application conditions.



21S

Nonmetallic, composite and all Cable tie fixing devices

Type 21S cable ties pass the same tests as Type 2 but must also have additional qualifications for suitability to support flexible conduit and cables for building construction in accoprdance to national installation codes.

TY25M, TY25M-2, TY25XM, TY28M, TY28M-2, TY28MX



21

Nonmetallic, composite and all Cable tie fixing devices

Type 21 cable ties pass the same tests as Type 2 but are made from a UL recongnized material. In addition, they pass pre-qualifications to long-term performance characteristics of nonmetallic molding materials.

•



1

Nonmetallic and composite Cable tie

Retains at least 50% of declared loop tensile strength after all test conditions. Equivalent to \mathbf{N} , the component recognition mark for UL.







Type Classifications Explained



11

Nonmetallic and composite Cable tie

Type 11 cable ties pass the same tests as Type 1 but are made from a UL recongnized material. In addition, they pass pre-qualifications to long-term performance characteristics of nonmetallic molding materials.





2

Metallic, nonmetallic, composite and all cable tie fixing devices

Retains at least 100% of declared loop tensile strength after all test conditions.



2S

Metallic, nonmetallic, composite and all cable tie fixing devices

Type 2S cable ties pass the same tests as Type 2 but must also have additional qualifications for suitability to support flexible conduit and cables for building construction in accordance to national installation codes. The key here is that metallic can only be 2S, but composite can be 2S or 21S.

•

The new CSA 62275 standard for cable ties and accessories defines the terms and performance in each performance rating category:

Performance Rating Categories:

- Mechanical (Minimum loop tensile strength is a reference mechanical characteristic of a cable tie with its locking mechanism engaged.)
- Thermal indicating minimum and maximum operating temperature for application and minimum temperature for installation
- Fire effects reflecting degree of resistance to flammability
- Environmental reflecting resistance of nonmetallic or composite materials to UV light and of metallic cable ties and accessories (or those containing metal) to corrosion





Cable Ties



TY524 Tie body width 0.140 in.



TY5272MActual size body width 0.270 in.







Std. Cat. No.	Bulk Cat. No.	Type DSG	Plenum Rating	Usage	ANSI UL94 Flame Rating	Body Width (in./mm)	Length (in./mm)	Max. Wire Bundle Dia. (in./mm)	Military Standard Part No.	Tensile Strength (lb./N)	Std. Pkg.	Bulk Pkg.
Ty-Rap® Stand	ard Nylon 6/6 Ca	ble Ties										
TY523M	TY23M						3.62/91.95	0.87/22.00	MS3367-4			
TY52315M	TYB2315M					0.00/0.00	7.00/177.80	1.25/32.00	_	10/00 00	100	
TY5232M	TY232M					0.09/2.29	8.00/203.20	2.00/51.00	_	18/80.00		
TY5234M	TY234M	0/04			V-2		14.00/355.60	4.00/102.00	_			
TY524M	TY24M	2/21					5.50/139.70	1.38/35.00	MS3367-5			1,000
TY5242M	TY242M						8.19/208.03	2.00/51.00	_	40/180.00 30/130.00 50/222.00		
TY526M	TY26M					0.14/3.56	11.10/281.94	3.00/76.00	_			
TY5244M	TY244M						14.50/368.30	4.00/102.00	_			
TY525M	TY25M		AH-2			0.19/4.83	7.31/185.67	1.89/48.00	MS3367-1			
TY5253M	TY253M			Indoor Only			11.60/294.64	3.00/78.00	MS3367-7			
TY528M	TY28M						14.20/360.68	4.00/102.00	MS3367-2			
TY5272M	TY272M						8.75/222.25	2.00/51.00	_			
TY527M	TY27M	2S/21S					13.40/340.36	4.00/102.00	MS3367-3	-		
TY5275M	TY275M					0.27/6.86	18.00/457.20	5.00/127.00	_	120/540.00		500
TY5277M	TY277M						24.30/617.22	7.00/177.00	_	_	50	
TY529M	TY29M						30.00/762.00	9.00/229.00	MS3367-6			
TY53510M**	_				N/A	0.32/8.13	35.00/889.00	10.00/254.00	_	175/778.40		
TY54513M**	_	N/A	N/A				45.00/330.20	13.00/330.20	_			-

Cable ties made from natural nylon 6/6 are excellent performers in most applications. Nylon 6/6 is recommended for use in temperatures ranging from -60°C to 85°C (-76°F to 185°F). CSA Certified file 002884. Natural 6/6 Nylon Cable Ties are suitable for use in air handling plenum spaces in accordance with rules 12-010 (3), (4) and (5), and 12-020 of the CEC.

** **
Halogen free, Silicone free

UL recognized models.







Cable Ties



The MX Series cable ties are recommended for outdoor use.



Actual size body width 0.270 in.





												10 (2012
Std. Cat. No.	Bulk Cat. No.	Type DSG	Plenum Rating	Usage	ANSI UL94 Flame Rating	Body Width (in./mm)	Length (in./mm)	Max. Wire Bundle Dia. (in./mm)	Military Standard Part No.	Tensile Strength (lb./N)	Std. Pkg.	Bulk Pkg.
Ty-Rap® Nylon 6	6/6 – Weather-Res	sistant										
TY523MX	TY23MX						3.62/91.95	0.87/22.00	MS3367-4			
TY52315MX	TYB2315MX			Indoor/ Outdoor	V-2	0.00/0.00	7.00/177.80	1.25/32.00	_	18/80.00		1,000
TY5232MX	TY232MX					0.09/2.29	8.00/203.20	2.00/51.00	-			
TY5234MX	TY234MX						14.00/355.60	4.00/102.00	_			
TY524MX	TY24MX	2/21				0.14/3.56	5.50/139.70	1.38/35.00	MS3367-5	40/180.00 30/130.00 50/220.00		
TY5242MX	TY242MX		AH-2				8.19/208.03	2.00/51.00	_		100	
TY526MX	TY26MX						11.10/281.94	3.00/76.00	_			
TY5244MX	TY244MX						14.50/368.30	4.00/102.00	_			
TY525MX	TY25MX						7.31/185.67	1.89/48.00	MS3367-1			
TY5253MX	TY253MX						11.60/294.64	3.00/78.00	MS3367-7			
TY528MX	TY28MX						14.20/360.68	4.00/102.00	MS3367-2			
TY5272MX	TY272MX			-			8.75/222.25	2.00/51.00	_			
TY527MX	TY27MX	2S/21S					13.40/340.36	4.00/102.00	MS3367-3	-		
TY5275MX	TY275MX				НВ	0.27/6.86	18.00/457.20	5.00/127.00	_	120/540.00		500
TY5277MX	TY277MX		N/A				24.30/617.22	7.00/177.00	_	120/040.00	50	
TY529MX	TY29MX*						30.00/762.00	9.00/229.00	MS3367-6			
TY53510MX**	_				N/A	0.32/8.13	35.00/889.00	10.00/254.00	_			
TY54513MX**	_	N/A					45.00/1143.00	13.00/330.20	_	175/778.40		_

^{*} For military compliance of weather-resistant black 120 lb. ties, replace suffix X with 0 (i.e. TY27M-0).

** 74

Halogen free. Silicone free

CSA Certified file 002884. Natural 6/6 Nylon Cable Ties are suitable for use in air handling plenum spaces in accordance with rules 12-010 (3), (4) and (5), and 12-020 of the CEC. Nylon 6/6 is recommended for use in temperatures ranging from -60°C to 85°C (-76°F to 185°F).







Cable Ties

Std. Pkg. Body Width Cat. No. (in./mm)		Length (in./mm) Max. Wire Bundle Dia. (in./mm)		Tensile Strength (lb./N)	Std. Pkg.					
Ty-Rap® Nylon 6/6 Cable Tie – Colour Assortment										
TY525M-CLRS	0.19/4.83	7.31/185.67	1.75/44.45	50/222.00	100					

Cable ties are same size as TY525M shown above. 10 ties in each colour (black, brown, red, orange, yellow, green, blue, purple, grey & white) are packaged. 100 total cable ties per package.

The colours you need in convenient packs!

Ty-Rap[®] Nylon 6/6 Cable Ties – Colour Assortment

 Construction – nylon 6/6, 316 stainless steel locking device







Std. Cat. No.	Bulk Cat. No.	Description	Type DSG	Plenum Rating	Usage	ANSI UL94 Flame Rating	Body Width (in./mm)	Length (in./mm)	Max. Wire Bundle Dia. (in./mm)	Tensile Strength (lb./N)	Std. Pkg.
_	TY525M-CLRS	Multi-Coloured Natural Nylon (10 each of standard ten colours)								50/222.00	100
_	TY25M-0	Black, Natural Nylon					0.19/4.83	7.31/185.67	1.89/48.00		
_	TY25M-1	Brown, Natural Nylon									1000
_	TY25M-2	Red, Natural Nylon			Indoor Only	V2					
_	TY25M-3	Orange, Natural Nylon									
_	TY25M-4	Yellow, Natural Nylon	2S/21S	AH2							
_	TY25M-5	Green, Natural Nylon									
_	TY25M-6	Blue, Natural Nylon									
_	TY25M-7	Purple, Natural Nylon									
_	TY25M-8	Grey, Natural Nylon									
-	TY25M-9	White, Natural Nylon									

For use in temperatures ranging from -60°C to 85°C (-76°F to 185°F)

- UL Listed Natural Nylon 6/6 Cable Ties are suitable for use in air handling spaces (plenums) in accordance with rules 12-010 (3), (4) and (5), and 12-020 of the CEC part I
- CSA Certified file 002884

How to Order Coloured
Ty-Rap® Cable Ties
and Accessories

- 100 standard ties in black, brown, red, orange, yellow, green, blue, purple, grey and white (10 each)
- Recommended tooling ERG-50, WT1-TB

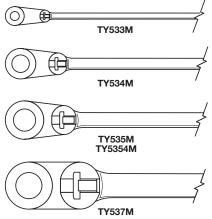
Natural nylon is standard. For coloured Ty-Rap® ties, add the following suffix numbers to catalogue numbers. **Example:** TY25M-2 would be red TY25M. (Consult Regional Sales Office for ordering information.)

Colo	our	Suffix No.	Colour	Suffix No.	Colour	Suffix No.	Colour	Suffix No.
	Black	Х	Red	2	Green	5	Grey	8
	(outdoor)		Orange	3	Blue	6	White	9
	Brown	1	Yellow	4	Purple	7		





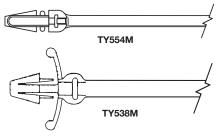




Great for use with screws, nuts and bolts for secure fastening to surfaces.

Std. Cat. No.	Bulk Cat. No.	Body Width (in./mm)	Length (in./mm)	Max. Wire Bundle Dia. (in./mm)	Mounting Hole	Tensile Strength (lb./N)	Std. Pkg.	Bulk Pkg.				
Ty-Rap® Mounting Head Cable Ties												
TY533M	TY33M	0.09/2.29	4.00/101.60	0.63/16.00	#4	18/80.07	100	1,000				
TY534M	TY34M	0.14/3.56	6.00/152.40	1.13/28.70	#8	40/177.90						
TY535M	TY35M	0.40/4.57	7.80/198.12	1.75/44.45	#10	50/222.40						
TY5354M	TY354M	0.18/4.57	14.60/370.84	4.00/101.60	#10							
TY1435M	_		7.00/400.40		0.248		-					
TY635M	-	0.19/4.83	7.80/198.12	1.77/44.96	0.138							
TYF535M	TYF35M		7.24/183.90		0.138		100					
TY537M	TY37M	0.30/7.62	13.90/353.06	3.50/88.90	1/4	120/533.80	50	500				

Cable ties made from natural nylon 6/6 are excellent performers in most applications. Nylon 6/6 is recommended for use in temperatures ranging from -40°C to 85°C (-40°F to 185°F).



For use in 3/16 in. and 1/4 in. pre-drilled holes. Thickness panel 0.094 max. (TY554M) Range 0.04 - 0.156 (TY538M)

Std. Cat. No.	Bulk Cat. No.	Body Width (in./mm)	Length (in./mm)	Max. Wire Bundle Dia. (in./mm)	Mounting Hole	Tensile Strength (lb./N)	Std. Pkg.	Bulk Pkg.			
Ty-Rap® Push Mount Cable Ties											
TY554M	TY54M	0.14/3.56	5.96/151.38	1.13/28.70	3/16	40/177.90	100	1 000			
TY538M	TY38M*	0.18/4.57	7.80/198.12	1.75/44.45	1/4	50/222.40	100	1,000			

Cable ties made from natural nylon 6/6 are excellent performers in most applications. Nylon 6/6 is recommended for use in temperatures ranging from -40°C to 85°C (-40°F to 185°F).

^{*} Nylon 6/6 UV weather-resistant version available (TY38MX).

TY533MX
TY534MX
TY535MX TY5354MX
TY537MX

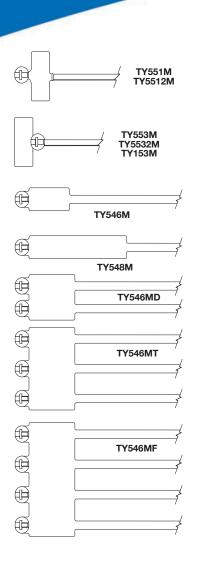
The MX series cable ties are recommended for outdoor use.

Std. Cat. No.	Bulk Cat. No.	Body Width (in./mm)	Length (in./mm)	Max. Wire Bundle Dia. (in./mm)	Mounting Hole	Tensile Strength (lb.N)	Std. Pkg.	Bulk Pkg.				
Ty-Rap® Nylon 6/6 Weather-Resistant												
TY533MX	TY33MX	0.09/2.29	4.00/101.60	0.63/16.00	#4	18/80.07		1,000				
TY534MX	TY34MX	0.14/3.56	6.00/152.40	1.13/28.70	#8	40/177.90						
TY535MX	TY35MX	0.10/4.57	7.80/198.12	1.75/44.45	#10	F0/000 40	100					
TY5354MX	TY354MX	0.18/4.57	14.60/370.84	4.00/101.60	#10	50/222.40						
TY537MX	TY37MX	0.30/7.62	13.90/353.06	3.50/88.90	1/4	120/533.80	50	500				

Colour - Black

For use in temperatures ranging from -40°C to 85°C (-40°F to 185°F).





Identification Cable Ties

Self-locking Ty-Rap® identification ties are available in both single and multiple configurations. Because the ties serve the dual purpose of tying and identifying, you will achieve extra economies. They can be applied with the standard Ty-Rap® tying tools used for regular ties.

Nylon 6/6 UV weather-resistant version available (add suffix "-x").

T	F	7	V	8
•	ï	Ā	•	۱

Std. Cat. No.	Bulk Cat. No.	Body Width (in./mm)	Length (in./mm)	Max. Wire Bundle Dia. (in./mm)	Military Standard Part No.	Marking Pad Size (in.) W x H	Tensile Strength (lb./N)	Std. Pkg.	Bulk Pkg.
Ty-Rap® Ide	entification (Cable Ties							
TY551M	TY51M		3.60/91.44	0.63/16.00	MS3368-5	1 x 0.313		100	500
TY5512M	TY512M	0.09/2.29	8.30/210.82	2.00/50.80	_	1 x 0.313	18/80.07	100	1,000
TY553M	TY53M	0.09/2.29	4.00/101.60	0.63/16.00	-	0.813 x 0.359		50	500
TY5532M	TY532M		8.40/213.36	2.00/50.80	-	0.813 x 0.359		100	1,000
_	TY153M	0.10/2.54	4.35/110.49	0.63/16.00	_	0.781 x 1		_	500
TY546M	TY46M	0.18/4.57	7.10/180.34	1.75/44.45	MS3368-1	0.5 x 0.875		100	1 000
TY548M	TY48M		14.20/360.68	4.00/101.60	MS3368-2	0.5 x 2.125		100	1,000
TY546MD	TY46MD	0.19/4.83			MS3368-3	1.172 x 1	50/222.40	50	
TY546MT	TY46MT	0.19/4.03	7.25/184.15	1.75/44.45	MS3368-4	1.210 x 1		100	500
TY546MF	TY46MF				_	2.48 x 1		-	

Colour — Natural nylon colour

For use in temperatures ranging from -40°C to 85°C (-40°F to $185^{\circ}\text{F}).$





Identification Cable Ties



Snaps onto the head of a conventional cable tie to convert it to an identification tie.

- When snapped onto the tie head, the tag is conveniently held in place until it is permanently fastened
- Offers maximized inventory control because the I.D. tag will accommodate different tie lengths and materials

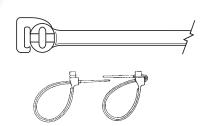
Std. Cat. No.	Bulk Cat. No.	Description	Marking Pad Size (in.) W x H	Std. Pkg.	Bulk Pkg.
Snap-On Id	entification				
TC523	_	Snaps onto the heads of all miniature 18 lb. series cable ties	1 x 0.35		
TC524	TC24	Snaps onto the heads of all intermediate 30 and 40 lb. series cable ties	1 x 0.50	100	1,000
TC525	_	Snaps onto the heads of all standard 50 lb. series cable ties	1 x 0.50		

Note: Made of natural nylon 6/6.

- Allows marking and bundling to be done in one operation
- The identification tags are sold separately and can be conveniently snapped on the cable ties at the assembly location just before being installed on the bundle









This Ty-Rap® brand cable tie lets you secure wire bundles up to 1-3/4 inches in diameter to all masonry surfaces. It is equipped with a masonry plug which is driven into the drilled hole. Once installed, the tail is looped through the head to provide a neat, safe, low-profile installation. It is made of black, weather-resistant nylon.

Speciality Cable Ties

Cat. No.	Body Width (in./mm)	Length (in./mm)	Bundle Dia. (in./mm)	Tensile Strength (lb./N)	Std. Pkg.	
Reusable Ty-Rap® Cable 1	ies					
TYR505	0.18/4.57	7.50/190.50	1.75/44.45	50/222.40	100	
TYR508	0.16/4.57	14.30/363.22	4.00/101.60	50/222.40	100	

Cable ties made from natural nylon 6/6 are excellent performers in most applications. Nylon 6/6 is recommended for use in temperatures ranging from -40°C to 85°C (-40°F to 185°F).

Cat. No.	Body Width (in./mm) Max. Wire Bundle Dia. (in./mm) for Masonry Surfaces		Masonry Hole Size	Pullout Force	Std. Pkg.			
Plug-Ty [™] Cable Tie for Masonry Surfaces								
TY544MX	0.18/4.57	1.75/44.45	1/4	25	50			



The Drive-Ty[™] cable tie gives you a fast, safe means of securing cables to wood surfaces.

Cat. No.	Body Width (in./mm)	Max. Wire Bundle Dia. (in./mm)	Pullout Force	Std. Pkg.
Drive-Ty [™] Cable Tie				
TY545MX	0.18/4.57	1.75/44.45	25	50



- One-piece design, fast and convenient to use
- Lowers your installed cost
- Clamping range of 1/16 to 2-3/8 inches reduces your inventory one clamp replaces many
- Visually attractive head resembles rivet
- · Locking grooves maintain tight grip

Std. Cat. No.	Bulk Cat. No.	Body Width (in./mm)	Length (in./mm)	Max. Wire Bundle Dia. (in./mm)	Hole Size	Tensile Strength (lb./N)	Std. Pkg.	Bulk Pkg.
Universal But	ton Head Cab	le Ties						
TY541M	TY41M		9.60/243.84	2.37/60.20		65	50	
650-41600	-	0.23/5.84	10.25/260.35	2.50/63.50	0.32-0.68		500	1,000
696-41848	_		12.50/317.50	3.00/76.20				

Note: Loop tie through hole in frame, around electrical, hydraulic, or air hoses to be clamped, and through head. Tighten and cut off with Ty-Rap® tool. Visually looks like a rivet.

Colour — Black

For use in temperatures ranging from -40°C to 85°C (-40°F to 185°F).







Stripped-Coloured Cable Ties

Designed primarily for P.I.C. and station cable binder marking, these self-locking ties install without tools in less than 10 seconds. Compared to an installation time of 30–60 seconds using the twisted wire method, the time saving is substantial. High-contrast colour stripes extend to end of tail for instant, permanent identification of binder.

For use in temperatures ranging from -40°C to 85°C (-40°F to 185°F).



Std. Cat. No.	Bulk Cat. No.	Tie Colour	Colour Stripe	Body Width (in./mm)	Length (in./mm)	Tensile Strength (lb./N)	Std. Pkg.	Bulk Pkg.	
Striped-Coloured Ty-	Striped-Coloured Ty-Rap® Cable Ties for Identification Telephone Cable Binder								
696-40527-0C	696-40527-0C	Black	-						
696-40527-1-0C	696-40527-1-0		Black						
696-40527-1-2C	696-40527-1-2		Red						
696-40527-1-4C	696-40527-1-4	Brown	Yellow						
696-40527-1-7C	696-40527-1-7		Violet						
696-40527-1-9C	696-40527-1-9		White						
696-40527-2C	696-40527-2	Red	-						
696-40527-3-0C	696-40527-3-0		Black						
696-40527-3-2C	696-40527-3-2		Red						
696-40527-3-4C	696-40527-3-4	Orange	Yellow						
696-40527-3-7C	696-40527-3-7		Violet						
696-40527-3-9C	696-40527-3-9		White			18/80.07			
696-40527-4C	696-40527-4	Yellow	-				Order per bag 1 bag = 50 cable ties		
696-40527-5-0C	696-40527-5-0		Black	0.09/2.29	3.62/91.95			1,000	
696-40527-5-2C	696-40527-5-2		Red				Sold in Multiple of 20		
696-40527-5-4C	696-40527-5-4	Green	Yellow						
696-40527-5-7C	696-40527-5-7		Violet						
696-40527-5-9C	696-40527-5-9		White						
696-40527-6-0C	696-40527-6-0		Black						
696-40527-6-2C	696-40527-6-2		Red						
696-40527-6-4C	696-40527-6-4	Blue	Yellow						
696-40527-6-7C	696-40527-6-7		Violet						
696-40527-6-9C	696-40527-6-9		White						
696-40527-8-0C	696-40527-8-0		Black						
696-40527-8-2C	696-40527-8-2	Slate	Red						
696-40527-8-4C	696-40527-8-4	Slate	Yellow						
696-40527-8-9C	696-40527-8-9		White						

Cat. No.	Description	Std. Pkg.
Striped-Coloured	Ty-Rap® Cable Tie Kits	
650-40587	Pouch only	
650-40587-1	Pouch with Ty-Rap® cable tie assortment 1 bag each of 50 each (1,250 total)	
650-40587C	Cloth pouch only	1
650-40587CF	Cloth pouch with 1 bag of 50 each Ty-Rap® cable ties (1,250 total)	'
650-40587M	Mini pouch only	
650-40587MF	Mini pouch filled with assortment of Ty-Rap® cable ties (50 each)	







Stripped-Coloured Cable Ties

Bi-Coloured Ty-Rap®

There is also available a plastic (Part# 650-40587) and canvas (Part# 650-40587-C) pouch designed with 25 pockets to store the bi-coloured ties. Also available is a plastic mini-pouch (Part# 650-40587-M) designed to fit into shirt pocket or over belt. Holds a maximum of 5 plastic bags of 50 each of the bi-coloured ties.

Plastic and canvas pouches also available filled with bi-coloured ties.

Cat. No. 650-40587-1 (filled plastic pouch) Cat. No. 650-40587-CF (filled canvas pouch)



Cat. No. 650-40587-M (Empty)

PLASTIC & CANVAS POUCH LOADING DIAGRAM

Blue Tie	Orange Tie	Green Tie	Brown Tie	Slate Tie
White Stripe				
#696-40527-6-9-C	#696-40527-3-9-C	#696-40527-5-9-C	#696-40527-1-9-C	#696-40527-8-9-C
Blue Tie	Orange Tie	Green Tie	Brown Tie	Slate Tie
Red Stripe				
#696-40527-6-2-C	#696-40527-3-2-C	#696-40527-5-2-C	#696-40527-1-2-C	#696-40527-8-2-C
Blue Tie	Orange Tie	Green Tie	Brown Tie	Slate Tie
Black Stripe				
#696-40527-6-0-C	#696-40527-3-0-C	#696-40527-5-0-C	#696-40527-1-0-C	#696-40527-8-0-C
Blue Tie	Orange Tie	Green Tie	Brown Tie	Slate Tie
Yellow Stripe				
#696-40527-6-4-C	#696-40527-3-4-C	#696-40527-5-4-C	#696-40527-1-4-C	#696-40527-8-4-C
Blue Tie	Orange Tie	Green Tie	Brown Tie	Red Tie
Violet Stripe				
#696-40527-6-7-C	#696-40527-3-7-C	#696-40527-5-7-C	#696-40527-1-7-C	#696-40527-2-C



Cat. No. 650-40587-C (Canvas Empty)

Ty-Rap® Ty-Pouch



Cat. No. 650-40587-1 (Plastic Filled) Cat. No. 650-40587 (Plastic Empty)





Cable Ties Dispenser

Cable Ties at your fingertips!

- Durable, lightweight polyester exterior and tough vinyl interior construction
- Rugged diamond-shaped cutout for easy access to cable ties (up to 8 in., 11 in. -14 in. lengths) and rectangular-shaped (for 4 in. length)
- Handy belt clip and chrome steel loop for easy attachment
- Resealable hook-and-loop flap for easy refill
- Includes 100 genuine Ty-Rap® cable ties

Cat. No.	Description	Pkg.
Ty-Rap® Tote™ 4	in., 8 in. and 11 in14 in. Combination Length Cable Tie Dispensers	3
TY-TOTE-25	Ty-Rap Tote™ 8 in. Cable Tie Dispenser (includes 1 pkg. TY525M)	
TY-T0TE-23	Ty-Rap Tote™ 4 in. Cable Tie Dispenser (includes 1 pkg. TY523M)	1
TY-TOTE-28	Ty-Rap Tote™ 11 in14 in. Cable Tie Dispenser (includes 1 pkg. TY528M)	









Cable Ties for Special Environments

Material Selection Ordering Guide

Thomas & Betts offers Ty-Rap® cable ties and accessories in a wide variety of materials. each suited for specific environments. The purpose of this document is to assist you in choosing the best material for your particular application. The effects of weathering, flame, chemicals, extreme temperatures, and radiation on the different materials are clearly presented in the following tables to simplify this process. Once you have determined the most suitable material, you can choose from the wide variety of Ty-Rap® cable ties. identification ties, mounting bases, lashing ties, etc., offered by Thomas & Betts.

How to use Table 1:

Table 1 simplifies the material selection process by giving the relative performance ratings of the materials offered by Thomas & Betts. For example, if your application is in an extremely cold environment, four materials will answer your need: Fluoropolymer, nylon 12, Halar[®] (*), and stainless steel. Then, cost may be your next most important criteria, so out of those four options, nylon 12 would be the most cost effective. However, if tensile strength is important, then stainless steel would be the better choice.

Refer to tables 2 (page C35) and 3 (pages C36-C38) for more detailed information regarding physical properties of the materials and chemical resistance of the materials respectively.

It is extremely difficult to provide data on all the possible combinations or conditions that can occur. This information is based on data provided by the manufacturers of the specific materials listed and is provided only as a general guide. No specific recommendation is intended. As each application may differ, cable tie samples should be tested in the intended application by the user to determine suitability.

TABLE 1

Available Mat	terials		5 = N	lost Suit	able	1 = Least S	Suitable			
	Natural Nylon 6/6	Weather Resistant Nylon 6/6	Heat Stabilized Natural Nylon 6/6	Flame Retardant Nylon 6/6	Weather Resistant Nylon 12	Resistant Polypropylene	Fluoro- polymer	Weat	her Stainless Steel	Weatherable Acetal
Ultraviolet Resistance	1	4	1	1	4	4	5	5	5	4
Radiation Resistance	1	1	1	1	1	1	4	4	5	1
Low Temperature	3	3	3	2	4	3	4	4	5	4
High Temperature	3	3	4	3	2	2	4	4	5	2
Flammability	3	3	3	4	1	1	4	4	5	1
Tensile Strength	3	3	3	3	2	1	3	3	5	2
Relative Cost	Low	Low	Low	Med	Med	Low	High	High	High	High
Chemical Resistance					See Table 3					



^{*} Halar® is the trademark of Solvay Solexis, Inc.



Cable Ties for Special Environments

Perfect for outdoor applications!





Colour — Black For use in temperatures ranging from -60°C to 105°C (-76°F to 221°F)

- Ideal for Industrial OEM and MRO (includes, but not limited to industrial, lawn/garden/farming equipment, recreation vehicles, heavy equipment)
- Can be placed in environments requiring heat stabilization and UV resistance
- · Provides a smooth, low-profile look and offers unlimited tensioning range for a perfect fit
- Features an oval head on every original Ty-Rap® Cable Tie
- Quicker to install and less expensive than metallic fasteners, lacing cord or tape
- Made of UV resistant, heat-stabilized nylon





Bulk Cat. No.	Type DSG	Usage	Length (in./mm)	Tensile Strength (lb./N)	Bulk Pkg.				
Ty-Rap® Heat Stabilized/Ultraviolet Resistant Cable Ties									
TY23MX-A	0/04		3.62/91.95	18/80.00					
TY24MX-A	2/21	Indoor/	5.50/139.70	30/133.00	1,000				
TY25MX-A	00/010	Outdoor	7.31/185.67	50/222.00					
TY27MX-A	2S/21S		13.40/340.36	120/540.00	500				

Beat the heat!

- Ideal for Industrial OEM and MRO (includes, but not limited to metal processing, paper mills, lighting and commercial construction markets with high temperature environments up to 150°C (302°F)
- Provides a smooth, low-profile look and offers unlimited tensioning range for a perfect fit
- Features an oval head on every original Ty-Rap® Cable Tie
- Quicker to install and less expensive than metallic fasteners. lacing cord or tape
- Made of extra high-temperature resistant nylon







Bulk Cat. No.	Type DSG	Usage	Length (in./mm)	Tensile Strength (lb./N)	Bulk Pkg.			
Ty-Rap® Extra High-Temperature Cable Ties								
TYHT23M			3.62/91.9	18/80				
TYHT24M		Indoor Only	5.5/139.7	40/178	1,000			
TYHT25M	1/11		7.31/186	50/222				
TYHT27M			13.4/340	120/534	500			
TYHT28M*			14.2/361	50/222	1,000			

Colour — Olive For use in temperatures ranging from -40° to 150°C (-40° to 302°F)









Typical Applications

- Food and beverage processing
- Pharmaceutical production
- · Chemical and compounds manufacturing
- Tobacco processing
- Tire and airbag manufacturing
- Any other industry sensitive to contamination and using detection equipment

Cable Ties for Special Environments

Detectable using metal detection and X-ray detection systems and visions systems. Polypropylene parts are also bouyant in liquid application.

Material — Polyamide (Nylon 6/6) or Polypropylene

Colour — Blue

For use in temperatures ranging from -40°C to 85°C (-40°F to 185°F).

Cat. No.	Length (in./mm)	Body Width (in./mm)	Max. Wire Bundle Dia. (in./mm)	Tensile Strength (lb./N)	Base Material	Std. Pkg.
Ty-Rap® Detectable	e Cable Ties					
TY523M-NDT	3.62/91.95	0.09/2.29	0.63/16.00	18/80		100
TY525M-NDT	7.31/186.00	0.19/4.70	1.75/44.40	50/220	Nvlon	100
TY527M-NDT	13.40/340.00	0.27/6.86	3.50/89.00	120/540	INVIOL	50
TY528M-NDT	14.20/36.00	0.19/4.70	4.00/102.00	50/220		
TY523M-PDT	3.62/91.90	0.09/2.29	0.63/16.00	18/80		100
TY525M-PDT	7.31/186.00	0.19/4.70	1.75/44.40	30/135	Polypropylene	
TY527M-PDT	13.40/340.00	0.27/6.86	3.50/89.00	60/267	rotypropytette	50
TY528M-PDT	14.20/36.00	0.19/4.70	4.00/102.00	30/135		100













Make safety a priority!

This material meets UL 94V-0 flammability rating. **Colour** — White

For use in temperatures ranging from -20°C to 65°C (-4°F to 149°F).

Cat. No.	Type DSG	Usage	Length (in./mm)	Body Width (in./mm)	Max. Wire Bundle Dia. (in./mm)	Marking Pad Size (in./mm) W x H	Tensile Strength (lb./N)	Std. Pkg.	
Ty-Rap® Cable Ties – Flame Retardant Nylon 6/6									
TY23MFR			3.62/91.95	0.09/2.29	0.63/16.00		18/80.07		
TY232MFR	2/21		8.00/203.20	0.09/2.29	2.00/50.80		10/00.07		
TY24MFR			5.50/139.70	0.14/3.56	1.13/28.70	N/A	40/177.90	1,000	
TY25MFR	2S/21S	Indoor/ Outdoor	7.31/185.67	0.18/4.57	1.75/44.45		F0/000 40		
TY28MFR	2/21	Outdoor	14.20/360.68	0.18/4.57	4.00/101.60		50/222.40		
TY272MFR	00/010		8.00/203.20	0.27/6.86	2.00/50.80		100/500 00		
TY27MFR	2S/21S		13.20/335.28	0.27/6.86	3.50/88.90		120/533.80	E00	
TY53MFR	NI/A	NI/A	4.00/101.60	0.09/2.29	0.63/16.00	0.81 x 0.36/20.57 x 9.1	10/00 07	500	
TY153MFR	N/A	N/A	4.35/110.49	0.10/2.54	0.63/16.00	0.78 x 1/19.81 x 14.00	18/80.07		







This material provides very good resistance to ultraviolet light and chemical exposure. Nylon 12 is a lower, moisture-absorbing material than nylon 6/6 and the effect of water on properties is much less.

Colour — Black For use in temperatures ranging from

-40°C to 85°C (-40°F to 185°F).

Std. Cat. No.	Bulk Cat. No.	Length (in./mm)	Body Width (in./mm)	Max. Wire Bundle Dia. (in./mm)	Tensile Strength (lb./N)	Std. Pkg.	Bulk Pkg.			
Ty-Rap® Nylon 12 Cable Ties – Ultraviolet and weather-resistant!										
TYC525MX	TYC25MX	7.31/185.67	0.18/4.57	1.75/44.45	35/155.70	100	1.000			
_	TYC28MX	14.20/360.68	0.10/4.37	4.00/101.60	33/133.70		1,000			
_	TYC272MX	8.00/203.20	0.07/6.06	2.00/50.80		_				
TYC527MX	TYC27MX	13.20/335.28	0.27/6.86	3.50/88.90	85/378.10	50	500			
_	TYC29MX	30.00/762.00	0.30/7.62	9.00/228.60		-				







Cable Ties for Special Environments









Engineered to withstand high temperatures!

Material meets ASTM D4066 PA121. **Colour** — Green Tint For use in temperatures ranging from -60°C to 105°C (-76°F to 221°F).

Cat. No.	Type DSG	Plenum Rating	Usage	Length (in./mm)	Body Width (in./mm)	Max. Wire Bundle Dia. (in./mm)	Tensile Strength (lb./N)	Std. Pkg.
Ty-Rap® Hea	t Stabilize	d Ties						
TYH23M				3.62/91.95	0.00/0.00	0.63/16.00	10/00 07	1,000
TYH232M				8.00/203.20	0.09/2.29	2.00/50.80	18/80.07	
TYH24M	2/21			5.50/139.70	0.14/3.56	1.13/28.70	40/177.90 30/135	
TYH242M				8.19/208.03		2.00/50.80		
TYH26M				11.10/281.94		3.00/76.20		
TYH25M		AH-2	Indoor Only	7.31/185.67		1.75/44.45		
TYH253M			Offiny	11.40/289.56	0.18/4.57	3.00/76.20	50/222.40	
TYH28M	00/040			14.20/360.68		4.00/101.60		
TYH27M	2S/21S			13.20/335.28	0.07/0.00	3.50/88.90		
TYH272M				8.75/222.25	0.27/6.86	2.00/50.80	120/533.80	500
TYH29M				30.00/762.00	0.30/7.62	9.00/228.60		



Many factors combine to determine the useful life of a cable tie, but none is as important as chemical exposure. Polypropylene cable ties are ideally suited for chemical environments.

Colour — Black

For use in temperatures ranging from -40°C to 85°C (-40°F to 185°F).





Cat. No.	Body Width (in./mm)	Length (in./mm)	Max. Wire Bundle Dia. (in./mm)	Tensile Strength (lb./N)	Std. Pkg.					
Ty-Rap® Weather-Resistant Polypropylene Ties										
TYP23MX	0.09/2.29	3.62/91.95	0.63/16.00	18/80.07	1,000					
TYP25MX	0.18/4.57	7.01/178.05	1.75/44.45	30/133.40						
TYP28MX	0.16/4.57	13.92/353.57	4.00/101.60	30/133.40						
TYP27MX	0.27/6.86	13.17/334.52	3.5088.90	60/266.90	500					



Colour — Maroon For use in temperatures ranging from -45°C to 140°C (-49°F to 284°F).









Ty-Rap® cable ties, made of Halar®, are designed for use in air-handling spaces. Due to its UL 94V-0 flammability rating and low-smoke density characteristics, Halar® material is most suitable in applications where flame resistance and smoke generation is a concern.

Std. Cat. No.	Bulk Cat. No.	Type DSG	Usage	Body Width (in./mm)	Length (in./mm)	Max. Wire Bundle Dia. (in./mm)	Tensile Strength (lb./N)	Std. Pkg.	Bulk Pkg.	
Halar®* Cabl	Halar®* Cable Ties									
TYV523M	TYV23M	0/01	Indoor Only	0.09/2.29	3.62/91.95	0.63/16.00	18/80.07	100	1 000	
TYV525M	TYV25M	2/21		0.18/4.57	7.31/185.67	1.75/44.45	50/222.40	100	1,000	

^{*} Solvay Solexis, Inc. registered trademark.

CSA Certified Natural 6/6 Nylon Cable Ties are suitable for use in air handling plenum spaces in accordance with rules 12-010 (3), (4) and (5), and 12-020 of the CEC.



Fluoropolymer cable ties offer high-radiation resistance and temperature stability from -60°C to 170°C (-76°F to 338°F). Also, fluoropolymer provides excellent resistance to ultraviolet light and meets UL flammability rating 94V-0.

Colour — Aqua









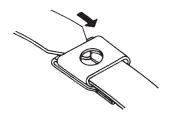
Std. Cat. No.	Bulk Cat. No.	Type DSG	Usage	Body Width (in./mm)	Lentgh (in./mm)	Max. Wire Bundle Dia. (in./mm)	Tensile Strength (lb./N)	Std. Pkg.	Bulk Pkg.		
Ty-Rap® Nylon 12 Cable Ties – Ultraviolet and weather-resistant!											
TYZ523M	TYZ23M			0.09/2.29	3.62/91.95	0.625	18/80.07		1,000		
TYZ525M	TYZ25M	2/21	Indoor	0.18/4.57	7.31/185.67	1.750	50/222.40	100			
TYZ528M	TYZ28M	2/21	Only	0.18/4.57	14.19/360.43	4.000	50/222.40		500		
TYZ527M	TYZ27M			0.27/6.86	13.38/339.85	3.500	120/533.80	50	100		

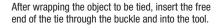
CSA Certified Natural 6/6 Nylon Cable Ties are suitable for use in air handling plenum spaces in accordance with rules 12-010 (3), (4) and (5), and 12-020 of the CEC.

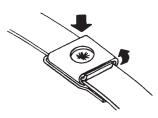












Squeeze the handle of the tool to create the dual lock and cut off the tail.

The cable tie forms a low-profile dual lock.



- The tail is formed into a fold lock behind the buckle
- The tool forces a dimple in the band into a hole in the buckle

Dual Lock

Thomas & Betts has a complete package of stainless steel cable ties and accessories that are easy to apply and superior in quality. These products have been designed for tying, lashing and identification applications in demanding environments such as boiler rooms, chemical plants, refineries, pulp/paper mills, shipyards and offshore oil platforms. They are made of a variety of high-quality stainless steel materials which offer excellent corrosion resistance, high temperature and durability characteristics. There is also a variety of high-quality installation and identification tools to complete your cable tie accessory needs.

For cable bundling, I.D. tags and other general bundling applications – especially in hazardous environments – Thomas & Betts Stainless Steel Cable Ties provide a strong, safe, permanent installation with a unique, dual lock.

The Type 304 stainless steel ties are completely fireproof – no toxic fumes, no sagging cables. They are extremely resistant to corrosion and UV light, with the ability to withstand the harshest temperature extremes. Yet they are surprisingly economical.

The low-profile ties are fast and easy to apply. A quick squeeze of the installation tool forms two strong locks—a dimple lock and a fold lock.

Their two-piece configuration adds to its versatility. Available in standard lengths to wrap bundle diameters from 1 to 10 inches, Thomas & Betts Stainless Steel Cable Ties can be supplied in other lengths on special order.

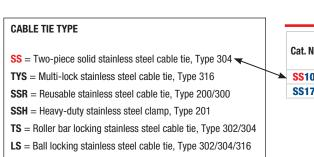
Low-profile Thomas & Betts Stainless Steel Ties are fireproof and resist corrosion, UV light and extreme weather conditions for safe, permanent cable bundling.

Installation Hand Tool

The installation hand tool is a lightweight, pocket size hand tool which quickly and easily applies the stainless steel cable ties.

To use, simply separate the pull-up handle from the body, push the release lever down and insert the clamp tail as far as possible. Squeeze the pull-up handle until the band is tight. Finally, move the pull-up handle to the locking/cut-off position by moving it away from the body as far as it will go. Then squeeze to form the dual lock and cut off the excess tail.

Catalogue Number System



	Bundle Diameter	Tensile Strength	Width	Length	Weight	
Cat. No.	For Bundle Dia. of (in./mm)	Tensile Strength (lb./N)	Width (in./mm)	Length (in./mm)	Weight (lb./kg)	
SS10-250	2/51	200/890	0.25/6.35	10.0/254	1.1/4.89	
SS17-250	4/101	200/890	0.25/6.35	16.5/419	1.8/8.00	



SS - Two-Piece Solid

Strong, slip-free ties with a unique dual lock

- Low-profile, single wrap ties
- · Dual locking mechanism
- No slipping





Cat. No.	For Bundle Dia. of (in./mm)	Tensile Strength (lb./N)	Width (in./mm)	Length (in./mm)	Weight (lb./kg)	Std. Pkg.
Mini Stainless Steel Cable	Ties					
SS7-180	1/25		100/444.8 0.18/4.5	6.5/165	0.70/0.32	
SS10-180	2/51	100/444.8		10.0/254	0.90/0.41	100
SS16-180	4/102			16.0/406	1.40/0.64	
SS23-180	6/152			22.5/572	1.85/0.84	
SS29-180	8/203			29.0/737	2.35/1.07	
Standard Stainless Steel C	able Ties					
SS10-250	2/51			10.0/254	1.10/0.50	_
SS17-250	4/102			16.5/419	1.80/0.82	
SS23-250	6/152	250/1,112	0.25/6.35	22.5/572	2.50/1.13	100
SS29-250	8/203			29.0/737	3.20/1.45	
SS35-250	10/254			35.0/889	3.80/1.72	

304 Stainless Steel

0.015 in. (0.38mm) Thickness

NOTE: Other lengths available on special request.

Add suffix -316 for 316 Stainless Steel.

Mini Tie Installation Tool

Perfect for mini-sized stainless steel ties

- Pocket-sized, light weight
- Applies mini-size stain less steel ties



Cat. No.	Description	Weight (lb./kg)	Std. Pkg.
WTA290	Hand tool to apply mini stainless steel cable ties; easy-to-use tool applies tension, locks tie with the dual lock, and cuts off band flush with top surface of buckle	1.17/0.53	1

Standard Tie Installation Tool

Pocket-sized hand tool for quick and easy cable tie installations

- Lightweight
- Applies standard-size stainless steel ties



Cat. No.	Description	Weight (lb./kg)	Std. Pkg.
WTA250	Hand tool to apply standard stainless steel cable ties; easy-to-use tool applies tension, locks tie with the dual lock, and cuts off band flush with top surface of buckle	1.17/0.53	1

(II)

(Jr)



Stainless Steel Cable Ties and Accessories

TYS - Multi-Lok™ Self-Locking



Strong — holds in excess of 200 lb. — and self locking

- Corrosion-resistant, providing a safe, strong, worry-free hold
- Unique, self-locking, multiple– locking system holds in excess of 200 lb.
- Manufactured from Type 316 stainless steel
- Available in two widths and various lengths

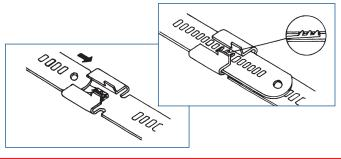
Cat. No.	Tensile Strength (lb./N)	Width (in./mm)	Length (in./mm)	Weight (lb./kg)	Std. Pkg.
Type 316 Stainless Steel -	- Uncoated				
TYS6-280			6/150	0.66/0.30	
TYS9-280			9/225	0.99/0.45	
TYS12-280		0.28/7.00	12/300	1.32/0.60	
TYS18-280			18/450	1.76/0.80	
TYS24-280	050/4 440		24/610	2.64/1.20	100
TYS6-470	250/1,112		6/150	1.10/0.50	100
TYS9-470			9/225	1.65/0.75	
TYS12-470		0.47/12.00	12/300	2.20/1.00	
TYS18-470			18/450	2.97/1.35	
TYS24-470			24/610	4.29/1.95	

0.010 in. (0.245mm) Thickness

How it works:

As the free end of the Multi-Lok™ tie passes through the buckle, three separate teeth (four teeth in the 12 mm Multi-Lok™) mesh with corresponding slots in the band, automatically locking the tie as it is being tensioned.

- Nylon 11 weather-resistant coating is unaffected by UV sunlight, resistant to corrosion, chemicals, weathering and protects cable insulation
- Coated with halogen-free, non-toxic black nylon 11





Cat. No.	Tensile Strength (lb./N)	Width (in./mm)	Length (in./mm)	Weight (lb./kg)	Std. Pkg.
Type 316 Stainless Ste	eel – Nylon 11 Co	ated			
TYS6-280C			6/150	0.66/0.30	
TYS9-280C		0.28/7.00	9/225	0.99/0.45	
TYS12-280C			12/300	1.32/0.60	
TYS18-280C			18/450	1.76/0.80	
TYS24-280C	050/1 110		24/610	2.64/1.20	100
TYS6-470C	250/1,112		6/150	1.10/0.50	100
TYS9-470C			9/225	1.65/0.75	
TYS12-470C		0.47/12.00	12/300	2.20/1.00	
TYS18-470C			18/450	2.97/1.35	
TYS24-470C			24/610	4.29/1.95	

0.010 in. (0.245mm) Thickness

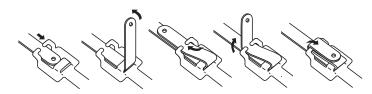




SSR - Reusable

Ties to use and reuse with quickness and ease!

- Made of high-strength, corrosion-resistant 200/300 Series stainless steel
- Coated with a non-toxic, halogen-free, low-smoke Nylon 11, protecting cables from damage or interference due to direct contact with the stainless steel
- Nylon 11 is also chemical and weather-resistant, UV-protective, extremely flexible at low temperature, user-friendly on installer's hands and easy on bundles
- Unique buckle design for quick, easy application and re-use
- 1. Insert cable tie tail through holding tabs and locking emboss.
- 2. Bend cable tie tail up.
- 3. Insert cable tie tail back through holding tabs, creating as tight a bend as possible. For increased tensile strength follow steps #4 and #5.
- 4. Bend cable tie tail up.
- 5. Fold cable tie tail over holding tabs.







Cat. No.	Tensile Strength (lb./N)	Width (in./mm)	Length (in./mm)	Weight (lb./kg)	Std. Pkg.
Reusable Stainle	ess Steel Cabl	e Ties – Coated			
SSR6-250C			6/152	1.4/0.64	
SSR9-250C			9/229	1.8/0.82	
SSR12-250C	75/333.60	0.25/6.35	12/305	2.1/0.95	
SSR18-250C			18/457	3.0/1.36	
SSR24-250C			24/610	3.7/1.68	
SSR6-375C			6/152	1.8/0.82	100
SSR9-375C			9/229	2.0/0.91	100
SSR12-375C			12/305	3.1/1.41	
SSR18-375C	100/444.80	0.30/0.53	18/457	4.4/2.00	
SSR24-375C	100/444.00	0.38/9.53	24/610	6.6/2.99	
SSR30-375C			30/762	7.0/3.18	
SSR36-375C			36/914	8.3/3.76	







WTAE201 Tensioning Hook



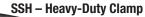
DAS250Pistol Grip Tensioning Tool

(WTAE tools for use with type TYS - TYS C Series Cable ties)



Cat. No.	Description	Weight (lb./kg)	Std. Pkg.
Tensioning Tools			
WTAE200	Cable Tie Tensioner: For tensioning Reusuable Ties and Multi-Lok™ Ties	0.6/0.27	
WTAE201	Tensioning Hook: For tensioning Reusuable Ties and Multi-Lok™ Ties	0.1/0.05	1
DAS250	Pistol Grip Tensioning Tool: For installing Multi-Lok™ , Ball Lock, & Roller Bar Lock SS Ties	1.0/0.45	





Pre-assembled for single or double wrapping!

- Double-wrapped clamps provide extra strength
- · Available in various lengths, widths, and thicknesses



Cat. No.	Max. Dia. Once Around (in./mm)	Max. Dia. Twice Around (in./mm)	Total Length (in./mm)	Tensile Strength Single Wrap (lb./N)	Band Width (in./mm)	Band Thickness (in./mm)	Weight (lb./kg)	Std. Pkg.
Heavy-Duty Free-I	End Stainless Steel Cla	mps — Type 201						
SSH10-250	2/50	-	10/25	450/0000	0.05/0.05	0.00/0.51	2.2/1.00	
SSH16-250	3.5/88	1.5/38	16/40	450/2002 0.25/6.35	0.25/6.35	0.02/0.51	3.1/1.41	400
SSH18-500	4/101	2/50	18/45	1,400/6228	0.5/12.70	0.03/0.76	10.5/4.76	100
SSH21-625	5/127	2.5/63	21/53	1,700/7562	0.63/15.88	0.03/0.76	15.1/6.85	
SSH31-500	8/203	4/101	31/78	1,400/6228	0.5/12.70	0.03/0.76	4.7/2.13	25
SSH34-250	9/228	4.5/114	34/86	450/2002	0.25/6.35	0.02/0.51	5.6/2.54	100
SSH37-750	10/254	5/127	37/93	2,000/8896	0.75/19.05		7.6/3.45	
SSH44-375	12/304	6/152	44/112	900/4003	0.38/9.53		3.6/1.69	
SSH50-750	14/355	7/177	50/127	2,000/8896	0.75/19.05	0.03/0.76	9.7/4.40	0.5
SSH56-625	16/406	8/203	56/142	1,700/7562	0.63/15.88		9.0/4.08	25
SSH62-750	18/457	9/228	62/157	2,000/8896	0.75/19.05		11.6/5.26	
SSH69-625	20/508	10/254	69/175	1,700/7562	0.63/15.88		10.7/4.86	

Type 201 Stainless Steel

Other Free-End Clamp sizes and metals are available on special order.

Apply tension, cut and secure with confidence!



Lightweight pocket-sized toll to install 1/4 in. and 3/8 in. wide Free-End Clamps. This tool also applies tension and has a built-in cutter.



WTC075
Designed to install 1/4 in. to 5/8 in. wide Free-End Clamps. The lightweight, rachet-action tool tension cuts and secures the buckle tab.



WTC001 A drop-forged tool with tensioning capability to do all 1/4 in. to 3/4 in. Free-End Clamp sizes.

Cat. No.	Description	Weight (lb./kg)	Std. Pkg.
Installation Tools			
WTJ020	Compact Free End Stainless Steel Cable Tie Installion Tool for 1/4 in. to 3/8 in. sizes	1.1/0.50	
WTC075	Pistol Grip Free End Stainless Steel Cable Tie Installation Tool for 1/4 in. to 5/8 in. sizes	2.6/1.18	1
WTC001	Free End Stainless Steel Cable Tie Installation Tool for all sizes	4.4/2.00	





Specifications





Mini Stainless Steel Cable Ties



Standard Stainless Steel Cable Ties



Reusable Stainless Steel Cable Ties



 $\mathsf{Multi\text{-}Lok}^{\scriptscriptstyle\mathsf{TM}}\,\mathsf{Ties}\,{-\!\!\!\!\!-}\,\mathsf{Uncoated}$



 $\mathsf{Multi\text{-}Lok}^{\scriptscriptstyle\mathsf{TM}}\,\mathsf{Ties}\,{-\!\!\!\!\!-}\,\mathsf{Coated}$



Free-End Clamps

Cat. No.		Width (in./mm)	Length (in./mm)	Thickness (in./mm)	Max. Dia. Single Wrap (in./mm)	Max. Dia. Double Wrap (in./mm)
Specifications for	Stainless Steel Tie	S				
SS7-180	-		6.5/165		1.7/43	(single
SS10-180	_		10/254		2.8/71	wrap
SS16-180	_	0.18/4.50	16/406		4.7/119	only)
SS23-180	_		22.5/572		6/152	_
SS29-180	_		29.0/737		8/203	_
S10-250	-		10/254		2.1/153	
S17-250	-		16.5/419		4.3/109	(single
S23-250	-	0.25/6.35	22.5/572		6.5/165	wrap
S29-250	_		29/737		8.5/215	only)
S35-250	-		35/889		10.5/265	
SR6-250C	-		6/152	0.02/0.51	1.5/38	N/A
SR9-250C	-		9/229	2.5/63	1.1/28	
SR12-250C	-	0.25/6.35	12/305		3.4/86	1.5/38
SR18-250C	_		18/457		5.4/137	2.5/64
SR24-250C	-		24/610		7.3/185	3.5/89
SR6-375C	-		6/152		1.5/38	N/A
SR9-375C	-		9/229		2.5/63	1.1/28
SR12-375C	_		12/305	3.4/86	1.5/38	
SR18-375C	-	0.38/9.53	18/457		5.4/137	2.5/64
SR24-375C	_		24/610		7.3/185	3.5/89
SR30-375C	-		30/762		9.1/231	4.4/112
SR36-375C	-		36/914		11.0/280	5.3/135
Incoated Nylon	11 Coated					
YS6-280	TYS6-280C		6/152		1.9/48	
YS9-280	TYS9-280C		9/229		2.8/71	
YS12-280	TYS12-280C	0.28/7.00	12/305		3.8/96	
YS18-280	TYS18-280C		18/457		5.7/144	
YS24-280	TYS24-280C		24/610	0.01/0.25	7.6/193	(single wrap
YS6-470	TYS6-470C		6/152	0.01/0.23	1.9/48	only)
YS9-470	TYS9-470C		9/229		2.8/71	
YS12-470	TYS12-470C	0.47/12.00	12/305		3.8/96	
YS18-470	TYS18-470C		18/457		5.7/144	
YS24-470	TYS24-470C		24/610		7.6/193	
SH10-250	-		10/250		2.0/50	N/A
SH16-250	-		16/400		3.5/88	1.5/38
SH19-250	-	0.25/6.35	19/480	0.02/0.51	5.0/127	2.5/64
SH27-250	-		27/680		70/177	3.5/89
SH34-250	-		34/860		9.0/228	4.5/114
SH16-375	-	0.38/9.53	16/400		3.5/88	1.5/38
SH44-375	-	0.00/9.00	44/1,120		12.0/304	6.0/152
SH18-500	-	0.5/12.70	18/460		4.0/101	2.0/5.0
SH31-500	_	0.0/12.70	31/780		8.0/203	4.0/101
SH21-625	-		21/530		5.0/127	2.5/64
SH56-625	_	0.63/15.88	56/1,420	0.03/0.76	16.0/406	8.0/203
SH69-625	-		69/1,750		20.0/508	10.0/254
SH24-750	-		24/600		6.0/152	3.0/76
SH37-750	_	0.75/10.05	37/940		10.0/254	5.0/127
SH50-750	_	0.75/19.05	50/1,270		14.0/355	7.0/177
SSH62-750	_		62/1,570		18.0457	9.0/228



Specifications (cont'd)



Cat. No.		Stainless Steel Type	Coating or Finish	Min. Loop Tensile Strength Single Wrap (lb./N)	Min. Loop Tensile Strength Double Wrap (lb./N)	Application Tools Used	Max. Dia. Single Wrap (in./mm	
Specifications for	Stainless Steel Ties	s (cont'd)		,	,	1		
SS7-180								
SS10-180								
SS16-180				100/445		WTA290		
SS23-180								
SS29-180		304	Dull to Bright		(single wrap only)		 Wire/cable bundling 	
SS10-250		304	Duii to Bright		(Siligic wiap olly)		 I.D. tagging 	
SS17-250								
SS23-250				200/890		WTA250		
SS29-250								
SS35-250								
SSR6-250C								
SSR9-250C					000/:			
SSR12-250C		_		75/334	300/1,334	WTAE200	• Dougoble	
SSR18-250C		_					ReusableCable bundling	
SSR24-250C		_	Nylon 11 Coated			-	Oil rigs	
SSR6-375C		200/300	(Uncoated or other colours available on			WEATOO4	 Telecommunications towers 	
SSR9-375C SSR12-375C			special order)			WTAE201	Hazardous and corrosive	
SSR12-375C				100/445	500/2,224		environments	
SSR24-375C		_		100/443	300/2,224	WTC075	Cable trays	
SSR30-375C						W10073		
SSR36-375C								
	11 Coated (cont'd)							
TYS6-280	TYS6-280C							
TYS9-280	TYS9-280C							
TYS12-280	TYS12-280C					WTAE200		
TYS18-280	TYS18-280C							
TYS24-280	TYS24-280C		Unaceted or Nulsa 11			WTAE201	Self-lockingCable bundling	
TYS6-470	TYS6-470C	316	Uncoated or Nylon 11 Coated Black	250/1,112	(single wrap only)	WIALZOI	Hazardous and corrosive	
TYS9-470	TYS9-470C						environments	
TYS12-470	TYS12-470C					WTC	WTC075	
TYS18-470	TYS18-4700					11.3070		
TYS24-470	TYS24-470C							
SSH10-250	11024 4100							
SSH16-250								
SSH19-250		-		450/2,002	1,200/5,338	WTJ020		
SSH27-250		-		100, 2,002	1,200/0,000	WTC075		
SSH34-250		-				WTC001		
SSH16-375		_				-		
SSH44-375		-		900/4,003	2,400/10,675			
SSH18-500		-				-	 Industrial hoses 	
SH31-500		201	Bright	1,400/6,227	3,300/14,678	WTC075	Industrial hosesCable bundling	
SSH21-625		-				WTC001	High strength	
SSH56-625		-		1,700/7,562	4,000/17,792			
SSH69-625		-		1,100/1,002	7,000/11,132			
SSH24-750		-				-		
00HZ4"/ JU								
						WTC001		
SSH37-750 SSH50-750		_		2,000/8,896	5,000/22,240	WTC001		

Ty-Rap® Stainless Steel Cable Ties have passed a variety of mechanical, environmental, and electrical tests. Other data can be made available upon request. S.S. Series also available in (316) Stainless.







Tools and Accessories

Boiler rooms, shipyards, or off-shore oil platforms — a match for any severe environment!

- Stainless steel strap cable ties have been designed for high-temperature applications and for use in areas of harsh, corrosive environments
- Rated at 200-lb. tensile strength
- Smooth edges protect both the cable insulation and the installer



Cat. No.	Body Width (in.)	Length (in.)	Max. Wire Bundle Dia. (in.)	Tensile Strength (lb.)	Std. Pkg.		
Ty-Rap® Sta	Ty-Rap® Stainless Steel Strap Cable Ties						
TYS8	0.310	10.65	2	200	100		
TYS14	0.310	14.65	4	200	50		
TYS22	0.310	22.65	6	200	50		
TYS28	0.310	28.65	8	200	50		

Note: Use WT3S Tool for tensioning Cannot be coated with any covering material Made of 316 stainless steel

1,000-ft. reel to cut your desired length!



Cat. No.	Description	Width (in./mm)	Tensile Strength (lb./N)	Std. Pkg.		
Ty-Rap® Stainless Steel Strapping on a Reel						
TYS1000	1,000-ft. of strap, 2 reels of 500 ft. each	0.31/7.87	200/889.60	1		

Stainless steel ties of virtually any length can be produced from the 1,000-ft. reel in combination with the matching head.

Note: Use WT3S tool for tensioning and cutoff

A perfect mate with cable ties for tensioning





Cat. No.	Description	Std. Pkg.
Ty-Rap® Stain	less Steel Cable Tie Installation Tools	
WT3S	Installs strapping ties	
DAS250	Installs Multi-Lok $^{\!$	1

Lockable heads for stainless steel strapping



Cat. No.	No. Description	
Ty-Rap® Stainles	s Steel Strapping Locking Heads	
TYS5200H	Heads only for stainless strapping	50

Long-lasting anchor hold



Cat. No.	Description			
Ty-Rap® Stainless Steel Mounting Base				
TCS25	Mounting bases for stainless steel ties	50		



Identify cable bundles with permanent, stainless steel imprintable tags

- Apply Type 304 stainless steel tags with stainless steel cable ties
- Easy-to-use slip a tie through the slots in the tag and fasten with the installaton tool
- Works with 1/4 in. wide ties
- 0.015 in. Thickness



Cat. No.	Width (in./mm)	Length (in./mm)	Weight (lb./N)	Std. Pkg.		
I.D. Tagging System						
SSID100	0.75/19.05	2.0/50.80	0.5/2.22			
SSID101	1.50/38.10	2.5/63.50	1.2/5.34	100		
SSID102	0.75/19.05	3.5/88.90	0.8/3.56			

Packaging Quantity: 100/box

Note: Customized pre-embossed tags are available. Please consult Regional Sales Office for details. Add suffix (316) for 316 Stainless Steel.

No second guessing — quickly and accurately position I.D. tags!

- Imprint Thomas & Betts stainless steel I.D. tags
- Includes special tag holder for secure positioning and a 3/32 in. character imprinting wheel, standard (no substitutions allowed)



Cat. No.	Description	Weight (lb./N)
I.D. Tagging Syster	n	
WTID200	I.D. Tag Imprinter	29.5/131.2
WTID290	3/32 in. Character Imprinting Wheel	
WTID281	1/8 in. Character Imprinting Wheel	
WTID283	3/16 in. Character Imprinting Wheel	_
WTID204	(Kit) WTID200 and WTID283	

Packaging Quantity: 1/box

S.S. Tape Embossing System



Cat. No.		Weight		
	Description	lb.	kg	
S.S. Tape Embossing System				
WTID400	Hand-held tool for embossing S.S. I.D. Tap	2.57	1.17	
WTID405	Replacement S.S. tape (21' long. 1/2" wide)	0.18	0.01	





LS - Heavy-Duty Ball-Lock Mechanism

Engineered to withstand the harshest environments!



LS-4.6-200A

These one-piece, self-locking stainless steel cable ties offer quick and easy installation — no crimping or folding required — and a strong, reliable lock. Choose among a variety of sizes and materials to meet all of your wire and cable bundling needs, even in the most extreme environments.

Safer, Stronger, Faster

- Self-locking no time-consuming crimping or folding required
- · Stainless steel ball in low-profile, wedge-shaped head locks tie securely in place
- · Angled tail enables fast, easy insertion
- Rounded edges and smooth surfaces protect installer's hands
- Engineered with an average ultimate failure point of up to twice the listed strength

Wide range of sizes

• Six standard lengths cover most applications with custom lengths available

Three materials suit a variety of environments

- 302/304 grade stainless steel for standard applications
- 316 grade (marine-grade) stainless steel for extra corrosion resistance
- 316 grade (marine-grade) stainless steel, fully coated with low-smoke, halogen-free polyester to withstand continuous exposure to salt spray, sunlight, petroleum and chemicals

Typical Applications

- Offshore drilling
- · Petrochemical processing
- Shipbuilding
- Food and beverage processing
- Pharmaceutical processing

Specifications

- Operating Temp. Range: Uncoated: -60°C to 300°C (-76°F to 572°F) Coated: -60°C to 150°C (-76°F to 302°F)
- Approvals/Standards: CSA, UL, CE, Lloyd's Register, Germanischer Lloyd, American Bureau of Shipbuilding, Det Norske Veritas, RoHS compliant
- Uncoated: CSA approved

Application Tool

DAS-250 Hand Tool (adjustable tension, automatic cut off), CT6 and CT3



Ordering Information



Cat. No. Uncoated 302/304 Grade Stainless Steel	Cat. No. Uncoated 316 Grade Stainless Steel	Cat. No. Fully Polyester Coated 316 Grade Stainless Steel	Length (in./mm)	Width (in./mm)	Max. Bundle Dia. (in./mm)	Tensile Strength (lb./N)	Std. Pkg.	Recommended Tooling
LS-4.6-200A	LS-4.6-200B	YLS-4.6-200BC	7.9/201		2.0/51 4.0/102 3/4.6 6.0/152			
LS-4.6-360A	LS-4.6-360B	YLS-4.6-360BC	14.2/360					
LS-4.6-520A	LS-4.6-520B	YLS-4.6-520BC	20.5/520	0.18/4.6		200/444.8		
LS-4.6-680A	LS-4.6-680B	YLS-4.6-680BC	26.7/679	8.0/203				
LS-4.6-840A	LS-4.6-840B	-	33.0/838		10.0/254			DAS-250, CT6, CT3
LS-7.9-200A	LS-7.9-200B	YLS-7.9-200BC	7.9/201		2.0/51		50	
LS-7.9-360A	LS-7.9-360B	YLS-7.9-360BC	14.2/360		4.0/102			
LS-7.9-520A	LS-7.9-520B	YLS-7.9-520BC	20.5/520	0.31/7.9	6.0/152	450/1112.0		
LS-7.9-680A	LS-7.9-680B	YLS-7.9-680BC	26.7/679	0.31/7.9	8.0/203			
LS-7.9-840A	LS-7.9-840B	_	33.0/838		10.0/254			
LS-7.9-1010A	LS-7.9-1010B	-	41.3/1050		12.5/318			



DELTEC™ Cable Support System

Lashing Straps and Accessories

Strong, long-life and cost-saving method of securing communication cables


The Deltec[™] Cable Support System is a user-friendly product designed to provide ease and flexibility in fastening communications cables to messenger strand. It is equally well suited for copper conductor cable, coaxial cable, fiber optic cable and innerduct in aerial applications.

The Deltec™ system answers your aerial cable needs with innovative design and state-of-the-art materials. This system includes weather-resistant acetal cable straps, marine grade locking devices, and base hanger accessories for specific applications where mounting is required.

Pre-assembled Deltec[™] cable straps are available in standard lengths of 10 in. (254 mm), 13.5 in. (342.9 mm), and 27 in. (685.8 mm). Convenient 50 ft. (15.24 m) to 3500 ft. (1066.8 m) reels where specific lengths need to be established by the installer in the field are available. Additional "standard" lengths can be established for applications where higher volumes prevail.



- Proven years of service
- No sharp edges craft friendly Cable friendly!
- Ease of installation one wrap, no re-treading or re-strap
- · Lowers installation costs
- · High tensile strength after fastening
- Total flexibility in lengths when using reel
- Stackable spacers accommodate all cable sizes no need to stock multiple sizes of individual height spacers
- Spacer designed to retain strap on each side and cradle the cable, providing restricted movement of spacer and preventing damage to cable
- In situations where multiple cables are supported, the T&B®
 TCP360 stackable spacer may be rotated 90° and installed
 similarly to a single cable, yet provide the same restricting
 features (unlike those commonly used today)
- Month and year of manufacture stamped into strap material
- Squirrels and vermin won't eat it!











DELTEC™ Cable Support System

Lashing Straps and Accessories

Specifications

- Strap and Body: Weatherable acetal; offers superior resistance to sunlight, moisture, and salt environments
- Locking Device: Marine-grade corrosion-resistant silicon copper alloy
- Deltec System Temperature Range: -34°C to 66°C (-30°F to 150°F)
- Minimum Tensile Strength: 250 lb. minimum (1,211 N)
- Outdoor Life: Designed to last a minimum of 20 years
- Continuous Load: 20 lb. (9.07 kg)
- Continuous Use Temperature: -65°C to 90°C (-85°F to 194°F)
- Colour: Black



Extra security!

The recommended maximum continuous static loading for the Deltec[™] straps is 20 lb. per strap. For best results, suggested spacing is 15 in. It's the responsibility of the user to determine whether or not their application meets our recommendation.

Note: Use WT3D Tool for tensioning and cutoff.

Cat. No.	Body Width (in./mm)	Max. Wire Length (in./mm)	Bundle Dia. (in./mm)	Tensile Strength (lb./N)	Std. Pkg.
Stainless Steel S	Strap Cable Tie	S			
CSS-100		10/254.00	3/76.20		25
CSS-160	0.5/10.70	16/406.46	4/101.60	040/1 110	50
CSS-135	0.5/12.70	13.5/342.90	3.5/88.90	240/1,112	25
CSS-270		27/685.80	8/203.20		10



One spacer for any cable size!

- Stackable for any desired spacing
- Less inventory one catalogue number
- 1/2 in. high

Cat. No.	Description	Std. Pkg.
Modular Stack	able Cable Spacers	
TCP5255	Modular Stackable Spacer for Deltec™ Straps	25
TCP360	For Coaxial Cable	100

Made of weather-resistant polypropylene



Heads for Deltec[™] strap! Made of weatherable acetal Colour — Black

Cat. No.	Description	Std. Pkg.
Locking Heads		
TYD-LH	Handa ank for Daltas TM Chron	25
696-41795	Heads only for Deltec™ Strap	1,000





DELTEC[™] Cable Support System

Lashing Straps and Accessories (cont'd)

Cat. No.	Description	Std. Pkg.		
Deltec™ Base and Hanger				
CSS-B	Base for Deltec™ Strap	F0		
CSS-H	Hanger for Deltec [™] Strap	50		

Made of zinc-plated steel



Cat. No.	Description			
Installation/Cutting Tool				
WT3D	Installs self-locking Ty-Rap® cable ties and Thomas & Betts lashing ties	25		



Convenient and easy to use!

Cat. No.	Description	Tensile Strength (lb./N)	Body Width (in./mm)	Std. Pkg.
Deltec™ Strap Dispenser on Reels				
TYD-50R	50' Reel of Strap			
696-41794	1,000' Reel of Strap	250/1,112	0.50/12.70	1
696-41952	3,500' Reel Reel of Strap			

Resistant to UV light, chemicals, and lower in moisture absorption

Nylon 12 is a lower, moisture-absorbing material than nylon 6/6 — making the effect of water on properties much less.



Weather-Resistant, Nylon 12 Messenger Hanger Straps (releasable)







Cat. No.	Body Width (in./mm)	Length (in./mm)	Max. Wire Bundle Dia. (in./mm)	Hook Material	Tensile Strength (lb./N)	Std. Pkg.		
Weather-Resi	Weather-Resistant Nylon 12 Messenger Hanger Straps (Releasable)							
TYM5412X		12/304.8	3/76.2			50		
TYM5418X		18/457.2	5/127	Bronze	200/889.6	25		
TYM5423X		24/609.6	7/177.8			25		
TYM5430X	0.5/12.7	30/762.0	9/228.6			25		
TYM5436X		36/914.4	11/279			25		
TYM5412X-S		12/304.8	3/76.2	Stainless Steel		50		
TYM5418X-S		18/457.2	5/127			25		
TYM5423X-S		24/609.6	7/177.8			25		
TYM5430X-S		30/762.0	9/228.6			25		
TYM5436X-S		36/914.4	11/279			25		
Weather-Resistant Nylon 12 Hanger Strap (Releasable)								
TY54407X	0.5/12.7	6.36/151.54	2/50.8	Steel	200/889.6	50		
TY54413X		13.75/349.25	4/101.6	Sieel	200/889.6	25		

The recommended, maximum continuous static loading for the nylon 12 straps is 25 lb. per strap. For best results, suggested spacing is 15 in. It's the responsibility of the user to determine whether or not their application meets our recommendation. Hook will accommodate 1/2 in. dia. messenger wire. For use in temperatures ranging from -40°C to 80°C (-40°F to 176°F). Colour — Black





DELTEC™ Cable Support System

Lashing Straps and Accessories (cont'd)

Carbon black prolongs the cable tie's life — UV protective, too!







Std. Cat. No.	Bulk Cat. No.	Body Width (in./mm)	Length (in./mm)	Max. Wire Bundle Dia. (in./mm)	Tensile Strength (lb./N)	Std. Pkg	Bulk Pkg.
Heavy-Duty Lashing Tie (Releasable)							
TY5409	TY409	0.5/12.7	19/482.6	4.75/120.65	200/889.6	25	100

Heavy-duty and made of weather-resistant nylon. For use in temperatures ranging from -40°C to 80°C (-40°F to 176°F).

An absolute in chemical environments when nylon isn't applicable

Chemical exposure directly affects the life of a cable tie making polypropylene ties an ideal choice. Black is usable for outdoor use, too.



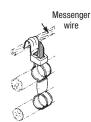




Cat. No.	Body Width (in./mm)	Length (in./mm)	Max. Wire Bundle Dia. (in./mm)	Tensile Strength (lb./N)	Std. Pkg.	
Weather-Resistant Polypropylene Lashing Tie (Releasable)						
TY5418PX	0.5/12.7	18/457.2	5/127		25	
TY5424PX		24/609.6	7/177.8	150/667.2	25	
TY5442PX		42/1066.8	12/304.8	150/007.2	10	
TY5460PX		60/1524	18/457.2		10	
Weather-Resistant Polypropylene Hanger Lashing Tie (Releasable)						
TY53418PX	0.5/12.7	18/457.2	5/127	150/667.2	25	

Made of black weather-resistant polypropylene for outdoor use. For use in temperatures ranging from -40 $^{\circ}$ C to 80 $^{\circ}$ C (-40 $^{\circ}$ F to 176 $^{\circ}$ F).





This one-inch long spacer allows you to separate power and signal cables with a single-hanger, lashing strap if desired. The spacer is stackable so that you may suspend the cable bundle at any desired distance from the messenger wire in order to keep the cable runs parallel.

Cat. No.	Description				
Messenger Hanger Spacer					
TC5254	1 in. long stackable spacer for messenger straps	50			





Hook and Loop Fasteners

FO, FOL, FOS and FOR Series

New version available — UL94V-2 rated material

- High-quality Hook & Loop Fasteners designed specifically for Thomas & Betts
- Enables quick and convenient bundling of data and fiber optic cables
- · Sizes available to accommodate varying bundle diameters
- Screw and adhesive mounting bases provide multiple mounting options



Wrap pre-determined bundle diameters using the convenient slotted head!

FO Series Loop Ties



Polymer buckles provide added strength and stability.

FOL Series Buckle Ties



Pre-cut lengths make bundling a cinch!

FOS Series Strip Ties



Rolled hook and loop material enables custom cut lengths, avoiding waste.

FOR Series Rolled Hook and Loop

Fasteners available in these colours: Black, Brown, Red, Orange, Yellow, Green, Blue, Grey, and White.
Please consult Regional Sales Office for delivery and availability.

Cat. No.	Min. Tensile Strength (lb./N)	Max. Bundle Dia. (in./mm)	Length (in./mm)	Width (in./mm)	Std. Pkg.
*FO Series Loop Ties					
F0200-40-0	40/177.9	0.0/50.00	9/228.6	0.50/12.7	10
F0200-50-0		2.0/50.80		0.75/19.05	
F0350-40-0	50/222.4	3.5/88.90	13/330.2	0.50/12.7	
F0350-50-0				0.75/19.05	
FOL Series Buckle Ti	es				
F0L300-50-0	E0/000 4	3.0/76.20	12/304.8	0.75/10.05	10
F0L500-50-0	50/222.4	5.0/127.00	18/457.2	0.75/19.05	
FOS Series Strip Ties	3				
F0S150-50-0		1.5/38.10	6/152.4	_	10
F0S320-50-0	50/222.4	3.2/81.28	12/304.8		
F0S500-50-0		5.0/127.00	18/457.2		
FOR Series Rolled Ho	ook and Loop				
F0R180-50-0	50/222.4	Various	180/4572	_	1
Diagle is atomical actions					

Black is standard colour.

Multiple colours available for identifying specific bundles *Add — "FR" for UL94V-2 rated material, after colour choice. Contact your Regional Sales Office for availability and delivery.

Two mounting bases designed for use with hook and loop fasteners



Cat. No.	Description	Screw Size	Max. Tie Width Accom.	Std. Pkg.	
Nylon 6/6 Mounting Bases					
TC368	2 in. x 2 in. Screw Mounted	що.	0.75/19.05	500	
TC368A	2 in. x 2 in. Adhesive Mounted	#8	0.75/19.05		

-40°F/-40°C to 176°F/80°C Natural nylon colour.





Physical Properties of Cable Tie Materials

TABLE 2

		Natural 6/6 Nylon	Weather Resistant 6/6 Nylon	Heat Stabilized Natural 6/6 Nylon	Flame Retardant 6/6 Nylon	Weatherable Acetal	Weather Resistant Nylon 12	Weather Resistant Polypropylene	Radiation Resistant Fluoropolymer	Halar® (2)	Stainless Steel
Physical Properties of Ty	-Rap® C	Cable Tie Ma	aterials								
Tensile Strength (Yield)											
@ 23°C (Dry-As-Molded) (1)	psi	12,000	12,000	12,000	11,000	10,000	7,500	4,600	6,700	6,600	90,000
Flammability Rating	-	UL94V-2	UL94V-2	UL94V-2	UL94V-0	UL94HB	-	_	UL94V-0	UL94V-0	_
Radiation Resistance	rads	1 x 105	1 x 105	1 x 105	1 x 105	1 x 105	1 x 105	1 x 105	2 x 108	2 x 108	2 x 108
Ultraviolet Light Resistance	-	Poor	Good	Poor	Poor	Very Good	Good	Good	Excellent	Excellent	Excellent
Water Absorption (24 hrs)	%	1.3	1.2	1.4	1.4	0.25	0.25	0.1	<.01	<.01	None
Oxygen Index	-	28	28	31	34	21	-	_	30	52	_
Max. Continuous Use Temp.	C/F	85 / 185	85 / 185	105 / 221	85 / 185	85 / 185	80 / 176	85 / 185	170 / 338	140 / 284	537 / 1000
Min. Continuous Use Temp.	C/F	-40 / -40	-40 / -40	-40 / -40	-40 / -40	-40 / -40	-40 / -40	-40 / -40	-60 / -76	-46 / -50	-80 / -112
Colour	-	Natural	Black	Green tint	White	Black	Black	Black	Aqua	Maroon	Stainless

⁽¹⁾ ASTM D638-878 except stainless steel which is ASTME8

Flammability ratings for selecting Ty-Rap® cable ties

Note: These tests for flammability of plastic material are intended to serve as a preliminary indication of acceptability with respect to flammability for particular applications.

UL 94 vertical burn test procedures

Test specimens of the material, with dimensions 5 in. x 1/2 in., with the thickness intended for use in the end product, are tested in both the manufactured condition and in the aged state. The test requires that the specimen be supported in a vertical fixture and a precisely controlled flame applied for a 10 second period. The flame is removed and the duration of flaming is noted. If the flame extinguishes, a second exposure to flame for 10 seconds is applied and duration of flaming is again noted. It is observed and recorded whether or not test specimens drip flaming particles that ignite a cotton swatch.

Materials classed V-0

A material classed V-0 shall:

- A. Not have any specimens that burn with flaming combustion for more than 10 seconds after either application of the test flame.
- B. Not have a total flaming combustion time exceeding 50 seconds for the 10 flame applications for each set of five specimens.
- C. Not have any specimens that burn with flaming or glowing combustion up to the holding fixture.
- D. Not have any specimens that drip flaming particles that ignite the dry absorbent surgical cotton located 12 in. below the test specimen.
- E. Not have any specimens with glowing combustion that persists for more than 30 seconds after the second removal of the test flame.

Materials classed V-1

A material classed V-1 shall:

- A. Not have any specimens that burn with flaming combustion for more than 30 seconds after either application of the test flame.
- B. Not have a total flaming combustion time exceeding 250 seconds for the 10 flame applications for each set of five specimens.
- C. Not have any specimens that burn with flaming or glowing combustion up to the holding fixture.
- D. Not have any specimens that drip flaming particles that ignite the dry absorbent surgical cotton located 12 in. below the test specimen.
- E. Not have any specimens with glowing combustion that persists for more than 60 seconds after the second removal of the test flame.

Materials classed V-2

A material classed V-2 shall:

- A. Not have any specimens that burn with flaming combustion for more than 30 seconds after either application of the test flame.
- B. Not have a total flaming combustion time exceeding 250 seconds for the 10 flame applications for each set of five specimens.
- C. Not have any specimens that burn with flaming or glowing combustion up to the holding fixture.
- D. Be permitted to have specimens that drip flaming particles that burn only briefly, some of which ignite the dry absorbent surgical cotton placed 12 in. below the test specimen.
- E. Not have any specimens with glowing combustion that persists for more than 60 seconds after the second removal of the test flame.



⁽²⁾ Halar® is a trademark of Solvay Solexis. Inc.



Chemical Resistance Chart (cont'd)

Table 3 shows the resistance of Ty-Rap® cable tie materials to various chemicals. The table is designed to help you determine

the cable tie material best suited for a particular chemical environment.

TABLE 3

Reagents	Concentration	Heat- Stabilized 6/6 Nylon as Used in TYH Series		Weatherable Acetal as Used in TYD Series	Standard 6/6 Nylon as Used in TY Series	6/6 Weather- Resistant Nylon as Used in TY Series	6/6 Fire- Retardant Nylon as Used in TY Series	Weather Resistant Nylon as Used in TYH Series	Polypropylene as Used in TYP Series	Weather Resistant Polypropylene as Used in TYP Series	Fluoro- polymer as Used in TYZ Series	Stainless Steel as Used in TYS Series
Resistance of Avail	able Materials to	Various Chem	icals Temp 20	0°C (70°F)								
Arsenic Acid	40%	-	-	_	-	_	-	-	Е	Е	-	Е
Acetaldehyde	50%	S	-	-	S	S	S	-	-	-	-	-
Acetone	100%	Е	Е	F	Е	Е	Е	Е	Е	Е	Е	Е
Aluminum Hydroxide	AQ	-	E	-	-	-	-	-	Е	E	Е	E
Ammonia	100%	-	Е	_	_	_	_	E	E	Е	Е	_
Ammonium Carbonate	5%	S	E	-	S	S	S	E	Е	E	Е	E
Ammonium Hydroxide	10%	Е	Е	F	Е	Е	Е	-	Е	Е	Е	Е
Ammonium Nitrate	-	-	Е	-	_	_	-	E	Е	Е	Е	E
Ammonium Sulfate	10%	-	E	-	-	-	-	S	S	S	S	S
Barium Carbonate	100%	-	Е	-	_	_	-	E	Е	Е	Е	E
Barium Chloride	5%	NR	-	-	NR	NR	NR	Е	Е	E	Е	E
Barium Sulfate	10%	E	-	-	Е	Е	Е	E	Е	Е	Е	Е
Barium Sulfide	10%	S	-	-	S	S	S	Е	Е	E	Е	E
Benzene	100%	E	Е	F	Е	Е	Е	E	S	S	Е	Е
Benzoic Acid	100%	NR	E	-	NR	NR	NR	Е	Е	E	Е	E
Butyric Acid	50%	NR	E	-	NR	NR	NR	_	Е	E	Е	E
Calcium Carbonate	AQ	-	E	-	-	-	-	-	Е	E	Е	E
Calcium Hydroxide	20%	-	F	Е	-	_	-	_	Е	E	Е	E
Calcium Hydrochlorite	2%	NR	-	_	NR	NR	NR	_	F	F	F	F
Calcium Sulfate	2%	-	E	_	-	-	-	-	E	E	Е	E
Carbon Tetrachloride	100%	E	Е	Е	Е	Е	E	E	F	F	Е	E
Chlorine (WET)	-	NR	-	-	NR	NR	NR	_	F	F	F	F
Chlorine (DRY)	-	NR	-	_	NR	NR	NR	_	NR	NR	F	F
Chloroacetic Acid	30%	NR	-	-	NR	NR	NR	_	_	_	F	F
Chloroform	100%	-	E	-	-	-	-	F	F	F	Е	E
Chromic Acid	50%	NR	S	-	NR	NR	NR	-	F	F	F	F
Citric Acid	50%	S	E	Е	S	S	S	Е	Е	E	Е	Е
Copper Cyanide	10%	-	Е	-	-	-	-	-	Е	E	Е	Е
Copper Nitrate	50%	-	E	-	-	-	-	-	Е	Е	Е	E
Cider	-	-	Е	-	-	-	-	-	Е	E	Е	Е
Dichloroethane	100%	-	E	-	-	-	-	-	-	-	Е	Е
Diethyl Ether	100%	-	Е	S	-	-	-	E	Е	E	Е	Е
Ethyl Alcohol	100%	S	E	-	S	S	S	E	Е	Е	Е	Е

† Halar® Trademark of Solvay Solexis, Inc.

Ratings

E = Excellent

S = Satisfactory **F** = Fair

NR = Not Recommended

 $\mathbf{AQ} = \mathbf{Aqueous}$







Chemical Resistance Chart (cont'd)

TABLE 3 (con't)

Reagents	Concentration	Heat- Stabilized 6/6 Nylon as Used in TYH Series	Halar®† as Used in TYV Series	Weatherable Acetal as Used in TYD Series	Standard 6/6 Nylon as Used in TY Series	6/6 Weather- Resistant Nylon as Used in TY Series	6/6 Fire- Retardant Nylon as Used in TY Series	Weather Resistant Nylon as Used in TYH Series	Polypropylene as Used in TYP Series	Weather Resistant Polypropylene as Used in TYP Series	Fluoro- polymer as Used in TYZ Series	Stainless Steel as Used in TYS Series
Resistance of Avai	lable Materials	to Various Che	micals Temp 2	20°C (70°F)								
Ethyl Chloride	100%	_	S	Е	-	_	_	F	F	F	E	Е
Ethylene Glycol	100%	Е	Е	S	Е	Е	Е	_	Е	Е	E	Е
Ferric Hydroxide	100%	_	E	_	_	_	_	_	E	Е	Е	Е
Ferric Nitrate	10%	_	E	_	-	_	_	_	E	Е	Е	Е
Ferrous Sulfate	10%	_	E	_	-	-	_	-	E	Е	Е	Е
Fuel Oil	100%	-	E	-	-	-	_	Е	-	-	Е	Е
Furfural	100%	_	Е	_	-	_	_	-	F	F	E	Е
Gallic Acid	AQ	_	Е	-	-	-	_	-	-	-	Е	Е
Gasoline	100%	Е	E	-	Е	Е	Е	_	S	S	Е	Е
Glycerine	100%	_	Е	_	-	-	_	Е	E	Е	_	Е
Hydrocyanic Acid	100%	_	E	_	-	_	_	-	E	Е	Е	Е
Hydrogen Peroxide	30%	NR	E	F	NR	NR	NR	S	Е	Е	Е	Е
Hydrogen Sulfide	Dry	NR	E	_	NR	NR	NR	E	E	Е	Е	Е
lodoform	100%	_	E	-	-	-	_	-	-	-	Е	Е
Isopropyl Alohol	100%	S	Е	-	S	S	S	Е	Е	Е	Е	Е
Jet Fuel	100%	Е	E	-	Е	Е	Е	-	S	S	Е	Е
Lactic Acid	10%	Е	Е	_	Е	Е	Е	S	Е	Е	Е	Е
Lanolin	10%	Е	E	_	Е	Е	Е	Е	Е	Е	E	Е
Lead Acetate	5%	_	E	_	-	-	_	-	Е	Е	E	Е
Linseed Oil	10%	Е	E	Е	Е	Е	Е	Е	Е	Е	E	Е
Magnesium Carbonate	100%	-	Е	-	-	-	-	E	E	Е	Е	Е
Magnesium Chloride	10%	F	_	-	F	F	F	F	F	F	F	F
Magnesium Nitrate	100%	-	E	-	-	_	_	Е	E	E	Е	Е
Malic Acid	AQ	-	Е	-	-	-	-	-	Е	Е	Е	Е
Mercury	100%	-	Е	_	-	-	-	Е	Е	Е	Е	Е
Methyl Alcohol	100%	S	Е	-	S	S	S	Е	E	Е	Е	Е
Methyl Chloride	100%	_	S	-	-	-	-	-	S	S	Е	Е
Methyl Ethyl Ketone	100%	-	E	F	-	-	_	Е	Е	Е	Е	Е
Naptha	100%	-	Е	-	-	-	-	-	Е	Е	Е	Е
Nitric Acid	30%	NR	Е	NR	NR	NR	NR	-	Е	Е	Е	Е
Nitric Acid	30%-70%	NR	S	NR	NR	NR	NR	-	F	F	S	Е
Nitrous Acid	5%	-	Е	-	-	-	-	-	F	F	Е	Е
Oieic Acid	100%	_	E	S	_	-	_	_	Е	Е	Е	Е
Oxalic Acid	10%	_	E	_	_	_	_	S	Е	Е	E	Е
Paraffin	100%	Е	E	-	Е	Е	Е	E	E	Е	Е	Е
Petroleum Ether	100%	_	E	_	_	-	_	Е	F	F	Е	Е
Phenol	90%	NR	E	NR	NR	NR	NR	_	Е	Е	E	Е
Phosphoric Acid	10%	NR	E	_	NR	NR	NR	_	E	Е	Е	Е
Picric Acid	1%	_	E	_	_	_	_	_	Е	Е	Е	Е
Potassium Bromide	AQ	_	_	_	-	_	_	-	S	S	S	S

† Halar® Trademark of Solvay Solexis, Inc.

Ratings E = Excellent

S = Satisfactory F = Fair NR = Not Recommended

 $\mathbf{AQ} = \mathbf{Aqueous}$





Chemical Resistance Chart (cont'd)

TABLE 3 (con't)

Reagents	Concentration	Heat- Stabilized 6/6 Nylon as Used in TYH Series	Halar®† as Used in TYV Series	Weatherable Acetal as Used in TYD Series	Standard 6/6 Nylon as Used in TY Series	6/6 Weather- Resistant Nylon as Used in TY Series	6/6 Fire- Retardant Nylon as Used in TY Series	Weather Resistant Nylon as Used in TYH Series	Polypropylene as Used in TYP Series	Weather Resistant Polypropylene as Used in TYP Series	Fluoro- polymer as Used in TYZ Series	Stainless Steel as Used in TYS Series
Resistance of Avai	ilable Materials	to Various Che	emicals Temp	20°C (70°F)						301103		
Potassium Carbonate	_	Е	-	_	_	-	_	E	Е	Е	E	-
Potassium Chlorate	AQ	_	E	_	_	_	_	S	E	Е	E	E
Potassium Dichromate	40%	NR	Е	_	NR	NR	NR	F	Е	Е	E	E
Potassium Ferro- cyanide	25%	_	Е	_	_	-	_	_	E	E	E	E
Potassium Hydroxide	5%	S	Е	-	S	S	S	-	Е	Е	E	E
Potassium lodide	100%	-	Е	-	-	-	-	Е	Е	Е	E	E
Potassium Nitrate	50%	F	Е	-	F	F	F	E	E	Е	Е	Е
Potassium Perman- ganate	5%	NR	Е	S	NR	NR	NR	NR	Е	Е	Е	E
Potassium Sulfate	5%	-	Е	-	-	-	-	E	E	E	Е	Е
Potassium Sulfide	AQ	-	Е	-	-	-	-	-	E	Е	Е	E
Propyl Alcohol	100%	E	E	-	E	E	E	-	E	E	Е	E
Silver Nitrate	10%	_	Е	-	-	-	_	E	E	E	E	E
Sodium Acetate	60%	Е	Е	-	Е	Е	Е	-	E	E	E	E
Sodium Bicarbonate	100%	Е	Е	-	Е	E	Е	E	E	E	E	Е
Sodium Bisulfate	10%	-	Е	Е	-	-	-	E	E	E	E	E
Sodium Borate	100%	-	E	-	-	_	_	-	E	Е	E	E
Sodium Carbonate	5%	E	Е	S	Е	Е	Е	E	E	Е	E	Е
Sodium Chlorate	25%	-	E	E	-	_	-	S	E	Е	E	E
Sodium Chloride	2%	Е	E	S	E	E	E	E	E	E	E	E
Sodium Fluoride	5%	-	-	-	-	-	-	-	F	F	F	F
Sodium Hydroxide	10%	Е	E	S	Е	Е	E	E	E	E	E	E
Sodium Hyposulfite	AQ	-	E	-	-	-	-	-	-	-	E	E
Sodium Nitrate	5%	Е	E	-	Е	E	Е	E	E	E	E	E
Sodium Nitrite	AQ	-	E	-	-	-	-	S	E	E	E	E
Sodium Perchlorate	10%	-	E	-	-	_	_	-	-	-	E	E
Sodium Phosphate	5%	-	E	-	-	-	-	E	E	E	E	E
Sodium Sulfate	5%	S	E	-	S	E	Е	E	E	Е	E	E
Sodium Thiosulfate	5%	-	-	S	-	_	-	S	S	S	S	S
Stearic Acid	100%	-	E	-	-	_	_	F	E	Е	E	E
Sulfur	100%	-	E	-	-	_	-	E	E	Е	E	E
Sulfur Dioxide	100%	NR	E	-	NR	NR	NR	E	E	E	E	E
Sulfuric Acid	Conc.	NR	E	NR -	NR	NR	NR	-	S	S	E	E
Sulfuric Acid	5%	NR	F	F	NR	NR	NR	F	F	F	F	F
Tannic Acid	10%	-	E	-	-	-	-	-	E	E	E	E
Tartaric Acid	50%	-	E	E	-	-	-	E	E	E	E	E
Tetrahydrofuran	100%	-	F	E	-	-	-	S	F	F	E	E
Toluene	100%	E	E	F	E	E	E	E	F	F	E	E
Xylene	100%	E	-	- ND	E	E	E	E	F	F	E	E
Zinc Chloride	70%	F	E	NR	F	F	F	E	E	E	E	E
Zinc Nitrate	AQ	-	E	-	-	-	-	E	E	E	E	E
Zinc Sulfate	AQ	_	E	_	_	_	_	E	E	E	E	E

† Halar® Trademark of Solvay Solexis, Inc.

Ratings

E = Excellent

S = Satisfactory

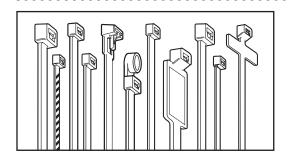
F = Fair

 $\mathbf{NR} = \mathbf{Not} \ \mathbf{Recommended}$

 $\mathbf{AQ} = \mathsf{Aqueous}$







- Miniature
- Heavy-Duty
- Intermediate
- Extra Heavy-Duty
- Standard
- Releasable Ties
- Mounted Head
- · Striped Ties
- Restricted Bundle
- Identification Ties
- Mil-Spec Ties

Catamount® Cable Ties are available in lengths from 4 in. to our exclusive 48 in. strap. Cable Ties will satisfy bundling requirements from 1/16 in. to 15 in. and loop tensile strengths from 18 to 175 pounds.

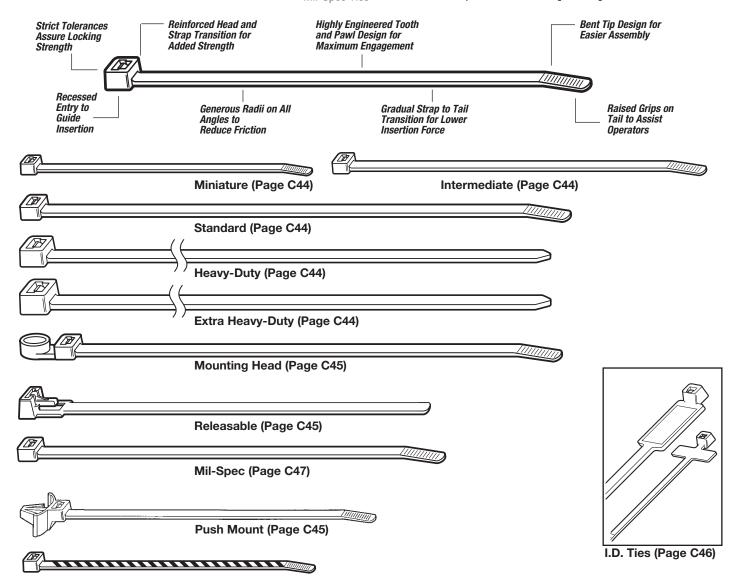
Cable Ties are stocked in materials and colours as listed. Contact your Regional Sales Office for availability in special colours.

Where applicable, Catamount® Cable Ties are UL Recognized, Mil-Spec Approved and/or QPL Listed.

State-of-the-art robotic and raw material handling equipment assures product and material integrity throughout the manufacturing process. Overall quality is achieved through statistical analysis and quality driven operator objectives.

Catamount® has attained Mil-Spec I-45208 quality ratings from a number of equipment manufacturers.

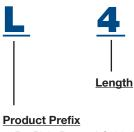
Catamount® products are sold through stocking T&B® Distributors.





Striped (Page C48)

Catalogue Number Construction



P - Plain Bagged Cable Ties

L - Cable Ties

18

Tensile Strength

18 lb. 30 lb.

40 lb.

50 lb. 120 lb.

175 lb.

250 lb.

Type of Product

Nylon 6/6 - Leave Blank

Heat Stabilized - HS

(Black and Natural Colour Only)

Fluorescent - FL

Mounting Head - MH

Pushmount - PM

Pushmount Releasable - PMR

Releasable - R

Restricted Bundle - TB

Identification - ID

Colour See Colour Table

Quantity

Q - 25 pack

L - 50 pack

C - 100 pack

D - 500 pack **M** - 1,000

pack

Material

Nylon

TZ - Fluoropolymer

PV - PVC

PE - Polyethylene

FR - Flame Retardant

TL - Teflon

750

Size / # .75"

Colour See Colour

Table

Quantity

Q - 25 pack

L - 50 pack

C - 100 pack

D - 500 pack

M - 1,000 pack

Product Prefix

MP - Mounting Pad

ID - Identification

S# - Strapping Thickness

MC - Mounting Cradle

PM - Push Mounts

SM - Screw Mounts N# - Plain-Edged Cable Clamps / Width

W# - Self-Aligning Cable Clamps / Dia.

UL - Adjustable Cable Clamps

GG - Gator Grip

FA - Flat Adhesive Clip

FS - Flat Screw Clip

FR - Flat Rubber Adhesive Clip

MS - Snap Mount

RA - Round Adhesive Clip

SR - Spiral Wrap

GS - Grommeting

GR - Extruded Grommeting

GRU - Extruded Grommeting Uncut

Colour Table

0 - Black

(Weather-Resistant)

1 – Brown

2 - Red

3 - Orange

4 - Yellow

5 - Green

6 – Blue

7 - Purple

8 - Grey

9 - Natural

11 - Fluorescent Pink

16 - Fluorescent Orange 17 - Fluorescent Yellow

18 - Fluorescent Green

20 - Fluorescent Blue

Property	ASTM	Test Condition	Units	Molded 6/6	Heat Stabilized	UV Black Nylon
Порску	Method	icst obligation	Onits	Nylon	Nylon	OV Black Hylon
Materials for Molded Assembly H	ardware					
Tensile Strength	D638	+23°C; 50% RH	kpsi	11.2	11.2	9.0
Elongation at Break	D638	+23°C; 50% RH	%	Z300	Z300	200
Yield Strength	D638	+23°C; 50% RH	kpsi	8.5	8.5	9.0
Shear Strength	D732	Dry As Molded (DAM)	kpsi	9.6	9.6	10.5
Deformation Under Load	D621	2,000 psi +50°C; DAM	%	1.4	1.4	1.2
IZOD Impact	D256	+23°C; 50% RH	ft. lb./in.	2.1	2.1	2.0
Tensile Impact Strength	D1822	+23°C; Long Specimen; DAM	ft. lb./in.2	240	240	N.R.
Melting Point	D789	Fisher-Johns	°F	491	491	491
Thermal Linear Expansion	D696	DAM	in./in./°F	4 x 10-5	4 x 10-5	N.R.
Thermal Conductivity	-	DAM Conche-Fitch	BTU - in/h . ft2 . °F	1.7	1.7	1.7
Brittleness Temperature	D746	50% RH	°F	-85	-85	-62
Oxygen Index	D2863	DAM 50% RH	%02	28 31	28 31	25 31
UL Flammability	UL 94	DAM 50% RH		V-2 V-2	V-2 V-2	V-2 V-2

- Material data as provided by our suppliers
- N.R. = Not Reported
- Tests conducted on 1/4 in. specimens

About Nylon...

Nylons possess an outstanding balance of properties combining strength, moderate stiffness, high service temperature and a high level of toughness. Nylon is particularly resistant to repeated impact, has a low co-efficient of friction and excellent abrasion resistance.

Nylon is resistant to fuels, lubricants and most chemicals, but is attacked by phenols, strong acids and oxidizing agents. Contact your Regional Sales Office for chemical data relative to your application.

Nylon is inherently susceptible to environ mental conditions. Catamount® Cable Ties are moisturized to optimum performance levels at machine-side and should be stored in cool dry areas out of direct sunlight. Cable Ties are packaged in plastic bags to contain moisture and should remain sealed until ready for use.

Sample	UL	Energy	Specific Optical	Density
Thickness (in.)	Flammability	Source	at Maximum Smoke Accumulation	at 2 Minutes
NBS Smoke	Generation for	6/6 Nylon		
1/16	94 V-2	Radiant (2.5 watts/sq cm)	13	0
1/8	94 V-2	Radiant Plus Flaming Gas Jets	26	1

Results as provided by National Bureau of Standards (NBS). Results may not be directly correlated with larger fires, such as burning buildings. Materials should be tested to your application.

	Minimum	Tempera	ture Index	Hot Wire	
Material		Electrical (°C)	Mechanical w/o Impact (°C)	Hot Wire Ignition (sec)	
Temperature Index fo	or Molded Nylon	S			
6/6 Nylon UV Black Nylon	0.580 0.120 0.240	1.25 1.25 1.25	85 85 85	15.0 35.0 35.0	
Heat Stabilized Nylon	0.580 0.120	1.30 1.30	105 110	11.0 20.0	

Temperature Index is the temperature at which the specific property will decrease to one-half its original value after 60,000 hours exposure at that temperature.



Catamount® Ties and Terminals fit the needs of general-purpose fastening and wire terminations. Installers quickly discover that Catamount® products offer durable and value-priced cable bundling for a variety of commercial and residential construction applications. Electricians can also take advantage of other benefits in stocking Catamount® products in their toolboxes, such as more terminals per bag in most popular sizes than leading comparable brands.

Catamount® Ties and Terminals are offered in a wide range of sizes, styles and colours and meet listing requirements for most electrical termination and fastening projects. A choice of matching tools are also offered to provide quick and reliable installations.

W

W.



Cat. No.	Length (in.)	Max. Bundle Dia. (in.)	Colour	Std. Pkg.
Miniature — Ser	ies 18			
L-4-18-9-C	4.0	5/8	Natural	
L-4-18-0-C	4.0	3/6	Black	
L-6-18-9-C		4.4/0	Natural	400
L-6-18-0-C	6.4	1-1/2	Black	100
L-8-18-9-C	0.0		Natural	
L-8-18-0-C	8.0	2	Black	

Bulk packages available. Contact your Regional Sales Office. Use QC-100, L-200, L-400-C or ERG-50 Installation Tools.



Cat. No.	Length (in.)	Max. Bundle Dia. (in.)	Colour	Std. Pkg.
Standard — Ser	ies 50			
L-5-50-9-C		_	Natural	
L-5-50-0-C	5.5	ı ı	Black	
L-7-50-9-C	7.5	1.0/4	Natural	
L-7-50-0-C	7.5	1-3/4	Black	100
L-11-50-9-C	11.1	3	Natural	100
L-11-50-0-C	11.1	3	Black	
L-14-50-9-C	141	4	Natural	
L-14-50-0-C	14.1	4	Black	

Bulk packages available. Contact your Regional Sales Office. Use QC-100, L-200, L-400-C or ERG-50 Installation Tools.



Cat. No.	Length (in.)	Max. Bundle Dia. (in.)	Colour	Std. Pkg.
Extra Heavy-Duty	/ — Series 1	75		
L-24-175-9-L	24.00	7.2	Natural	
L-24-175-0-L	24.00	1.2	Black	
L-34-175-9-L	34.0	10	Natural	
L-36-175-9-L	36.0	10-3/4	Natural	
L-36-175-0-L	30.0	10-3/4	Black	50
L-41-175-9-L	44.0	10	Natural	
L-41-175-0-L	41.0	12	Black	
L-48-175-9-L	48.0	15	Natural	
L-48-175-0-L	40.0	15	Black	

Use I 300-FR or FRG-120 Installation Tools



Cat. No.	Length (in.)	Max. Bundle Dia. (in.)	Colour	Std. Pkg.
Intermediate —	Series 30			
L-5-30-9-C	5.6	1-1/4	Natural	
L-5-30-0-C	0.0	1-1/4	Black	
L-8-40-9-C	8.5	2	Natural	
L-8-40-0-C	0.5	2	Black	100
L-11-40-9-C	11.5	2	Natural	100
L-11-40-0-C	11.5	3	Black	
L-14-40-9-C	14.5	4	Natural	
L-14-40-0-C	14.5	4	Black	

Bulk packages available. Contact your Regional Sales Office. Use OC-100. L-200. L-400-C or ERG-50 Installation Tools.



Cat. No.	Length (in.)	Max. Bundle Dia. (in.)	Colour	Std. Pkg.
Heavy-Duty — S	Series 120			
L-8-120-9-C	8.0	2	Natural	
L-8-120-0-C	0.0	2	Black	
L-11-120-9-C	11.1	3	Natural	100
L-11-120-0-C		3	Black	100
L-14-120-9-C	14.0	4	Natural	
L-14-120-0-C	14.2		Black	
L-18-120-9-L	40.0	4.7/0	Natural	
L-18-120-0-L	18.0	4-7/8	Black	
L-24-120-9-L	04.0	7	Natural	
L-24-120-0-L	24.2	7	Black	50
L-28-120-9-L	00.0		Natural	
L-28-120-0-L	28.0	8	Black	1

Use L-300C or ERG-120 Installation Tools.



Length		Cold 9	ur <u>C</u>
Tensile St	rength	Q	uantity
4 in. Len	ath. 1	8 lb	. Tens

Strength, Natural Colour, 100-Pack Quantity

0 – Black (UV Resistant)	5 – Green
1 – Brown	6 – Blue
2 – Red	7 – Purple

3 - Orange 8 - Grey

11 - Fluorescent Pink 16 - Fluorescent Orange 17 - Fluorescent Yellow

Al

A

18 - Fluorescent Green 4 - Yellow 9 - Natural 20 - Fluorescent Blue

Colour Table









Cat. No.	Length (in.)	Max. Bundle Dia. (in.)	Colour	Std. Pkg.						
Releasable Ties										
L-5-50R-0-C	5.90	1-1/4	Black							
L-8-50R-9-C	7.00	0	Natural							
L-8-50R-0-C	7.80	2	Black	100						
L-10-50R-9-C	11.07	0	Natural							
L-10-50R-0-C	11.27	3	Black							

Bulk packages available. Contact your Regional Sales Office.

71



Cat. No.	Length (in.)	Mounting Hole	Max. Panel Thickness	Max. Bundle Dia. (in.)	Colour	Std. Pkg.	
Push Mount Cable	e Ties						
L-5-50PM-0-C	5.80			1	Black		
L-7-50PM-9-C	9.20	0.250	0.105	1-3/4	Natural	100	
L-7-50PM-0-C	8.20	8.20			1-3/4	Black	

Bulk packages available. Contact your Regional Sales Office. Use QC-100, L-200 or L-400-C Installation Tools. Black shown.





Cat. No.	Length (in.)	Max. Bundle Dia. (in.)	Width (in.)	Min. Loop Tensile	Mounting Head Screw Size	Colour	Std. Pkg.								
Mounting Head Ties															
L-5-30MH-9-C	5.85	1-1/4	0.140		No. 8	Natural									
L-5-30MH-0-C	5.05	1-1/4	0.140	20	30	INU. O	Black								
L-7-50MH-9-C	7.50	1-3/4	0.185	30		Natural									
L-7-50MH-0-C	7.50	1-3/4	0.165		No. 10	Black									
L-11-50MH-9-C	11.10	3		107		Natural	100								
L-11-50MH-0-C	11.10	3	0.107			Black	100								
L-14-50MH-9-C	14.50		0.187	50		Natural									
L-14-50MH-0-C	14.50					Black									
L-14-120MH-9-C	14.05	4	4	4	4	4	4	4	4	4		100		Natural	
L-14-120MH-0-C	14.85		0.300	120	1/4 in.	Black									

Bulk packages available. Contact your Regional Sales Office. Use QC-100, L-200, L-400-C, ERG-120 or ERG-50 Installation Tools.

۹	c	7	V	١
٩	7	٨	٧	

Cat. No.	Length (in.)	Mounting Hole	Max. Panel Thickness	Max. Bundle Dia. (in.)	Colour	Std. Pkg.
Releasable Push M	ount Cable T	ies				
L-5-50PMR-9-C	5.80			1	Natural	
L-7-50PMR-9-C	9.20	0.250	0.105	1-3/4	Natural	100
L-7-50PMR-0-C	8.20			1-3/4	Black	

Bulk packages available. Contact your Regional Sales Office. Use QC-100, L-200 ou L-400-C Installation Tools.

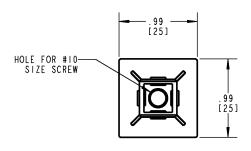


Catamount® Cable Ties



Cat. No.	Length (in.)	Max. Bundle Dia. (in.)	Colour	Std. Pkg.
Identification Tie	S			
L-7-50ID-9-C	7.875	1-3/4	Natural	100
L-4-18ID-9-C	4.0	3/4	Natural	100

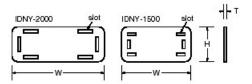
Bulk packages available. Contac your Regional Sales Office. Use QC-100, L-200, L-400-C or ERG-50 Installation Tools.



Cat. No.	Mount Method	Colour
Cable Tie Mounting B	ases	
3/4 in. Class		
MPNY-750-9-C	Synthetic Rubber Adhesive	Natural
MPNY-750-0-C	Synthetic Rubber Adhesive	Black
MPNY-750A-9-C	Acrylic Adhesive	Natural
MPNY-750A-0-C	Acrylic Adhesive	Black
MPNY-750S-9-C	Synthetic Rubber Adhesive	Natural
MPNY-750S-0-C	C/W #10 Center Bolt noie	Black
1 in. Class		
MPNY-1000-9-C	Synthetic Rubber Adhesive	Natural Nylon
MPNY-1000-0-C	Synthetic Rubber Adhesive	Black Nylon
MPNY-1000A-9-C	Acrylic Adhesive	Natural Nylon
MPNY-1000A-0-C	Acrylic Adhesive	Black Nylon
MPNY-1000S-9-C	Synthetic Rubber Adhesive	Natural Nylon
MPNY-1000S-0-C	c/w #10 Center Bolt Hole	Black Nylon

For use with 18-50 lb. Cable Ties.

- Mounting Surface should be cleaned with alcohol based (IPA) cleaner before application
- Acrylic Based may be repositioned initially. Allow 24–72 hours setup for maximum performance with Acrylic Based adhesives
- For Rubber Based, allow 15 minutes setup for maximum performance



						747	
Cat. No.	Width (in.)	Height (in.)	Slot Height (in.)	Slot Width (in.)	Colour	Std. Pkg.	
Identification Tags							
IDNY-1500-9-M	1.5	0.745	0.090	0.200	Natural	100	
IDNY-2000-9-M	2.0	0.745	0.113	0.336	Natural	100	

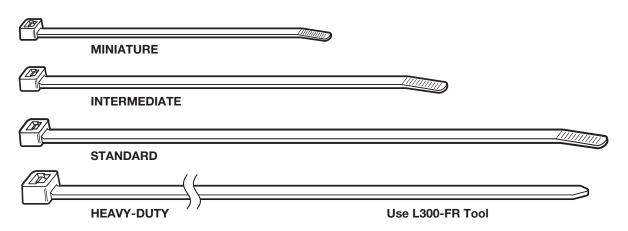
- 3/4 in. and 1 in. mounts for use with 18# through 50# tensile cable ties
- Supplied on rubber-based or acrylic closed cell foam adhesive or with no adhesive for #10 screw mount applications
- Available in Natural Nylon 6/6 and Black Nylon 6/6
- UL Flammability 94 V-2 (clip)





Catamount® Military Specification Ties

The following cable ties meet the stringent requirements of military specifications. To locate ties that meet a particular specification, refer to the chart below.



Cat. No.		Mil-Spec	Material	ID Code	Tool Setting	Std. Pkg.	Bulk Pkg.
Mil-Spec Cable T	ies						
L-14-50-9-C	L-14-50-9-D	MS-3367-2-9	Natural Nylon	STD	6 to 8	100	500
L-14-50-0-C	L-14-50-0-D	MS-3367-2-0	UV Black Nylon	STD	6 to 8	100	500
L-14-120-9-C	-	MS-3367-3-9	Natural Nylon	HVY	5 to 8	100	_
L-14-120-0-C	_	MS-3367-3-0	UV Black Nylon	STD	6 to 8	100	_
L-4-18-9-C	_	MS-3367-4-9	Natural Nylon	MIN	1 to 3	100	_
L-4-18-0-C	-	MS-3367-4-0	UV Black Nylon	MIN	1 to 3	100	_
L-5-30-9-C	-	MS-3367-5-9	Natural Nylon	INT	3 to 5	100	_
L-5-30-0-C	_	MS-3367-5-0	UV Black Nylon	INT	3 to 5	100	_
L-11-50-9-C	L-11-50-9-D	MS-3367-7-9	Natural Nylon	STD	6 to 8	100	500
L-11-50-0-C	L-11-50-0-D	MS-3367-7-0	UV Black Nylon	STD	6 to 8	100	500
L-28-120-9-L	-	MS-3367-6-9	Natural Nylon	HVY	5 to 8	50	_
L-28-120-0-L	-	MS-3367-6-0	UV Black Nylon	HVY	5 to 8	50	_

- Use L-200, L-400-C or ERG-297 Installation Tools
- Catamount® FSCM 54664 QPL Listed

To assure that military labeling requirements are met when ordering MIL-SPEC Cable Ties, please reference the desired MS number when ordering.

Sample Catalogue Order:

<u>L 4 18 9 C</u> = Natural Colour Type

Colour Table

0 - Black (Outdoor) 5 – Green

6 - Blue

11 - Fluorescent Pink 16 - Fluorescent Orange

1 - Brown 2 – Red

7 – Purple

3 - Orange

8 – Grey

17 - Fluorescent Yellow 18 - Fluorescent Green

4 - Yellow



9 - Natural

20 - Fluorescent Blue





- Striped ties are used to identify wire bundles promarily for P.I.C. and station cable binder marking
- Telecom applications

	T:-	04-1	Diam	neter	Le	ngth	W	/idth	Loop T	ensile	01-1
Cat. No.	Tie Colour	Stripe Colour	(in.)	(mm)	(in.)	(mm)	(in.)	(mm)	lb.	kg	Std. Pkg.
Striped Ties											
L-4-18-1/10-L		White									
L-4-18-1/2-L		Red									
L-4-18-1/0-L	Brown	Black									
L-4-18-1/4-L		Yellow									
L-4-18-1/7-L		Purple									
L-4-18-3/10-L	White										
L-4-18-3/2-L		Red				102	0.100	3		8.2	
L-4-18-3/0-L	Orange	Black			2 - 16 4.0						
L-4-18-3/4-L		Yellow									
L-4-18-3/7-L		Purple									
L-4-18-5/10-L		White									50
L-4-18-5/2-L		Red							18		
L-4-18-5/0-L	Green	Black	1/16 - 7/8	2 - 16							
L-4-18-5/4-L		Yellow									
L-4-18-5/7-L		Purple									
L-4-18-6/10-L		White									
L-4-18-6/2-L		Red									
L-4-18-6/0-L	Blue	Black									
L-4-18-6/4-L		Yellow									
L-4-18-6/7-L		Purple									
L-4-18-8/10-L		White									
L-4-18-8/2-L		Red									
L-4-18-8/0-L	Grey	Black									
L-4-18-8/4-L		Yellow									
L-4-18-8/7-L		Purple									

Also available in bulk packages of 1,000. Use QC-100, L-200, L-400-C, or ERG50 Installation Tools.

Consult your Regional Sales Office for availability and colours.

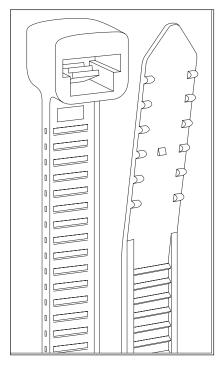






Ty-Fast®

From one end to the other, T&B® Cable Ties fit the needs of OEMs



- The integrally formed nylon pawl combines low insertion and high locking strength
- A rounded, low-profile head makes for less snags
- Tails have an improved two-sided finger grip design that helps the operator grasp and pull ties snug
- "Sure Grip" tab keeps the tail from popping out while being threaded, then holds it securely for final tightening by hand or tool
- Quick, easy pull through increases productivity, reduces operator fatigue

Designed with OEMs in mind, this new series of competitively priced T&B® cable ties holds downcosts and speeds up cable fastening. Our all-nylon design lowers installation costs and provides features to ease fastening for harness fabrication and wire bundling in the manufacturing environment.

 $T\&B^{\otimes}$ cable ties are made of nylon 6/6 and perform well in most applications in temperatures ranging from -40°C to 85°C. The smooth edges are designed to prevent damage to wire insulation, reducing the opportunity for shorting, and tails are "turned up" for fast assembly. $T\&B^{\otimes}$ cable ties come in natural or outdoor weatherable black, and custom colours and options are available.

T&B® cable ties may be fastened with standard Thomas & Betts tying tools. All your favorite Ty-Rap® mounting bases and accessories may be used with T&B® cable ties. For harsh industrial environments, use our "grip of steel®" Ty-Rap® cable ties with the unique stainless steel barb. Ty-Rap® and T&B® cable ties combine to offer the most complete package of cable ties and accessories for the fastening market.

T&B® cable ties come in large poly bags for convenient inventory and easy access at the manufacturing site. Call your local Thomas & Betts distributor today and find out how well T&B® cable ties can fit your needs, from one end to the other.

Cat. No.	Min. Tensile Strength (in./lb.)	Military Standard Part No.	Tie Length (in.)	Max. Bundle Diameter (in.)	Width (in.)	Std. Pkg. (pieces)
T&B® Cable Ties						
TY075-18	18	MS3367-4	3.60	0.75	0.095	1,000
TY125-18	18	-	5.34	1.25	0.095	1,000
TY125-40	40	MS3367-5	5.60	1.25	0.140	1,000
TY200-18	18	_	7.75	2.00	0.095	1,000
TY200-40	40	_	8.00	2.00	0.140	1,000
TY200-120	120	_	8.63	2.00	0.299	500
TY300-40	40	_	11.40	3.00	0.140	1,000
TY175-50	50	MS3367-1	7.30	1.75	0.184	1,000
TY300-50	50	MS3367-7	11.40	3.00	0.184	1,000
TY400-50	50	MS3367-2	14.30	4.00	0.184	1,000
TY400-120	120	MS3367-3	14.30	4.00	0.301	500

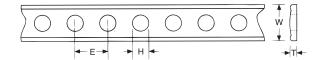
Add suffix (-20) for cosmetic black, non-weatherable material.

Cat. No.	Min. Tensile Strength (in./lb.)	Military Standard Part No.	Tie Length (in.)	Max. Bundle Diameter (in.)	Width (in.)	Std. Pkg. (pieces)
Outdoor Weatherable	(black)					
TY075-18X	18	-	3.60	0.75	0.095	1,000
TY125-18X	18	_	5.34	1.25	0.095	1,000
TY125-40X	40	_	5.60	1.25	0.140	1,000
TY200-18X	18	-	7.75	2.00	0.095	1,000
TY200-40X	40	_	8.00	2.00	0.140	1,000
TY200-120X	120	_	8.63	2.00	0.299	500
TY300-40X	40	-	11.40	3.00	0.140	1,000
TY175-50X	50	_	7.30	1.75	0.184	1,000
TY300-50X	50	_	11.40	3.00	0.184	1,000
TY400-50X	50	-	14.30	4.00	0.184	1,000
TY400-120X	120	_	14.30	4.00	0.301	500





- Extruded in 5 widths with 8 mounting hole diameters for use with a variety of standard and custom fasteners
- Extrusion grade Black Nylon
- Hole spacing allows for greater flexibility in meeting bundle diameter requirements
- Strapping provides a wide range of tensile strengths depending on mounting method (S2NY-096-0 tested at 50 lb. with BTNY-096)
- Non-Conductive, Non Corrosive; resistant to fuels, lubricants and most chemicals




	Widt	th - W	Thick	ness - T	Hol	le - H	Spaci	ing - E	
Cat. No.	(in.)	(mm)	(in.)	(mm)	(in.)	(mm)	(in.)	(mm)	Quantity
Strapping									
S2NY-096-0-C	0.281	7.13	0.32	0.813	0.096	2.44	0.187	4.75	
S4NY-128-0-C					0.128	3.25	0.312	7.92	
S4NY-140-0-C	0.375	9.52	0.40	1.02	0.140	3.56	0.312	7.92	
S4NY-167-0-C					0.167	4.24	0.312	7.92	
S6NY-000-0-C					N/A	N/A	N/A	N/A	
S6NY-167-0-C	0.500	12.70	0.60	1.52	0.167	4.24	0.390	9.90	
S6NY-203-0-C	0.500	12.70	0.00	1.02	0.203	5.16	0.390	9.90	
S6NY-203X-0-C					0.203	5.16	0.281	7.14	100 foot rolls
S7NY-265-0-C					0.265	6.73	0.500	12.70	
S7NY-265X-0-C	0.625	15.87			0.265 6.73 0.375	9.52			
S7NY-281-0-C					0.281	7.14		12.70	
S9NY-000-0-C			0.70	1.78	N/A	N/A	N/A	N/A	
S9NY-203-0-C	0.875	22.22			0.203	5.16	0.500	12.70	
S9NY-265-0-C	0.875	22.22			0.265	6.73	0.500	12.70	
S9NY-390-0-C					0.390	9.90	0.625	15.87	

Cat. No.	Strap-Tite Buckle	Mounting Tab	Mounting Cradle	Stud Buttons	Machine Screw
Strapping Accessories Refere	nce				
S2NY-096-0-C					#2
S4NY-128-0-C		NI/A		N/A	#5
S4NY-140-0-C	N/A	N/A			#6
S4NY-167-0-C	N/A			BTNY-167-0-D	#8
S6NY-000-0-C					N/A
S6NY-167-0-C	B6NY-203-0-D	MCNV OCE O D		N/A	#8
S6NY-203-0-C		M6NY-265-0-D	N/A	N/A	#10
S6NY-203X-0-C			IN/A		#10
S7NY-265-0-C	B7NY-265-0-D			DTNV QCE O D	1/4
S7NY-265X-0-C	D/N1-200-U-D	M7NY-328-0-D		BTNY-265-0-D	1/4
S7NY-281-0-C				N/A	1/4
S9NY-203-0-C	N/A			N/A	#10
S9NY-265-0-C	N/A	N/A		BTNY-265-0-D	1/4
S9NY-390-0-C				N/A	3/8







Double Loop Cable Ties

One Tie, Two Loops

Double Loop Cable Ties allow the parallel routing of two bundles of cable with one single cable tie. The unique design loops itself twice through the head of the tie in separate latching pawls. Applications include appliance manufacturers, automotive, aerospace, data communications, and electrical equipment manufacturers.

Advantages

- Manufactured of natural colour nylon 6/6 material
- Temperature range of -40°C to 85°C (-76°F to 185°F)
- UL 94 V-2 flammability rating
- Halogen and silicone-free to meet your application needs
- The integrally formed pawl combines low insertion and high locking strength
- A rounded, low profile head makes for less snags
- Tails have improved two sided finger grip design that helps the operator grasp and pull ties snug
- · Quick and easy pull through increases productivity, reduces operator fatigue

	Le	ngth	W	idth	Bundle Dian	neter Range	Tensile Strength	Installation	Std.
Cat. No.	(in.)	(mm)	(in.)	(mm)	Loop 1 (in./mm)	Loop 2 (in./mm)	(lb./N)	Tooling for all sizes	Pkg.
Double Loop Cable Ties									
TB-50RLDH	7.8	198.12			0.1 - 1.8 / 2.54 - 45.72	0.1 - 1.7 / 2.54 - 43.18			
TB-12-50RLDH	11.8	299.72	0.19	4.83	0.1 - 2.8 / 2.54 - 71.12	0.1 - 2.7 / 2.54 - 68.58	50/222.4	ERG50	1,000
TB-15-50RLDH	14.6	370.84			0.1 - 3.9 / 2.54 - 99.06	0.1 - 3.8 / 2.54 - 96.52			



Low profile contoured head compared with the profile of the traditional T&B® Cable Tie.

Low-Profile Cable Ties

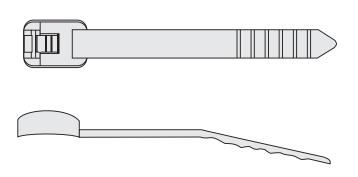
This fastener design from Thomas & Betts is ideal for use where precision bundling is required and clearance is a necessity. A unique saddle back design curves to form a snug fit around the bundle, and allows for easy pull-through in bulkheads and any other tight spaces. Our contoured head eliminates snagging and sharp edges are reduced by our safe-guard walls.

Features

- Low-profile, contoured head reduces clearance required for the bundle and enhances the appearance of your harness
- The safe-guard wall eliminates exposure to sharp edges
- The saddle back fits snug against the contour of the wiring harness
- · Sizes and colours available to accommodate varying requirements
- · High-quality nylon strength

	Bundle Ra	ange Dia.	Tie	Length	Strap	Width	Strap	Thick	Tensile	Strength	Std.	Bulk
Cat. No.	(in.)	(mm)	(in.)	(mm)	(in.)	(mm)	(in.)	(mm)	lb.	kg	Pkg.	Pkg.
Cable Ties Ordering	Information											
SF100-18	0.125 - 1.00	3.17 - 25.4	4.65	118.11								
SF150-18	0.125 - 1.50	3.17 - 38.1	6.45	163.83	0.95	2.41	0.043	1.09	18	8.16		
SF200-18	0.125 - 2.00	3.17 - 50.8	8.10	205.74								
SF175-50	0.187 - 1.75	4.74 - 44.4	7.70	195.58			0.48	1.21			100	1,000
SF300-50	0.187 - 3.00	4.74 - 76.2	11.33	287.78	0.187	4.74	0.50	4.00	50	22.68		
SF400-50	0.187 - 4.00	4.74 - 101.6	14.53	369.06			0.52	1.32				
SF600-120	0.375 - 6.00	9.52 - 152.4	21.00	533.40	0.300	7.62	0.75	1.90	120	54.43		
ERG120		Application tool for 50 lb. to 120 lb. tensile strength										
ERG50				Applica	tion tool for 18	3 lb. to 50 lb. to	ensile strength	1				

Material: Natural Nylon 6/6 in accordance with ASTM D4066 PA111. Also available in black outdoor weatherable (suffix "-X"). Dimensions: Designed according to military standards (MS3367) except for the head length, which is slightly larger than MIL spec. Packaging: Standard package is 100 pieces.



Colour	Suffix No.
How to Order Colour Cable Ties	
Black (outdoor)	Х
Brown	1
Red	2
Orange	3
Yellow	4
Green	5
Blue	6
Purple	7
Grey	8
White	9

Packaged for handling convenience.

Natural nylon is standard. For coloured cable ties in-line fasteners add

the following suffix numbers to catalogue numbers.

Example: **SF175-50-2** (Red)

For Distributor Packs (100), add suffix "-100".

Example: **SF175-50-100**

(Consult your Regional Sales Office for ordering information)







Ski-Badge Holder Cable Ties







Badge Holder

The ticket fastener that won't leave you out in the cold.

Thomas & Betts offers ski resorts a convenient, low-cost, quick, and safe alternative to the metal wire clip currently used to attach ski lift tickets to skiers' clothing.

T&B Cable Ties® offer these prominent advantages:

- Designed specifically for lift ticket attachment to prevent damage to skiers' clothing
- Incorporates a loop diameter restriction device that forms the proper sized 1-1/4 inch loop required to hold the lift ticket in place and lay flat on the skier
- Prevents the tie from being over-tightened and damaging the lift ticket
- May also serve to aid the skier in zipping their coat by extending the zipper length
- The Badge Holder is tamper resistant and smooth up to the restriction point to keep it from being shared or reused by other skiers
- The smooth body eliminates the notch sensitivity issue inherent to all-nylon cable ties
- The Badge Holder is designed with a flexible short round tail, safely eliminating sharp metal
- Affordable at just pennies per fastener!

The Badge Holder comes in 9 different colours to match the resort's colour schemes and is made of high quality Nylon 6/6 material to withstand cold temperatures. It is 5 inches long and has a sturdy 30 lb. tensile strength rating. Badge Holders may also be heat stamped with additional identification, such as the resort's name or web site.

When the snow starts, Badge Holders will be ready to keep things snug, all the way down the mountain!

Cat. No.	Description	Qty.	UPC
Badge Holder Order	ing Information		
SJ-5-30SKI-9-M	Ticket Fastener	1,000/bag	78621017017

Natural nylon colour. Please consult your Regional Sales Office for ordering and availability of colours and heat-stamping.

Dimensions: 5 in. Construction: Nylon 6/6 Max. Tensile Strength: 30 lb.

— 5 in. ————









Choose from adhesive-backed, epoxy or screw mounting bases!

- · Available in a variety of materials for both indoor and outdoor use
- One-piece molding no lost parts
- Adhesive-backed with pressure-sensitive adhesive tape (where applicable)



Std. Pkg.	Bulk Pkg.	Mounting	Max. Tie	Ler	igth	W	idth	Material	Std.	Bulk
Cat. No.	Cat. No.	Method	Width Accom.	(in.)	(mm)	(in.)	(mm)	Material	Pkg.	Pkg.
Two-Way Adl	hesive Mounting B	Bases								
TC5342A	TC342A	SRA* Adhesive						Nylon 6/6	100	
_	TC342A-X	Sha Autesive						Weatherable Nylon		
_	TC342	TC2PA					3 28.58	Nylon 6/6		
_	TC342X	TUZFA	0.19	1.13	28.58	1.13		Weatherable Nylon		1,000
_	TC342A-FR	SRA* Adhesive						Flame-Retardant Nylon	_	
-	TC342AH-TFR	Acrylic Adhesive						Black High-Temp Flame-Retardant Nylon		

Select the Four-way configuration you need!

Temperature Rating: 0°C to 66°C (32°F to 150°F) *Synthetic Rubber Adhesive

- Eliminates errors in premounting the base with respect to its orientation to wire bundle direction
- Convenient way to mount wire bundles at cross-over points two optional mounting holes included

Temperature Rating: 0°C to 66°C (32°F to 150°F) Temperature Storage: 0°C to 48°C (32°F to 120°F) *Synthetic Rubber Adhesive



Std. Pkg.	Bulk Pkg.	Mounting	Max. Tie	Lei	ngth	W	idth	Material	Std.	Bulk
Cat. No.	Cat. No.	Method	Width Accom.	(in.)	(mm)	(in.)	(mm)	Material	Pkg.	Pkg.
4-Way Adhesive N	Nounting Base		710001111							
TC5345A	TC345A							Nylon 6/6	100	
_	TC345AFR	SRA* Adhesive						Flame-Retardant Nylon	_	
TC5345AX	TC345AX		0.19	1.13	28.58	1.13	28.58	Weatherable Nylon	100	1,000
TC5345AHTFR	TC345AHTFR	Acrylic Adhesive	0.10	1.10	20.00	1.10	20.00	Black High-Temp Flame-Retardant Nylon	100	1,000
-	TC345	TC2PA/Screws						Nylon 6/6	-	
4-Way Mini Base										
TC050X050A-C	TC050X050A		0.10	0.5	12.70	0.5	12.70	Nylon 6/6		
TC050X050AX-C	TC050X050AX	SRA* Adhesive	0.10	0.5	12.70	0.5	12.70	Weatherable Nylon		
TC5344A	TC344A	Sha Auresive						Nylon 6/6	100	1,000
TC5344AX	TC344AX		0.14	0.75	19.05	0.75	19.05	Weatherable Nylon		
TC5344	TC344	Screw Mount						Nylon 6/6		
Large 4-Way Bas	e**									
TC150X150L	TC150X150	Screw Mount						N. I 0/0		
TC150X150A-L	TC150150A	004* 4.11	0.19	1.5	38.10	1.5	38.10	Nylon 6/6		
TC150X150AX-L	TC150X150AX	SRA* Adhesive						Weatherable Nylon	50	
TC200X200-L	TC200X200	Screw Mount						Notes C/C		500
TC200X200A-L	TC200X200A	CDA* Adla adica	0.30					Nylon 6/6		500
_	TC200X200AX	SRA* Adhesive		2.0	50.80	2.0	50.80	Weatherable Nylon		
_	TC368	Screw Mount	0.75					N. I 0/0	_	
_	TC368A	SRA* Adhesive	0.75					Nylon 6/6		

^{&#}x27; UR not applicable

Great versatility!

- Accommodates the entire line of standard cable ties
- 4-way base for cable ties up to .184" maximum width and a two-way base for ties up to .301" maximum width
- It may also be mounted with #8 size screw (2 holes)

Temperature Rating: 0°C to 66°C (32°F to 150°F) *Synthetic Rubber Adhesive

Std. Pkg.	Bulk Pkg.	Mounting	Max. Tie	Ler	ngth	W	idth	Material	Std.	Bulk
Cat. No.	Cat. No.	Method	Width Accom.	(in.)	(mm)	(in.)	(mm)	Materiai	Pkg.	Pkg.
Two- and Fo	ur-Way Adhesive	Mounting Base								
TC5347A	TC347A	SRA* Adhesive						Nylon 6/6	100	1,000
TC5347AX	_	SKA Auriesive						Weatherable Nylon	100	_
_	TC347							Nylon 6/6		
_	TC347FR		0.30	0.30 1.13 28.58 1.13 28.58 Flame-Retardant Weatherable Nylon Radiation Resistant Fluoropolymer	28.58	1.13	28.58	Flame-Retardant		1,000
_	TC347X	TC2PA Screws						Weatherable Nylon	_	
_	TCZ347						1,000			







Natural nylon colour. Temperature Rating: 0°C to 66°C (32°F to 150°F). *Synthetic Rubber Adhesive.

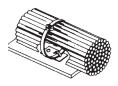
Great for securing cables!

- Provides a fast and convenient method of securing bundles
- Single-piece design offers reduced installation time and maximized inventory control
- Integral top cover incorporates a unique ratchet design that is fully adjustable and releasable
- Available in a pressure-sensitive adhesive or screw mount design

OLI DI	Std Dka Pulk Dka		Maximum		Clampir	g Area		Std.	Dulle	
Std. Pkg. Cat. No.	Bulk Pkg. Cat. No.	Base Style	Height (in.)	Min. (in.)	Min. (mm)	Max. (in.)	Max. (mm)	Pkg.	Bulk Pkg.	
One-Piece Mounting Clamp										
TC5349A-TB	TC349A-TB	SRA* Adhesive	0.57	0.18 x 0.24	4.57 x 6.10	0.35 x 0.24	0.89 x 6.10	100	1.000	
TC5350A-TB	TC350A-TB	Sha Auriesive	0.89	0.20 x 0.59	5.08 x 14.99	0.45 x 0.59	11.43 x 14.99	100	1,000	

Great for securing cables!

Temperature Rating: 0°C to 66°C (32°F to 150°F). *650-41349 has two holes for mounting.





		May Tie Width	Max. Tie	Length	W	idth				
Cat. No.	Mounting Method	Max. Tie Width Accom.	(in.)	(mm)	(in.)	(mm)	Material	Pkg.		
Aluminum Mounting Plates										
TC105	TC2PA/Screws		1.00	25.40	0.50	12.70				
TC824-TB	TC2PA	0.19	1.00	04.00	0.00	0.05	Aluminum	1,000		
650-41349*	TC2PA/Screws		1.38	34.93	0.38	9.65				



Super strong adhesive!

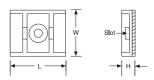
Cat. No.	Mounting Method	Pkg.
Mounting Base Ad	lhesive	
TC2PA	Consists of one tube each, adhesive and activator	1





Accepts cable ties up to 50-lb. (222 N) tensile strength (miniature through standard)!

- · Supplied on closed cell foam with synthetic rubber-based adhesive
- Use #6 self-tapping screw for added strength if desired

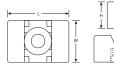


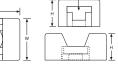
Std. Pkg.			Mounting	He	ight	Len	igth	W	idth	Slot I	Height	Slot \	Nidth	Std.	Bulk
Cat. No.	Cat. No.	Material	Method	(in.)	(mm)	(in.)	(mm)	(in.)	(mm)	(in.)	(mm)	(in.)	(mm)	Pkg.	Pkg.
Adhesive Mounting Cradle															
MCNY-1250-9-C	MCNY-1250-9-D	Natural Nylon 6/6	SRA* Adhesive	0.285	7.24	1.250	31.75	1.000	25.4	0.090	2.29	0.300	7.62	100	50



Fluoropolymer available for harsh environments!

- SMNY-001 accepts cable ties to 50 lbs. (222 N) tensile (miniature through standard)
- SMNY-002 accepts cable ties to 120 lbs. (533 N) tensile (miniature through heavy-duty)
- Use #4, #6, #8, or #10 machine screw (as referenced)

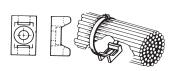




Std. Pkg.	Matarial	Mounting	He	ight	Length		Width		Slot Height		Slot Width		Std.
Cat. No.	Material	Method	(in.)	(mm)	(in.)	(mm)	(in.)	(mm)	(in.)	(mm)	(in.)	(mm)	Pkg.
Screw Mount													
SMNY-000-9-D	Natural Nylon 6/6	#4 Screw	0.27	6.86	0.57	14.48	0.34	8.64	0.07	1.78	0.12	3.10	500
SMNY-001-0-D	Heat-Stabilized Black Nylon	#6,#8 Screw	0.28	7.11	0.60	15.24	0.39	9.77	0.06	1.52	0.20	5.08	500

SMNY series for use in temperatures ranging from -40°C to 105°C (-40°F to 221°F).





This mounting base provides a saddle for the wire run. Ty-Rap® tie is threaded under bundle and tied in usual manner.

NOTE: For additional materials, refer to Regional Sales Office.



Std. Pkg.	Bulk Pkg.	Mounting	Maximum Tie Width	Wi	dth	Le	ngth	Std.	Bulk
Cat. No.	Cat. No.	Cat. No. Method	Accom. (in.)	(in.)	(mm)	(in.)	(mm)	Pkg.	Pkg.
Saddle Support Base									
_	TC140	#4 Pan Head	0.091	0.344	8.74	0.563	14.30	-	
TC5141	TC141*	#6 Pan Head	0.190	0.439	11.15	0.672	17.07	100	500
TC5142	TC142	#10 Pan Head	0.301	0.563	14.30	0.922	23.42	100	

^{*} Add suffix FR for flame-retardant material (TC141 only). Natural nylon colour.







These nylon mounting strips for parallel installation of wire bundles can accommodate up to six closely spaced bundles.





	Mounting	Maximum Tie Width	Wi	dth	Lei	ngth	Capacity	Mil. Std. Part	Std.
Cat. No.	Method	Accom. (in.)	(in.)	(mm)	(in.)	(mm)	(Bundles)	No.	Pkg.
Multiple-Bundle	Mounting Strips								
TC1101					1.75	44.45	1	MS3339-1	
TC1102					3.00	76.20	2	MS3339-2	
TC1103		0.190	0.50	12.70	4.25	107.95	3	MS3339-3	
TC1104					5.50	139.70	4	MS3339-4	
TC1105					6.75	171.45	5	MS3339-5	
TC1112	#6 Screws				9.60	243.84	6	MS3339-11	100
TC1113					2.10	53.34	1	MS3339-6	
TC1114		0.301	0.63	15.88	3.60	91.44	2	MS3339-7	
TC1115		0.301	0.03	13.00	5.10	129.54	3	MS3339-8	
TC1116					6.60	167.64	4	MS3339-9	
TC1117					8.10	205.74	5	MS3339-10	

Natural nylon colour.

For use in temperatures ranging from -40°C to 85°C (-40°F to 185°F).

Provides a mounting range for bundles from 1/4 in. through 4 in. in diameter!





Std. Pkg. Cat. No. Bulk Pkg. Cat. No.	Mounting	Maxin Tie Width				Le	ngth	Std.	Bulk	
	Cat. No.	Method	(in.)	(mm)	(in.)	(mm)	(in.)	(mm)	Pkg.	Pkg.
Single-Bun	dle Mounting B	ase								
-	TC101	#10 Screws	0.190	4.83	0.500	12.7	2.00	50.80	_	1,000
TC503	TC103	1/4 in. Screws	0.301	7.65	0.625	15.88	3.08	78.23	100	500

The TC101 and TC103 nylon bases provide a mounting range for bundles from 1/4 in. through 4 in. in diameter.

One mounting hole is slotted to permit adjustment of the bundle position up to the time of actual bundle installation.

Natural nylon colour.

For use in temperatures ranging from -40°C to 85°C (-40°F to 185°F).



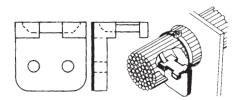


Cat. No.	Mounting	Tie Width Accom.		Length		Max. Width		Std.			
	Hole Size	(in.)	(mm)	(in.)	(mm)	(in.)	(mm)	Pkg.			
Ty-Rap® Mounting Blocks											
TC115-TB	#10	0.190	4.83	1.00	25.40	0.47	11.91	1,000			

Mounting blocks permit vertical stacking and can be used in any direction. Natural nylon colour.







Meets military specs as a support in bulkheads and walls!



Cat. No.	Tie Widtl	n Accom.	Len	gth	Max.	Std.					
	(in.)	(mm)	(in.)	(mm)	(in.)	(mm)	Pkg.				
Right-Angle Bundle Support											
TC109	0.190	4.83	0.44	11.13	0.56	14.30	200				
TC106	0.30	7.62	1.00	25.40	1.00	25.40	1,000				

This style meets Military Specification requirements as a support at holes in bulkheads and walls. (MS3341) Natural nylon colour.

For use in temperatures ranging from -40°C to 85°C (-40°F to 185°F).



Mount bundles on either side!



Cat. No.	Max.Tie Wi	dth Accom.	Len	gth	Wie	Std. Pkg.					
	(in.)	(mm)	(in.)	(mm)	(in.)	(mm)	i ky.				
Ty-Rap® Stand-Off Brackets											
TC375			0.75	10.05	0.05	00.71					
TC375X (Weatherable)	0.190	4.83	0.75	19.05	3.65	92.71	100				
TC376			0.67	17.01	1.75	44.45					

These brackets permit bundles to be mounted on either side. They also serve as means to raise bundles off the surface.

For use in temperatures ranging from -40°C to 85°C (-40°F to 185°F).

Weatherable nylon is black.



Weather-resistant and transparent!



- Transparent Colour and texture of siding shows through
- Material Weather-resistant grade polycarbonate
- Designed to accommodate PITTSBURG INTERLOCK metal siding
- Accommodates wires both vertically and/or horizontally
- Provision for utilizing Ty-Rap® cable ties to secure large diameter bundles



Installs in-line with the wire bundle!



Cat. No.	Mounting Method	Width A	ccom.	Max. Ti	e Width	Le	Std.	
out no.		(in.)	(mm)	(in.)	(mm)	(in.)	(mm)	Pkg.
In-Line Mounting Base								
TC815-TB	#10 Screws	0.30	7.62	0.75	19.05	1.13	28.58	1,000

A standard 2-hole base that installs in-line with the wire bundle that conceals it. Natural nylon colour.







• Simply slip Ty-Rap® cable tie under slot in fastened mount, and attach bundle



Std. Pkg.	Bulk Pkg.	Mounting	Maximum Tie Width	Wi	dth	Le	ngth	Std.	Bulk
Cat. No.	Cat. No.	Method	Accom. (in.)	(in.)	(mm)	(in.)	(mm)	Pkg.	Pkg.
Low-Profile T	wo-Way Miniat	ure Mounting Base	es						
TC502	TC102	#8 screw	0.19	0.50	12.70	0.75	19.05	100	
_	TC104	#5 screw	0.09	0.22	8.03	0.41	10.31	_	
_	TC804-TB	#2 screw	0.09	0.32	6.03	0.41	10.31	_	1.000
_	TC112-TB	#8 screw	0.19					_	1,000
_	TC812-TB	#10 screw	0.19 0.19	0.38	9.53	0.75	19.05	_	
_	TC814-TB	#5 screw	0.19					-	

Threaded insert permits screw to come from outside of mounting surface. Natural nylon colour.

For use in temperatures ranging from -40°C to 85°C (-40°F to 185°F).





Cat. No.	Mounting	Max. Tie Material Width Accom.	Wi	dth	Le	ngth	Std.	
out. No.	Method	Material		(in.)	(mm)	(in.)	(mm)	Pkg.
Miniature Ba	ase							
TC817-TB	TC2PA	Nylon 6/6	0.19	0.44	11.10	0.44	11.10	1,000

Natural nylon colour.

For use in temperatures ranging from -40°C to 85°C (-40°F to 185°F).



Handles ties installed in either direction

Std. Pkg.	Bulk Pkg	Mounting	Maximum Tie Width	Wi	dth	Le	ngth	Std.	Bulk	
Cat. No.	Cat. No.	Method	Accom. (in.)	(in.)	(mm)	(in.)	(mm)	Pkg.	Pkg.	
Low-Profile F	our-Way Moun	ting Base								
_	TC826-TB	#8 screw	0.19	0.50	12.70	1.00	25.40	-	1.000	
TC5828	TC828-TB	#8 screw	0.19	0.39	9.91	0.88 22.23		100	1,000	

The TC826-TB mounting base can be used to tie bundles running parallel or perpendicular to length of base. The TC828-TB mounting plate also handles ties installed in either direction and is somewhat smaller than TC826. Natural nylon colour. For use in temperatures ranging from -40°C to 85°C (-40°F to 185°F).







- Mount with #6 or #8 screws
- Available in natural nylon 6/6



Cat. No.	ŀ	4		L		W	Sid	ot W	Mount	Std.
Cat. NO.	(in.) (mm)		(in.) (mm)		(in.) (mm)		(in.)	(mm)	SCR	Pkg.
Four-Way Mount										
SMNY-220-9-D	0.23	5.84	0.95	25.13	0.50	12.70	0.22	5.59	#6, #8	500

Natural nylon colour.

For use in temperatures ranging from -40°C to 85°C (-40°F to 185°F).

Firmly locks into position when projecting pin is pushed into the mounting hole





								<u> </u>
Cat. No.	Mounting	Maximum Tie Width	Wie	dth	Le	ngth	Material	Std.
Gat. NO.	Hole Size	Accom. (in.)	(in.)	(mm)	(in.)	(mm)	iviaterial	Pkg.
Self-Riveting	Base							
TC116-TB	0.140						Nylon 6/6 (Red)	
TC116-0	0.146	0.190	0.5	12.7	0.75	10.05	Nylon 6/6 (Black)	1.000
TC118-TB	0.169	0.190	0.5		0.75	19.05	Nylon 6/6 (Blue)	1,000
TC120	0.196						Nylon 6/6 (Yellow)	

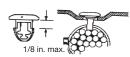
Slip tie under base to attach bundle.

For use in temperatures ranging from -40°C to 85°C (-40°F to 185°F).

Snap-in, premountable base for securing wire bundles in cabinets maintains the attractive external appearance of the equipment housing — TC121 Snap-Cap







Cat. No.	Mounting	Maximum Tie Width	Wi	dth	Le	ngth	Material	Std.		
oat. No.	Hole Size	Accom. (in.)	(in.)	(mm)	(mm) (in.) (mm)		iviatei iai	Pkg.		
Snap-In Mountin	ng Base Cap									
TC121-TB							Nylon 6/6			
TCH121	0.250	0.190	0.445	11.30	0.415 10.54		0.415 10.54		Nylon 6/6 Heat Stabilized	1,000
TCH121-0							Nylon 6/6 (Black) Heat Stabilized			

Natural nylon colour.

Nylon 6/6 for use in temperatures ranging from -40°C to 85°C (-40°F to 185°F). Heat stabilized for use in temperatures ranging from -40°C to 105°C (-40°F to 221°F).





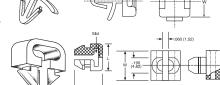


STRONG — up to 50-lb. tensile strength! PMNY-185:

- · Versatile push mount for cable ties to 50-lb. tensile strength
- For use in 0.187 in./0.192 in. mounting hole for panel thickness 0.030 in. to 0.080 in.

PMNY-245:

- Accepts cable ties to 50-lb. tensile (miniature through standard)
- For use in 0.250 in. mounting hole for maximum panel thickness of 0.062 in.

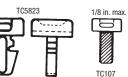


(4)

Natural nylon colour. For use in temperatures ranging from -40°C to 85°C (-40°F to 185°F).

0-4 N-		Heig	ght H	Len	gth L	Wic	lth W	Slot I	Height	Slot	Width	Std.
Cat. No.	Material	(in.)	(mm)	(in.)	(mm)	(in.)	(mm)	(in.)	(mm)	(in.)	(mm)	Pkg.
Push Mounts												
PMNY-185-9-D		0.64	16.26	0.43	10.92	0.43	10.92	0.07	1.65	0.07	1.65	500
PMNY-254-9-C	Nylon	0.00	0.00	0.00	0.10	0.00	0.10	0.05	1.07	0.00	F F0	10
PMNY-245-9-D		0.36	9.02	0.32	8.13	0.32	8.13	0.05	1.27	0.22	5.59	500

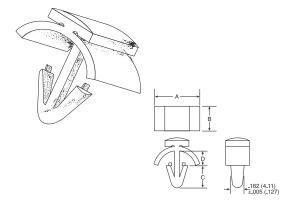




Std. Pkg.	Bulk Pkg	Mounting	Maximum Tie Width	Wi	idth	Le	ngth	Std.	Bulk
Cat. No.	Cat. No.	Hole Size	Accom. (in.)	(in.)	(mm)	(in.)	(mm)	Pkg.	Pkg.
Push-In and	Bolted Bases								
TC5823	TC823-TB	1/4 in.	0.10	0.44	44.40	0.60	15.88	100	1 000
_	TC107	#10-32 thd	0.19	0.44	11.13	11.13 0.63		_	1,000

Natural nylon colour.

For use in temperatures ranging from -40°C to 85°C (-40°F to 185°F).

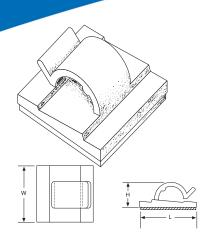


			A		В		C		D	Std.	
Cat. No.	Material	(in.)	(mm)	(in.)	(mm)	(in.)	(mm)	(in.)	(mm)	Pkg.	
Push-In and Bolted	Bases										
MSNY-166-0-M	LIV Blook Mulon	0.49	12.45	0.31	7.87	0.28	7.11	0.18	4.57	1 000	
MSNY-187-0-M	UV Black Nylon	0.625	15.87	0.343	8.73	0.281	7.14	0.210	5.33	1,000	

- For panel thicknesses from 0.060 in. to 0.150 in. to hold separate pieces of material together
- For MSNY-166-0-M used with W4 or N4 Series Cable Clamps, allowable panel thickness is 0.030 in. to 0.050 in.
- For MSNY-187-0-M used with W6 or N6 Series Cable Clamps, allowable panel thickness is 0.030 in. to 0.050 in.

(UL)





Versatile adhesive clips
 Diverse cable clamps for bundle diameters from 0.160
 keep cable paths organized
 Mounted on a rubber-based closed cell foam adhesive

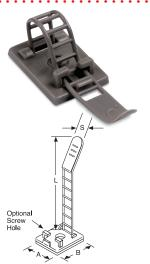
- Diverse cable clamps for bundle diameters from 0.160 in. to 0.620 in.
- Flexible center tang for removal or addition of cables



Cat. No.	Material	Heiç	ght H	Len	gth L	Wid	lth W		imum ndle	Mounting	Std.
oud noi	matorial	(in.)	(mm)	(in.)	(mm)	(in.)	(mm)	(in.)	(mm)	Method	Pkg.
Round Adhesiv	e Clips										
RANY-160-9-D		0.250	6.35	0.630	16.0	0.580	14.73	0.160	4.06		
RANY-280-9-D	Nvlon	0.410	10.41	1.000	25.40	1.000	25.40	0.280	7.11	Rubber-based	500
RANY-530-9-D		0.620	15.75	1.000	25.40	1.000	25.40	0.530	13.46	adhesive	500
RANY-620-9-D		0.560		1.120	28.45	0.620	15.75				

Natural nylon colour.

Adhesive for use in temperatures ranging from 0°C to 66°C (32°F to 150°F).



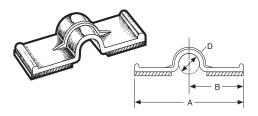
Release and refasten with ease — in three adjustable sizes!

- Three sizes for bundles from 0.118 in. to 0.984 in.
- · Ladder-style fastener is easily released and refastened
- Supplied on a rubber-based closed cell foam adhesive
- Optional screw hole for #4 or #5 flat head screw



Cat. No.	Material	Heig	ht A	Lenç	yth B	Wid	th S	Maxi Bur	mum idle	Appli Wire Ra			w Hole neter	Std.
		(in.)	(mm)	(in.)	(mm)	(in.)	(mm)	(in.)	(mm)	(in.)	(mm)	(in.)	(mm)	Pkg.
Adjustable Cabl	e Clamps													
ULNY-013-8-C	Grey Nylon	0.700	10.00	0.004	04.00	0.014	7.00	0.040	FO 44	0.110 0.500	0.0 10.7			
ULNY-013-9-C	Natural Nylon	0.709	18.00 0.98	0.984	0.984 24.99	24.99 0.314	0.314 7.98	2.340	59.44	0.118 - 0.500	0 3.0 - 12.7	0.110	2.79	400
ULNY-018-8-C	0 11	0.827	21.00	1.180	29.97	0.472	11.99	3.120	79.25	0.197 - 0.827	5.0 - 21.0			100
ULNY-023-8-C	Grey Nylon	0.984	24.99	1.380	35.05	0.551	14.00	3.370	79.25	0.275 - 0.984	7.0 - 25.0	0.135	3.43	

Adhesive for use in temperatures ranging from 0°C to 66°C (32°F to 150°F).





Choose from four sizes to accommodate bundles up to 1/2 in.


- Clips are provided on a rubber-based closed cell foam adhesive
- · Stocked in natural nylon 6/6 colour. Contact your T&B Sales Representative for availability in special materials

Std. Pkg.	Bulk Pkg.	Material	Dia	D ameter		A		В		Н	,	W	Std. Pkg.	Bulk
Cat. No.	Cat. No.		(in.)	(mm)	(in.)	(mm)	(in.)	(mm)	(in.)	(mm)	(in.)	(mm)		Pkg.
Press Clips														
PCNY-125-9-C	PCNY-125-9-D		0.13	3.30	0.76	19.30	0.38	9.65	0.21	5.33	0.38	9.65		
PCNY-250-9-C	PCNY-250-9-D	Midae	0.25	6.35	1.38	35.05	0.69	17.53	0.32	8.13	0.50	12.70	100	F00
PCNY-375-9-C	PCNY-375-9-D	Nylon	0.38	9.65	1.47	37.34	0.74	18.80	0.44	11.176	0.63	16.00	100	500
PCNY-500-9-C	PCNY-500-9-D		0.50	12.70	1.59	40.39	0.80	20.32	0.59	15.00	0.75	19.05		







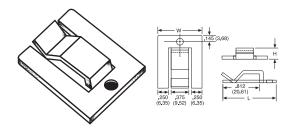




Eliminate the dangers of loose cables with these clips

- 4 sizes to accommodate bundles up to 1/2 in.
- Clips are provided on a rubber-based closed cell foam adhesive
- Stocked in natural nylon 6/6 colour. Contact your T&B Sales Representative for availability in special materials

Std. Pkg. Bulk Pkg. Cat. No. Cat. No.	Material	Dia	D ameter		A		В		Н	,	W	Std. Pkg.	Bulk	
Gat. No.	Gat. NO.		(in.)	(mm)	(in.)	(mm)	(in.)	(mm)	(in.)	(mm)	(in.)	(mm)		Pkg.
Half Press Clips														
HCNY-125-9-C	HCNY-125-9-M		0.13	3.30	0.49	12.45	0.38	9.65	0.18	4.57	0.38	9.65		
HCNY-250-9-C	HCNY-250-9-M	N. I.	0.25	6.35	0.87	22.10	0.69	17.53	0.33	8.38	0.50	12.70	400	4 000
HCNY-375-9-C	HCNY-375-9-M	Nylon	0.38	9.65	0.98	25.90	0.75	19.05	0.42	10.67	0.63	16.00	100	1,000
HCNY-500-9-C	HCNY-500-9-M		0.50	12.70	1.11	28.20	0.82	20.83	0.56	14.22	0.75	19.05		

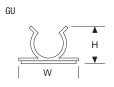


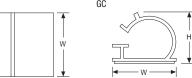
Flat design provides an attractive, yet discreet look

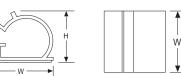
- Flat ribbon cable clamp with mounting hole for #8 screw
- Stocked in natural nylon 6/6 colour
- · Flexible center tang enables easy removal and replacement of desired cable

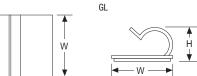
Cat. No.	Material	Height H		Length L		Wid	lth W	Mounting	Std.	
out. No.	vo. iviateriai		(mm)	(in.)	(mm)	(in.) (mm)		Method	Pkg.	
Flat Cable Scr	ew Clip									
FSNY-812-9-C	Nylon	0.25	6.35	1.19	30.23	1.00	25.40	#8 Screw	100	









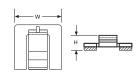


Cat. No.	Max. Bundle Width		Н	L		W		Mounting	Std.
out. No.	Accepted	(in.)	(mm)	(in.)	(mm)	(in.)	(mm)	Method	Pkg.
Adhesive Cable	Clips								
RANY-160-9-D	0.25	0.39	9.91	0.75	19.05	0.75	19.05		
RANY-280-9-D	0.50	0.63	16.00						
RANY-530-9-D	0.25	0.76	19.30	1.00	25.40	1.00	25.40	Aallaaairra	0.5
RANY-620-9-D	0.50	0.76	19.30					Adhesive	25
RANY-620-9-D	0.25	0.47	11.94	0.75	10.05	0.75	10.05		
RANY-620-9-D	0.50			0.75	19.05	0.75	19.05		









Low-profile clip for single or multiple layers of flat ribbon cable

- Supplied on a rubber-based closed cell foam adhesive
- · Flexible center tongue for removal or addition of cables
- Stocked in natural nylon 6/6 colour

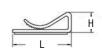
Std. Pkg. Cat. No.	Bulk Pkg. Cat. No.	Material	Heig (in.)	ht H (mm)	Lenç (in.)	yth L (mm)	Wid	th W (mm)	Mounting Method (in.)	Std. Pkg.	Bulk Pkg.
Flat Adhesive Clips											
FANY-812-9-C	FANY-812-9-D	Nylon	0.28	7.11	1.00	25.40	1.00	25.40	Adhesive	100	500

Natural nylon colour.

For use in temperatures ranging from 0°C to 66°C (32°F to 150°F).







Adhesive eliminates need for tools when mounting clips

- Low-profile clip for single or multiple layers of flat ribbon cable
- "Single-Cut" on a rubber-based closed cell foam adhesive
- Grev PVC
- UL Flammability 94 V-0 (clip)

Std. Pkg. Cat. No.		Material	Height H		Length L		Width W		Mounting Method	Std. Pkg.	Bulk Pkg.
			(in.)	(mm)	(in.)	(mm)	(in.)	(mm)	(in.)		9-
Flat PVC Clips											
FRPV-1000-8-C	FRPV-1000-8-D	Grey PVC	0.42	10.67	1.06	26.92	1.00	25.40	Adhesive	100	500

For use in temperatures ranging from 0°C to 66°C (32°F to 150°F).

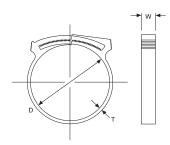
Ideal for assembly applications

- 16 sizes for bundle diameters to 2.38 in.
- Removable and reusable. Twist by hand or with pliers to remove
- Stocked in weatherable Nylon. 100 pieces per package
- · Request samples for testing to your application. Tested to 250 psi

Black.

Cat. No.	D Nominal Diameter		D1 Closed Diameter		T Thickness		W	Std. Pkg.	
	(in.)	(mm)	(in.)	(mm)	(in.)	(mm)	(in.)	(mm)	
Adjustable Cable	Clamp	S							
GGNY-344-0-C	0.41	10.41	0.34	8.64					
GGNY-406-0-C	0.47	11.94	0.41	10.41	0.7	1 78	0.22	5.59	100
GGNY-750-0-C	0.88	22.35	0.75	19.05	0.7	1./0	0.22	5.59	100
GGNY-875-0-C	1.00	25.40	0.88	22.35					





Cat. No.	Non	D Nominal Diameter		D1 Closed Diameter		T Thickness		W Width	
	(in.)	(mm)	(in.)	(mm)	(in.)	(mm)	(in.)	(mm)	Pkg.
Adjustable Cable	Clamps								
GGNY-953-0-C	0.95	24.13	0.41	10.41			0.31	7.87	
GGNY-1031-0-C	1.81	45.97	1.03	26.16			0.31	1.01	
GGNY-1250-0-C	1.44	36.58	1.25	31.75	0.7	1.78			100
GGNY-1406-0-C	1.63	41.40	1.41	35.81	0.7	1.70	0.36	9.14	100
GGNY-1687-0-C	1.91	48.51	1.34	34.04					
GGNY-1875-0-C	2.13	54.10	1.88	47.75			0.40	10.16	



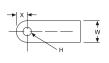
Choose the diameter you need to clamp a specific-sized cable

- Fully radiused inside edges with size markings in inches and millimeters for easy identification
- Stocked in natural and black nylon 6/6
- Plain edge cable clamps are designed to perform to NAS-1397P
- 18 diameters and 2 widths with mounting holes for #8 and #10 screws
- Replace "-M" or "-D" with "-C " for 100 pack









White Cat. No.	Black Cat. No.	H Mounting	Clos	D1 sed Dia.		E		T kness		W idth		Х	Std Pkg
Cat. NO.	oat. No.	Hole Size	(in.)	(mm)	(in.)	(mm)	(in.)	(mm)	(in.)	(mm)	(in.)	(mm)	ΓŃ
Half Press Clips													
N4NY-002-9-M	N4NY-002-0-M		0.13	3.18	0.34	8.71							
N4NY-003-9-M	N4NY-003-0-M		0.19	4.475	0.38	9.60							
N4NY-004-9-M	N4NY-004-0-M		0.25	6.35	0.42	10.70							
N4NY-005-9-M	N4NY-005-0-M	#8	0.31	7.92	0.44	11.20							
N4NY-006-9-M	N4NY-006-0-M		0.38	9.53	0.46	11.79							
N4NY-007-9-M	N4NY-007-0-M		0.44	11.10	0.50	12.70							
N4NY-008-9-M	N4NY-008-0-M		0.50	12.70	0.53	13.46	0.05	1.27	0.38	9.53			
N4NY-002B-9-M	N4NY-002B-0-M		0.13	3.18	0.34	8.71	0.03	1.21	0.30	J.JJ			
N4NY-003B-9-M	N4NY-003B-0-M		0.19	4.475	0.38	9.60							
N4NY-004B-9-M	N4NY-004B-0-M		0.25	6.35	0.42	10.70							
N4NY-005B-9-M	N4NY-005B-0-M		0.31	7.92	0.44	11.20							
N4NY-006B-9-M	N4NY-006B-0-M		0.38	9.53	0.46	11.79							
N4NY-007B-9-M	N4NY-007B-0-M		0.44	11.10	0.50	12.70							1,0
N4NY-008B-9-M	N4NY-008B-0-M		0.50	12.70	0.53	13.46							1,0
N6NY-004C-9-M	N6NY-004C-0-M		0.25	6.35	0.44	11.10							
N6NY-005C-9-M	N6NY-005C-0-M		0.31	7.92	0.47	12.04					0.22	5.54	
N6NY-006C-9-M	N6NY-006C-0-M		0.38	9.53	0.50	12.70							
N6NY-007C-9-M	N6NY-007C-0-M		0.44	11.10	0.53	13.54							
N6NY-008C-9-M	N6NY-008C-0-M	#10	0.50	12.70	0.55	14.05							
N6NY-009-9-M	N6NY-009-0-M	πιο	0.56	14.27	0.60	15.32							
N6NY-010-9-M	N6NY-010-0-M		0.63	15.88	0.63	15.88							
N6NY-011-9-M	N6NY-011-0-M		0.69	17.45	0.67	16.89							
N6NY-012-9-M	N6NY-012-0-M		0.75	19.05	0.70	17.75	0.06	1.52	0.50	12.70			
N6NY-013-9-M	N6NY-013-0-M		0.81	20.62	0.77	19.43							
N6NY-014-9-M	N6NY-014-0-M		0.88	22.23	0.80	20.19							
N6NY-016-9-M	N6NY-016-0-M		1.00	25.40	0.83	21.00							
N6NY-018-9-D	N6NY-018-0-D		1.13	28.58	0.94	23.88							
N6NY-019-9-D	N6NY-019-0-D		1.19	30.15	0.96	24.46							
N6NY-020-9-D	N6NY-020-0-D		1.25	31.75	0.98	24.90							1,0
N6NY-022-9-D	N6NY-022-0-D		1.38	34.93	1.05	26.54							
N6NY-024-9-D	N6NY-024-0-D		1.50	38.10	1.11	28.30							



Harnessing Accessories

Several mounting styles available

 Clamp acts as a retainer during wire routing, and as a permanent clamp when desired



Cat.	Mounting Hole Size		Bundle Dia.			. Wire dth	Len	Std.	
No.	(in.)	(mm)	(in.)	(mm)	(in.)	(mm)	(in.)	(mm)	Pkg.
Mechani	cal-Lock	ing Routi	ng Clam	ps					
TC88	0.25	6.05	0.50	12.7	0.25	6.35	0.891	22.63	100
TC95	0.25	6.35	1.00	25.4	0.50	12.7	1.590	40.39	100

Natural nylon colour.

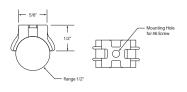
For use in temperatures ranging from -40°C to 85°C (-40°F to 185°F).

Saddle Mounting Plate

• For use with round bundles







Cat.	Max Wid		Siz	ze	Bundle Hole Size	Std. Pkg.
NO.	(in.)	(mm)	(in.)	(mm)	3126	rky.
Ty-Rap®	Saddle Mo	ounting Pla	ate			
TC92	0.190	4.83	1/2-1-1/4	12.7-31.75	#6 screws	100

Natural nylon colour.

For use in temperatures ranging from -40°C to 85°C (-40°F to 185°F).

Wires are held 1/2 in. above work surface for easy tying

- Consist of a spring-loaded clip and an elastic bundle support
- Wires are inserted by snapping them through spring-loaded clips



Cat.	Fastener	Max. Wire Bundle Dia.		Wi	dth	Hei	Std.	
No.		(in.)	(mm)	(in.)	(mm)	(in.)	(mm)	Pkg.
Wire-Bun	dle Retainers							
TC86	#C corouro	0.750	19.05	1.750	44.45	1.81	46.05	25
TC87	#6 screws	1.250	31.75	2.469	62.71	2.281	57.94	10

Hardened, nickel-plated, steel construction

 For wire harness board manufacturing



Cat.		A		В	(Std.	
No.	(in.)	(mm)	(in.)	(mm)	(in.)	(mm)	Pkg.
Harness-Bo	oard Nails						
HBP-1	1.00	25.40			0.72	1.83	
HBP112	1.50	38.10			0.82	2.08	
HBP2	2.00	50.80	0.625	15.88	0.92	2.34	100
HBP212	2.50	63.50			0.105	2.67	
HBP3	3.00	76.20			0.120	3.05	



Offers extra support for wires and cables

- TC131 bulkhead mounting base can be installed from either side
- Ties are installed through the clamp on either side of the bulkhead

Cat.	Mounting		Vidth com.	Maximu	ım Width	Len	Std.	
No.	Method	(in.)	(mm)	(in.)	(mm)	(in.)	(mm)	Std. Pkg.
Bulkhead	Bundle Supp	ort Feedth	rough					
TC131	#6 screws	0.190	4.83	1.115	28.32	1.890	48.00	1,000

Natural nylon colour.





Mounting Bases for Heavy-Duty Applications

Designed for indoor or outdoor use and heavy-duty applications

- · Quick and easy to install on existing metal framing channel
- · Installs with a push and twist
- Smooth design protects cable insulation
- · Takes range of cable diameters



When fastening wire bundles, cables or hoses to framing channels, you can cut costs considerably by using the Ty-Rap® cable clamp. It's made of smooth, weather-resistant nylon and designed to protect cable insulation and hoses from wear or damage, which can occur with metal clamps. The clamp may be used for both indoor or outdoor applications. It quickly installs in the framing channel with a simple push and twist. It requires no screws, nuts or tools. The clamp fits all 1-1/2 in. and 1-5/8 in. channels regardless of channel depth.







Cat. No.	Channel Size	Max Width A		Std.	
	(in.)	(in.)	(mm)	Pkg.	
Framing Chani	nel Clamp				
TC5363X	1-1/2 and 1-5/8	0.301	7.65	50	

Made from high-impact weather-resistant black nylon. For use in temperatures ranging from -40 $^{\circ}$ C to 85 $^{\circ}$ C (-40 $^{\circ}$ F to 185 $^{\circ}$ F).

Specially designed head is range-taking

- · Quick, easy installation without cumbersome adhesives or epoxies
- Provides a quick, easy and dependable means of attaching cable and wires to masonry surfaces
- · Installs by tapping it into a drilled hole
- It's immediately ready to accept a cable tie and wire bundle no tedious surface preparation; no waiting for adhesives to set

•	Replaces	a variety	of	anchors,	clamps,	screws	and	adhesives
---	----------	-----------	----	----------	---------	--------	-----	-----------

- · Designed for both indoor and outdoor applications
- Only two sizes to stock reduces inventory

Cat. No.	Hole Size in Masonry	Max Width /		Std.
	(in.)	(in.)	(mm)	Pkg.
Framing Chan	nel Clamp			
TC5358	1/4	0.190	4.83	100
TC5359	3/8	0.500	12.70	50

Made of a special impact and ultraviolet-resistant black nylon. For use in temperatures ranging from -40°C to 85°C (-40°F to 185°F).





Weather-resistant!

- For use with lashing ties up to .500 in. width (i.e. TY5409)
- · High impact

Cat. No.	Mounting		Vidth com.		mum dth	Len	Std.	
	Method	(in.)	(mm)	(in.)	(mm)	(in.)	(mm)	Pkg.
Ty-Rap® Mountir	ng Base for Lashing Tie							
TC5355	#8 screws							
TC5356	#10 screws	0.500	12.70	0.750	19.05	1.750	44.45	25
TC5357	1/4 in. screws							

Black nylon construction.





Mounting Bases for Heavy-Duty Applications



The Stud Mount Cable Fastening System includes a range of bases and the custom drill bit that mounts



During installation, the custom Stud Mount drill bit application tool ejects itself from mounting base, ensuring proper torque and preventing cracking or breaking of the mount from being overtightened.



Virtually unlimited harnessing flexibility is provided in the unique 10-position harness design of the Stud Mount base.

A fast and simple harnessing method for neat, versatile wire management

Thomas & Betts Stud Mount Fastening System is a fast and simple harnessing method for neat, versatile, cord, cable, hose, and wire management. Using a custom drill bit for your 3/8 in. power drill, the Stud Mount base is quickly attached onto a threaded stud or bolt to the proper torque—every time. The innovative "X" design of the base reliably supports many types of cable or hose assemblies using a wide range of conventional T&B® cable ties. Designed with 10 separate lashing positions, the Stud Mount offers unlimited wire harnessing arrangements. T&B's Stud Mount is available in four convenient stud bolt sizes.

- · Great for harnessing wires, cables and hoses to truck and trailer chassis
- Fast, easy installation, using standard 3/8 in. power drill and application tool or simply hammer on
- Unlimited harnessing flexibility using conventional T&B® cable ties
- Custom drill bit quickly installs base to proper torque won't crack or break mounting base due to being overtightened
- Unique 4-way multi-directional design
- · 10-position harness capability
- Available for 3/8 in., 1/2 in., 5/8 in., and 3/4 in. stud/bolt sizes
- Self-tapping thread design for reliable installation onto stud
- High pull-out strength of 500+ lb.

Cat. No.	Description	Stud Size (in.)	Material	Colour	Std. Pkg.
Stud Mount Fastenir	ng System				
XMNY-375-0-D		3/8			
XMNY-500-0-D	Mount Fastener	1/2	Nylon,	Black	500
XMNY-625-0-D	WOUTH FASIETIET	5/8	UV Stabilized	DIdUK	300
XMNY-750-0-D		3/4			
WTXM	Application Tool	_	Tool Steel	-	1

Material: Impact-resistant weatherable black nylon. For use in temperatures ranging from -40 $^{\circ}$ C to 85 $^{\circ}$ C (-40 $^{\circ}$ F to 185 $^{\circ}$ F).

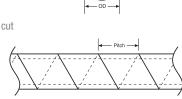


Spiral Wrap

Install with gaps for greater flexibility or butted together for maximum abrasion resistance, insulation and rigidity!

- · Packaged in 100 foot reels
- Protects bundles from 0.063 in. to 7 in. (1.6 mm to 177.8 mm) diameters
- Available in three material types
- Also commonly known as reverse cut, left-handed cut or counter-clockwise cut
- For use with cutting tool CC120B (see page C71)
- UL 94 HB Flammability Rating







Cat. No.	Material		tside meter	Pi	tch		nal Wall kness		Minimum/ Bundle			Reel Qty.
		(in.)	(mm)	(in.)	(mm)	(in.)	(mm)	(in.)	(mm)	(in.)	(mm)	
Spiral Wrap												
SRPE-125-9-C		0.125	3.18	0.210	5.33	0.35	0.89	0.06	1.60	0.50	12.70	
SRPE-187-9-C		0.187	4.75	0.240	6.10	0.040	1.02	0.13	3.18	1.50	38.10	
SRPE-250-9-C		0.250	6.35	0.375	9.53	0.045	1.14	0.19	4.78	2.00	50.80	
SRPE-375-9-C	Net vel Delvetholese	0.375	9.53	0.438	11.13	0.052	1.32	0.31	7.95	3.00	76.20	
SRPE-500-9-C	Natural Polyethylene	0.500	12.70	0.563	14.30	0.062	1.57	0.38	9.53	4.00	101.60	
SRPE-625-9-C		0.625	15.88	0.625	15.88	0.060	1.57	0.63	15.88	4.50	114.30	
SRPE-750-9-C		0.750	15.88	0.750	19.05	0.65	1.65	0.75	19.05	5.00	127.00	
SRPE-1000-9-C		1.000	25.40	1.110	28.19	0.70	17.78	1.00	25.40	7.00	177.80	
SRPE-125-0-C		0.125	3.18	0.210	5.33	0.35	0.89	0.06	1.60	0.50	12.70	
SRPE-187-0-C		0.187	4.75	0.240	6.10	0.040	1.02	0.13	3.18	1.50	38.10	
SRPE-250-0-C		0.250	6.35	0.375	9.53	0.045	1.14	0.19	4.78	2.00	50.80	1 (100 f
SRPE-375-0-C	Weatherable	0.375	9.53	0.438	11.13	0.052	1.32	0.31	7.95	3.00	76.20	
SRPE-500-0-C	Black Polyethylene	0.500	12.70	0.563	14.30	0.062	1.57	0.38	9.53	4.00	101.60	
SRPE-625-0-C		0.625	15.88	0.625	15.88	0.060	1.57	0.63	15.88	4.50	114.30	
SRPE-750-0-C		0.750	15.88	0.750	19.05	0.065	1.65	0.75	19.05	5.00	127.00	
SRPE-1000-0-C		1.000	25.40	1.110	28.19	0.070	1.78	1.00	25.40	7.00	177.80	
SRNY-187-9-C		0.190	4.75	0.240	6.10	0.025	0.64	0.13	3.18	1.50	38.10	
SRNY-250-9-C		0.250	6.35	0.375	9.53	0.030	0.76	0.19	4.78	2.00	50.80	
SRNY-375-9-C	Natural Nylon 6/6	0.375	9.53	0.438	11.13	0.040	0.89	0.31	7.95	3.00	76.20	
SRNY-500-9-C		0.500	12.70	0.563	14.30	0.040	0.89	0.38	9.53	4.00	101.60	

Sold in 100-ft. rolls.

Polyethylene

Available in natural and weatherable black.

For general indorr use to 50°C (122°F). Material is flexible and easy to work with.

Weatherable Polyethylene

Available in black only.

Designed to resist ultraviolet light in outdoor applications.

Flame-Retardant Polyethylene

Available in white only.

Material is UL 94 V-0 rated. More economical and less rigid than nylon.

Nylon 6/6

Available in natural only.

Offers highest abrasion resistance and rigidity. Self-extinguishing to UL 94 HB and a UL Recognized Component. Fluoropolymer

Available in opaque colour.

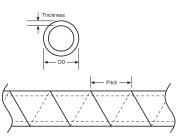
Excellent resistance to harsh environments 170°C (338°F) max operating temperature.











Spiral Wrap

Perfect for protection of bundles from 0.063 in. to 7 in. diameters

- Install with gaps for greater flexibility or butted together for maximum abrasion resistance, insulation, and rigidity
- Available in three materials
- · Also known as right-hand cut or clockwise cut
- Use cutting tool CC120B (see page C71)

Cat. No.	Material		side neter	Pi	tch		al Wall kness		Minimum, Bundle	/Maximur Range	n	UL Flammability	Reel Qty.
		(in.)	(mm)	(in.)	(mm)	(in.)	(mm)	(in.)	(mm)	(in.)	(mm)	Fiammability	ųty.
Forward Cut Spiral W	/rap												
SRPE-125F-9-C		0.19	4.75	0.24	6.10	0.04	1.02	0.06	1.60	0.50	12.70		
SRPE-187F-9-C		0.19	4.75	0.24	6.10	0.04	1.02	0.13	3.18	1.50	38.10		
SRPE-250F-9-C		0.25	6.35	0.38	9.53	0.05	1.14	0.19	4.78	2.00	50.80		
SRPE-375F-9-C	Natural Polyethylene	0.38	9.53	0.44	11.13	0.05	1.32	0.31	7.95	3.00	76.20		
SRPE-500F-9-C	ivaturai Folyetilyilerie	0.50	12.70	0.56	14.30	0.06	1.57	0.38	9.53	4.00	101.60		
SRPE-625F-9-C		0.63	15.88	0.63	15.88	0.06	1.57	0.63	15.88	4.50	114.30		
SRPE-750F-9-C		0.75	19.05	0.75	19.05	0.07	1.65	0.75	19.05	5.00	127.00	94 HB	1 (100 ft.)
SRPE-1000F-9-C		1.00	25.40	1.11	28.19	0.07	1.78	1.00	25.40	7.00	177.80		
SRPE-125F-0-C		0.19	4.75	0.24	6.10	0.04	1.02	0.06	1.60	0.50	12.70		
SRPE-187F-0-C		0.19	4.75	0.24	6.10	0.04	1.02	0.13	3.18	1.50	38.10		
SRPE-250F-0-C		0.25	6.35	0.38	9.53	0.05	1.14	0.19	4.78	2.00	50.80		
SRPE-375F-0-C	Weatherable	0.38	9.53	0.44	11.13	0.05	1.32	0.31	7.95	3.00	76.20		
SRPE-500F-0-C	Black Polyethylene	0.50	12.70	0.56	14.30	0.06	1.57	0.38	9.53	4.00	101.60		
SRPE-625F-0-C		0.63	15.88	0.63	15.88	0.06	1.57	0.63	15.88	4.50	114.30		
SRPE-750F-0-C		0.63	15.88	0.75	19.05	0.07	1.65	0.75	19.05	5.00	127.00		
SRPE-1000F-0-C		1.00	25.40	1.11	28.19	0.07	1.78	1.00	25.40	7.00	177.80		
SRFR-125F-WH-C		0.19	4.75	0.24	6.10	0.04	1.02	0.13	3.18	1.50	38.10		
SRFR-187F-WH-C	White	0.19	4.75	0.24	6.10	0.04	1.02	0.19	4.78	2.00	50.80		
SRFR-250F-WH-C	White Flame-Retardant	0.25	6.35	0.38	9.53	0.05	1.14	0.31	7.95	3.00	76.20		
SRFR-375F-WH-C	Polyethylene	0.38	9.53	0.44	11.13	0.05	1.32	0.38	9.53	4.00	101.60	94 HB	
SRFR-500F-WH-C		0.50	12.70	0.56	14.30	0.06	1.57	0.19	2.00	2.00	50.80		
SRTL-250F-9-C	El	0.25	6.35	0.38	9.53	0.05	1.32	0.31	3.00	3.00	76.20		
SRTL-500F-9-C	Fluoropolymer	0.50	12.70	0.56	14.30	0.06	1.57	0.38	4.00	4.00	101.60		

Polyethylene

Available in natural and weatherable black.

For general indoor use to 50°C (122°F). Material is flexible and easy to work with.

Weatherable Polyethylene

Available in black only.

Designed to resist ultraviolet light in outdoor applications.

Flame-Retardant Polyethylene

Available in white only.

Material is UL 94 V-0 rated. More economical and less rigid than nylon.

Nylon 6/6

Available in natural only.

Offers highest abrasion resistance and rigidity. Self-extinguishing to UL 94 HB and a UL Recognized Component.

Fluoropolymer

Available in opaque colour.

Excellent resistance to harsh environments 170°C (338°F) max operating temperature.








Molded Grommeting

Suitable for round hole or odd-shape applications!

- Meets MS21266
- Available in three materials for panel thicknesses from 0.015 in. to 0.192 in.
- Grommet is used to protect panel edges and knockouts where the chafing of passing wires is a concern
- · Also available in fluoropolymer material for harsh environments
- Strip length 12-3/4 in.



Std.	Bulk	Material		A		В		C		D	For F Thick		Military Standard	Std.	Bulk
Cat. No.	Cat. No.		(in.)	(mm)	(in.)	(mm)	(in.)	(mm)	(in.)	(mm)	(in.)	(mm)	Numbers	Pkg.	Pkg.
Molded Grommetin	ng														
GSNY-052-9-C	_		0.15	3.81	0.06	1.42					0.02-0.052	0.38-1.32	MS-21266-1N		
GSNY-085-9-C	_	Natural	0.18	4.45	0.09	2.29	0.16	3.94			0.05-0.085	1.35-2.16	MS-21266-2N		
GSNY-128-9-C	_	Nylon 6/6	0.22	5.59	0.13	3.33					0.09-0.128	2.18-3.25	MS-21266-3N	100	_
GSNY-192-9-C	_		0.36	8.26	0.20	4.95			0.10	2.54	0.19-0.192	3.25-4.88	MS-21266-4N		
GSFR-052-WH-C	_		0.15	3.81	0.06	1.42	0.00	5.04			0.02-0.052	0.38-1.32			
_	GSFR-052-WH-D	Flame- Retardant White	0.15	3.81	0.06	1.42	0.23	5.84		-	0.02-0.052	0.38-1.32	_	-	500
GSFR-085-WH-C	_		0.18	4.45	0.09	2.29					0.05-0.085	1.35-2.16		100	_

High-carbon, Teflon® coated steel blade!

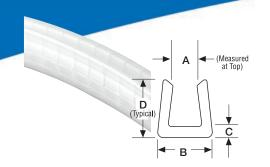
Use our CC120B cutting tool for all your spiral wrap, plastic pipe and PVC conduit needs up to 1-1/4 IN. I.D.

- · Contoured handle resists tube crushing
- Produces no "sawdust" no need to debur
- Lightweight, low-profile and no exposed blade when stored

Cat. No.	Description
Cutting Tool	
CC120B	Cutting Tool







Extruded Grommeting

Line panel edges and knockouts!

- Used to line panel edges and knockouts where the chafing of passing wires is a concern
- Available in 8 stock sizes in 100-ft. lengths for panels from 0.040 in. (1.02 mm) to 0.250 in. (6.35 mm) thick
- A variety of stocked materials to cover a wide range of applications
- Solid Wall Polyethylene is ideal for protection of glass, sheet metal, wood panels, or other sheet-form materials
- This product is not UV rated

Cat. No.	Material	Max. I Thick	Panel	Grom	C meting kness	Grom	D meting ight	Grom	B meting idth	UL Flammability	Reel Qty.
		(in.)	(mm)	(in.)	(mm)	(in.)	(mm)	(in.)	(mm)		
Extruded Grommeting											
GRNY-040-9-C		0.04	1.02	0.04	1.02	0.19	4.83	0.13	3.18		
GRNY-052-9-C		0.05	1.32	0.04	1.02	0.19	4.00	0.13	3.10		
GRNY-062-9-C		0.06	1.57			0.20	5.08	0.17	4.32		
GRNY-085-9-C	Natural Nylon	0.09	2.16			0.20	5.06	0.17	4.32		
GRNY-100-9-C	ivaturai nyion	0.10	2.54	0.05	1.32	0.22	5.89	0.21	5.33		
GRNY-125-9-C		0.13	3.18	0.03	1.32	0.22	5.09	0.20	5.21		
GRNY-187-9-C		0.19	4.75			0.27	6.86	0.28	6.99		
GRNY-250-9-C		0.25	6.35			0.28	7.11	0.37	9.40	94 V-2	
GRNY-040-0-C		0.04	1.02	0.04	1.02	0.19	4.83	0.13	3.18	94 V-Z	
GRNY-052-0-C		0.05	1.32	0.04	1.02	0.19	4.03	0.13	3.10		
GRNY-062-0-C		0.06	1.57			0.20	5.08	0.17	4.32		
GRNY-085-0-C	Diagle Nulan	0.09	2.16			0.20	5.06	0.17	4.32		
GRNY-100-0-C	Black Nylon	0.10	2.54	0.05	1 00	0.00	5.89	0.21	5.33		
GRNY-125-0-C		0.13	3.18	0.05	1.32	0.22	5.69	0.20	5.21		
GRNY-187-0-C		0.19	4.75			0.27	6.86	0.28	6.99		
GRNY-250-0-C		0.25	6.35			0.28	7.11	0.37	9.40		1 (100 ft.)
GRPE-040-9-C		0.04	1.02	0.04	1.00	0.10	4.00	0.10	0.10		
GRPE-052-9-C	-	0.05	1.32	0.04	1.02	0.19	4.83	0.13	3.18		
GRPE-062-9-C		0.06	1.57			0.00	F 00	0.17	4.00		
GRPE-085-9-C	Natural	0.09	2.16			0.20	5.08	0.17	4.32		
GRPE-100-9-C	Polyethylene	0.10	2.54		1.32	0.00	F 00	0.21	5.33		
GRPE-125-9-C		0.13	3.18	0.05		0.22	5.89	0.20	5.21		
GRPE-187-9-C		0.19	4.75			0.27	6.86	0.28	6.99		
GRPE-250-9-C		0.25	6.35			0.28	7.11	0.37	9.40	0.4.110	
GRUPE-040-9-C		0.04	1.02	0.04	4.00	0.40	4.00	0.40	0.40	94 HB	
GRUPE-052-9-C		0.05	1.32	0.04	1.02	0.19	4.83	0.13	3.18		
GRUPE-062-9-C		0.06	1.57			0.00	F 00	0.47	4.00		
GRUPE-085-9-C	Solid Wall	0.09	2.16			0.20	5.08	0.17	4.32		
GRUPE-100-9-C	Polyethylene	0.10	2.54	0.05	4.00			0.21	5.33		
GRUPE-125-9-C		0.13	3.18	0.05	1.32	0.22	5.89	0.20	5.21		
GRUPE-187-9-C		0.19	4.75			0.27	6.86	0.28	6.99		
GRUPE-250-9-C		0.25	6.35			0.28	7.11	0.37	9.40		
GRFR-040-WH-C		0.04	1.02	0.04	1.00	0.40	4.00	0.40	0.40		
GRFR-052-WH-C		0.05	1.32	0.04	1.02	0.19	4.83	0.13	3.18		
GRFR-062-WH-C		0.05 1.32	1.57			0.00	F 00	0.47	4.00		
GRFR-085-WH-C	Flame-Retardant	0.09	2.16			0.20	5.08	0.17	4.32	041/ 0	
GRFR-100-WH-C	White Polyethylene	i idilic-i icidi ddi i					0.21	5.33	94 V-0		
GRFR-125-WH-C		0.13	3.18	0.05	1.32	0.22	5.89	0.20	5.21	1	
GRFR-187-WH-C		0.19	4.75			0.27	6.86	0.28	6.99		
GRFR-250-WH-C		0.25	6.35			0.28	7.11	0.37	9.40		




Braided Sleeving

Available in handy mini spools or bulk reels!

Thomas & Betts braided wire protection sleeving is used to bundle and protect wires and cables from abrasion and excessive wear. Its flexible, lightweight, open weave construction installs easily over a variety of bundle diameters and shapes. The sleeving is resistant to chemicals, fungus, fuels, UV sunlight, and has an indefinite shelf life. It's easily cut with a hot knife, which seals the end, preventing fraying. Ends can be secured using Ty-Rap® cable ties.

Available in:

- · Handy mini spools or bulk reels
- Eight sizes from 1/8 in. (3.18 mm) to 2-1/2 in. (63.5 mm) nominal I.D. size
- Solid or wraparound hook and loop braided expandable wire sleeving
- Meets UL94V-1
- · Meets Federal Motor Vehicle Standard No. FMV SS 302



Polyethylene Terephthalate (P.E.T.)

A black 0.010 in. (0.25mm) polyester monofilament material designed for indoor and outdoor applications. It's rated for continuous operating temp.

-75°C to 125°C (-103°F to 257°F).



F – Flame Retardant Polyethylene Terephthalate (P.E.T.)

A 0.010 in. (0.25 mm) self-extinguishing polyester monofilament material that can be used indoors and outdoors. It's provided in black with white tracer for identification, and is rated for continuous operating temp. -75°C to 125°C (-103°F to 257°F). Meets UL 94V-1 Flammability Rating.

Catalogue Number System



Cat. No.	Nomin	nal I.D.	Colour	Nominal Dian	neter Range	Reel Size	Std.	
Gat. No.	(in.) (mi		Goloui	(in.)		neer Size	Pkg.	
Braided Expandable	le Wire Protection	Sleeving						
\$250PT-0	0.250	6.35	Divi	0.125 to 0.375	3.18 to 9.53	M = 1000 ft. D = 500 ft. K = 250 ft.	1	
S375PC-0	0.375	9.53	Black	0.187 to 0.625	4.75 to 15.88	T = 200 ft. C = 100 ft. L = 50 ft.	1	

-S = Braided Expandable Wire Sleeving

Materials

P = P.E.T. (Polyethylene Terephthalate)

F = Flame-retardant P.E.T.

PW = P.E.T. hook & loop wraparound sleeving

FW = Flame-retardant P.E.T. hook & loop wraparound sleeving

Nominal I.D. Equivalents

 0.125 = 1/8 in.
 1.250 = 1-1/4 in.

 0.250 = 1/4 in.
 1.500 = 1-1/2 in.

 0.375 = 3/8 in.
 1.750 = 1-3/4 in.

 0.500 = 1/2 in.
 2.000 = 2 in.

 0.750 = 3/4 in.
 2.500 = 2-1/2 in.







Types of Materials

Braided Sleeving



Cat. No.		ial I.D.	Colour	Nominal Dia	meter Range	Spool	Std.
		(mm)		(in.)	(mm)	Quantity	Pkg.
P.E.T. Braided	Expandable '	Wire Sleeving	— Mini Spo	ol			
S250PT-0	0.25	6.35		0.13 to 0.38	3.18 to 9.53	200 ft. / 60.96 m	
S375PC-0	0.38	9.53		0.19 to 0.63	4.75 to 15.88	125 ft. / 38.10 m	
S500PC-0	0.50	12.70	Black	0.25 to 0.75	6.35 to 19.05	100 ft / 20 40 m	1
S750PC-0	0.75	19.05		0.50 to 1.25	12.70 to 31.75	100 ft. / 30.48 m	
S1250PL-0	1.25	31.75		0.75 to 1.75	19.05 to 44.45	50 ft. / 15.24 m	

NOTE: Order by spool, not per foo

Safety first!



Cat. No.	Nomir	nal I.D.	Colour	Nominal Diameter Range Spool Quantity			Std. Pkg.
	(in.) (mm)	(mm)		(in.)	(mm)	Qualitity	rky.
Flame Retardant Braided Expandable Wire Sleeving — Mini Spool							
S250FT-0	0.25	6.35		0.13 to 0.38	3.18 to 9.53	200 ft. / 60.96 m	
S500FC-0	0.50	12.70	Black with	0.25 to 0.75	6.35 to 19.05	100 # /00 40	_
S750FC-0	0.75	19.05	White Tracer	0.50 to 1.25	12.70 to 31.75	100 ft. / 30.48 m	'
S1250FL-0	1.25	31.75		0.75 to 1.75	19.05 to 44.45	50 ft. / 15.24 m	

NOTE: Order by spool, not per foot.





Cat. No.	Nomir	nal I.D.	Colour	Nominal Dia	meter Range	Spool	Std.
	(in.)	(mm)		(in.)	(mm)	Quantity	Pkg.
P.E.T. Hook and Loop, Wraparound Sleeving — Mini Spool							
S500PWL-0	0.50	12.70		0.25 to 0.75	6.35 to 19.05	50 % /45 04	
S750PWL-0	0.75	19.05	Black	0.50 to 1.25	12.70 to 31.75		4
S1250PWL-0	1.25	31.75	DIACK	0.75 to 1.75	19.05 to 44.45	50 ft. / 15.24 m	'
S2000PWL-0	2.00	50.80		1.50 to 3.50	38.10 to 88.90		

NOTE: Order by spool, not per foot.



No tools required to close the sleeving

Hook and loop material is made of 100%

nylon



Convenient for rework without disrupting existing connection!



Cat. No.	Nomir	nal I.D.	Colour	Nominal Diar	neter Range	Spool	Std.	
	(in.)	(mm)		(in.)	(mm)	Quantity	Pkg.	
Flame Retardan	Flame Retardant Hook and Loop, Wraparound Sleeving — Mini Spool							
S500FWL-0	0.50	12.70		0.25 to 0.75	6.35 to 19.05			
S750FWL-0	0.75	19.05	Black with	0.50 to 1.25	12.70 to 31.75	50 ft. / 15.24 m	4	
S1250FWL-0	1.25	31.75	White Tracer	0.75 to 1.75	19.05 to 44.45	50 IL. / 15.24 III	'	
S2000FWL-0	2.00	50.80		1.50 to 3.50	38.10 to 88.90			

NOTE: Order by spool, not per foot.






Buy in bulk and save!

Braided Sleeving



Cat. No.	Cat. No. Nominal I.D.	nal I.D.	Colour	Nominal Dia	meter Range	Reel Quantity	Std. Pkg
	(in.)	(mm)		(in.)	(mm)	Quantity	FKY
P.E.T. Braided	Expandab	le Wire Slee	ving — Bulk	Reel			
S125PM-0	0.125	3.18		0.09 to 0.250	2.39 to 6.35	1.000 ft. / 304.80 m	
S250PM-0	0.25	6.35		0.125 to 0.375	3.18 to 9.53	1,000 11./ 304.60 111	
S375PD-0	0.38	9.53		0.19 to 0.63	4.75 to 15.88	500 ft. / 152.40 m	
S500PD-0	0.50	12.70		0.25 to 0.75	6.35 to 19.05		
S750PK-0	0.75	19.05	Black	0.50 to 1.25	12.70 to 31.75	250 ft. / 76.20 m	_
S1250PK-0	1.25	31.75	Black	0.75 to 1.75	19.05 to 44.45	200 II. / 70.20 III	1
S1500PT-0	1.50	38.10		1.00 to 2.50	25.40 to 63.50		
S1750PT-0	1.75	44.45		0.125 to 0.375	31.75 to 59.85	200 ft. / 60.96 m	
S2000PT-0	2.00	50.80		1.50 to 3.50	38.10 to 88.90		
S2500PT-0	2.50	63.50		1.75 to 4.50	44.45 to 114.30		




 $\textbf{NOTE:} \ \textbf{Order by spool}, \ \textbf{not per foot}.$

Choose from a variety of reel sizes!



Cat. No.	Cat. No. Nominal I.D. (in.) (mm)	nal I.D.	Colour	Nominal Dia	Nominal Diameter Range		Std.
		(mm)		(in.)	(mm)	Quantity	Pkg.
Flame Retard	dant Braide	d Expandab	le Wire Sleeving -	– Bulk Reel			
S125FM-0	0.125	3.18	0.09 to 0.250 2.39 to 6.35		1 000 # / 204 00 m		
S250FM-0	0.25	6.35		0.125 to 0.375	3.18 to 9.53	1,000 ft. / 304.80 m	
S375FD-0	0.38	9.53	Black with White Tracer	0.19 to 63	4.75 to 15.88	500 ft. / 152.40 m	
S500FD-0	0.50	12.70	Willio Huooi	0.25 to 0.75	6.35 to 19.05		
S750FK-0	0.75	19.05		0.50 to 1.25	12.70 to 31.75		
S750FK-9	0.75	19.05	White with Black Tracer	0.50 to 1.25	12.70 to 31.75	250 ft. / 76.20 m	1
S1250FK-0	1.25	31.75	Black with	0.75 to 1.75	19.05 to 44.45		
S1750FT-0	1.75	44.45	White Tracer	0.125 to 0.375	31.75 to 59.85		
S1750FT-9	1.75	44.45	White with Black Tracer	0.125 to 0.375	31.75 to 59.85	200 ft. / 60.96 m	
S2000FT-0	2.00	50.80	Black with	1.50 to 3.50	38.10 to 88.90		
S2500FT-0	2.50	63.50	White Tracer	1.75 to 4.50	44.45 to 114.30		



NOTE: Order by spool, not per foot.

For other colours, lengths, sizes and materials, please Contact your Regional Sales Office.

The right tool for the job!



Cat. No.	Description	Std. Pkg.
Sleeving End Cutte	7/5eaier 100is	
WTBM	Benchmount End Cutter/Sealer Tool, 110V AC	1

It's recommended that the sleeving be cut with a hot knife for a straight cut and to seal the ends, which prevents fraying.









Specifications

- Dimensions: 7 in. (177 mm) L x 5 in. (127 mm) H x 1-5/8 in. (41.3 mm) W
- Weight: 9 oz. (255 g)

Cable Tie Installation Tools

The most comfortable and efficient hand tool available for installing cable ties!

Thomas & Betts set out to develop a high performance and very reliable hand-operated cable tie installation tool. It's ergonomic with more features than any competing tool on the market. This new and improved Ty-Rap® Cable Tie Installation Tool is the result, and it fits the bill in every aspect. Our engineers carefully considered user comfort and designed this rugged yet lightweight, well-balanced tool to reduce stress, fatigue and the risk of carpal tunnel syndrome and other cumulative trauma disorders to the hand and wrist. They didn't stop with ergonomics, however. This new tool offers a flush cable tie tail-to-head trim, a longer handle stroke requiring less handle force, higher tension capabilities and much, much more!

Designed for Efficiency

- · Wide cable-tie insertion gap makes it easier to insert tie into tool
- Tension adjustment wheel on nose offers easy access and quick setting about five times faster than competing tools!
- Tension-locking mechanism maintains constant tension setting, even when tool is frequently put down and picked up again
- Flush tail-to-head cut-off eliminates sharp cable tie ends that can cut or scratch installers, wires and nearby devices
- Longest stroke length available on the market a full 1 in. means fewer handletensioning cycles to save time and lower installation costs

Designed for Comfort

- 360° rotating nose offers maximum flexibility in any position, especially in tight spaces no twisting of tool required!
- · Adjustable grip span adapts to fit large or small hands
- · Anti-recoil cut-off mechanism reduces shock and vibration to hand and wrist
- High-low handle travel feature offers lowest handle force with highest tension in any hand-operated cable tie installation tool on the market
- Handles constructed from rugged, lightweight, high-impact polymer in a balanced design with soft, over-molded, round-edged grips for added user comfort

Cat. No. Ty-Rap® Ca	Description ble Tie Installation Tool	Std. Pkg.
ERG50	Tool for 18-50 lb. (80-222 N) Cable Ties	1
ERG120	Tool for 50-120 lb. (222-533 N) Cable Ties	1







Cable Tie Installation Tools

Lightweight. Economical. Durable. Perfect for spot-tying!

They cinch up the tie with a squeeze action, and cut away the excess tail when twisted 180°. A specially designed pawl cuts away the tail if the tension limit is exceeded, thereby preventing the cable tie from being over-tightened.

- Installs Ty-Rap® cable ties up to 0.301 in. wide by 0.080 in. thick
- Designed for use by both left- and right-handed operators
- Lightweight, high-impact polymer and steel components

Cat. No.	Description	Tie Body	y Width	Std.
	Description	(in.)	(mm)	Pkg.
Ty-Rap® Cal	ole Tie Installation Tool — Light Duty			
WT1-TB	Cable Tie Installation Tool, 18–50 lb. (80–222.4 N)	0.09 - 0.18	2.39 - 4.67	1
WT2-TB	Cable Tie Installation Tool, 50–120 lb. (222.4–533.8 N)	0.18 - 0.301	4.67 - 7.65	I



Easy tension adjustment!

- Installs Ty-Rap® cable ties
- · Rugged metallic construction
- · Pistol-grip installation tool
- Tensions and cut cable tie tail off flush



Cat. No.	Description	Tie Body	Std.	
	Description	(in.)	(mm)	Pkg.
Ty-Rap® He	eavy-Duty Installation Tool — Mil	Spec Approv	ed	
WT199	Installation Tool, 18–50 lb. (80–222.4 N)	0.09 - 0.18	2.39 - 4.67	1
WT197	Installation Tool, 50–120 lb. (222.4–533.8 N)	0.18 - 0.30	4.67 - 7.65	•

Mil Spec Approved (WT199 — MS90387-1, WT197 — MS90387-2)

Get the job done right!

- Installs Ty-Rap® stainless steel cable ties
- Rugged stainless steel construction
- · Pistol-type installation tool
- Adjustable tension settings



Cat. No.	Description	Tie Bod	y Width	Std.
Gal. No.	Description	(in.)	(mm)	Pkg.
Ty-Rap® Heav	y-Duty Installation Tool — Sta	inless Steel		
DAS250	Stainless Steel Installation Tool	0.31	7.87	1

Makes tie installation easy!

WT3D

 Installs both self-locking Ty-Rap® cable ties and lashing ties

WT3S

· Installs stainless steel ties



Cat. No.	Description	Tie Bod	Std.					
	Description	(in.)	(mm)	Pkg.				
Ty-Rap® Ins	Ty-Rap® Installation Tool — Deltec™ & Stainless Steel							
WT3D	Deltec™ Installation Tool	0.18 - 0.50	4.67 - 12.70	1				
WT3S	Stainless Steel Installation Tool	0.50	12.70	Į.				



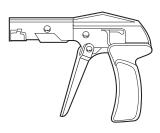
Cable Tie Installation Tools



QC-100 (plastic)

A lightweight tool for least critical applications. Cinch tie to desired bundle and twist tool to remove excess strap. Recommended for use with 18 - 50 pound ties.

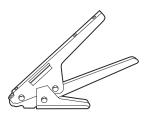
Cat. No.	Description	Tie Body Width (in.)	Std. Pkg.
Cable Tie Tool			
QC-100	Cable Tie Tool, 18-50 lb. tension Plastic Handle	0.094 - 0.184	1



L-200 Metal (steel)

Economy tool for use with 18 - 50 pound ties. Automatic cut-off removes excess strap flush against cable tie head. Tool is equipped with adjustable tensioning.

Cat. No.	Description	Tie Body Width (in.)	Std. Pkg.
Cable Tie Tool			
L-200	Cable Tie Tool, 18-50 lb. tension Steel Handle	0.094 - 0.184	1



L300-FR Metal (steel)

Rugged construction makes this tool ideal for use with our 120 - 175 pound ties. Cinch tie to desired bundle and pull trigger to cut excess flush at Cable Tie head. Field proven durability.

Cat. No.	Description	Tie Body Width (in.)	Std. Pkg.	
Cable Tie Tool				
L300-FR	Cable Tie Tool, 120-175 lb. tension Steel Handle	0.301 - 0.345	1	



L-400-C (plastic)

Heavy-Duty tool for use with 18 - 50 pound ties. Automatic cut-off and adjustable tensioning for dependable use in assembly applications.

Cat. No.	Description	Tie Body Width (in.)	Std. Pkg.
Cable Tie Tool			
L-400C	Cable Tie Tool, 18-50 lb. tension Plastic Handle	0.094 - 0.184	1

