

product range 2014

(2nd Edition)

Why Choose Twice Bright Lighting?

Twice Bright Lighting's recessed lighting is

- » Innovative
- » Shallow
- » IC AT Small Aperture
- » High Quality
- » Energy Efficient
- » Easy to Install

Conventional small aperture downlighting is inefficient due to its inability to be completely covered by insulation. Some solutions do exist where they keep insulation away from fixtures by establishing a void area around the fixture, usually with a metal box. It's very ineffective in the fact that it moves insulation away from where it should be; next to your ceiling and directly on top of your recessed lighting. This is especially ineffective when you have a shallow cavity to work with and the other solutions reduce the R-value of the insulation to almost nothing above your downlights.

With Twice Bright Lighting's innovative designs you can eliminate these inefficiencies and still have modern, energy efficient lighting.



Twice Bright Lighting's Recessed Lighting is...

- » Innovative We bring the latest designs and trends from Scandinavia to the North American market.
- » Shallow All of our fixtures are between 2 ½" and 4 ½" in height. Ideal for drop ceilings and low-clearance applications.
- » IC AT Small Aperture Our fixtures can be installed directly into insulated ceilings. They are Air Tight per ASTM E283.
- » High Quality Twice Bright fixtures are powder coated and are of solid steel construction.

- » Energy Efficient Besides being highly efficient by allowing our fixtures to be covered directly by insulation and being Air Tight, we offer energy saving lamps using Halogen, IR (Infrared) Halogen, CFL (Compact Fluorescent), and LED technologies.
- » Easy Installation Utilizing the sliding-arm system, butterfly clips and the quick connect terminals. Twice Bright fixtures reduce installation time to just minutes.

Easy Installation

Quick and easy installation!

Before you begin your installation, make sure you have chosen the correct model for your application. Twice Bright offers both line and low voltage options. Both have 120V input.

Our low voltage fixtures are all IC AT and are our shallowest solutions. They can be used almost anywhere!



Completely installed in mere minutes!

With our line voltage fixtures, we offer a complete range of IC AT and NON-IC fixtures. There are halogen, CFL and LED lamping options. We also offer integral LED fixtures in our XL series.

Pick your fixture, then enjoy the ease of installation of our downlights!



The hole is cut into the ceiling material with a hole saw and the wires are pulled through.



The wires are connected to the installation-friendly quick connector in the junction box.



Press the butterfly clips against the body of the fixture and push it through the hole.



Place the light source in the Twist Lock holder or directly into the fixture, depending on the model.



To see the installation video, please visit www.twicebright.com

Innovation

Certifications





Twice Bright Lighting prides itself in the innovation that we bring to the North American market. Drawing on European innovation, coupled with North American market demands, Twice Bright fills a void by offering IC AT remodel recessed lighting as well as offering the shallowest recessed lighting available.

Twice Bright Lighting also brings user friendly design and energy saving solutions to the North American market. We have halogen, CFL and LED energy savings solutions that will complement any modern lighting design.

All of Twice Bright Lighting's fixtures are tested and approved for the American and Canadian markets (UL1598, CSA22.2 No. 250.0). We use Intertek Testing Services to certify all of our fixtures so you can feel assured when installing our products.



Colour Codes

Reading our product codes: eg. CL 1220 TIF BZ

Maximum Wattage

11 - 50

XL	3" Integral LED Recessed	TI	Tilting	WH	White
CL	3" Low Voltage Recessed	TL	Twist Lock	BS	Brushed Steel
SL	3" Line Voltage Recessed	TIF	Tilting Square	BZ	Bronze
AL	4" Aluminum Reflector Recessed	TLF	Twist Lock Square	BL	Black
12, 35 or 120	Output Voltage	TI-TL	Tilting Twist Lock	CH	Chrome

Wet Location Twist Lock

Our WLTL accessory can be put into any of the following fixtures to make them rated for Wet Locations:


CL1220TL SL12025TL
CL1220TLF SL12025TLF
XL3512TL SL12050TL
XL3512TLF SL12050TLF



- Available in all finishes
- Clear or frosted lens

Mounting Plates

For use in new construction. Our mounting plates allow you to plan where your fixtures will be and keep the wiring close to the hole. They come complete with a plate and two hanger bars.



VVLIL		
	FINISH	GLASS
	WH = WHITE CH = CHROME BZ = BRONZE BS = BRUSHED BL = BLACK	FR= FROSTED

eg.WLTL BS-FR

Ordering Code	Hole Diameter
NCMP 2500	2 ½"
NCMP 2750	2 3/4"
NCMP 3000	3"
NCMP 3125	3 1/8"
NCMP 3625	3 5/8"

5 XL Series Modules





- » High efficacy
- » Dimmable with a dimmer designed for use with an electronic transformer
- » Easy installation low voltage bi-pin connector

XL SERIES MODULES

Available color temperatures (K) and lumens (lm): 2700K / 830lm (CRI 80); 3000K / 865lm (CRI 80); 4000K / 900lm (CRI 80); 5000K / 955lm (CRI 75); 2700K / 565lm (CRI 95); 3000K / 575lm (CRI 95).

MLXL

XL LED Module	CRI	CCT	Beam Angle
	7 = CRI > 70	27 = 2700K	$15 = 15^{\circ}$
	8 = CRI > 80	30 = 3000 K	$24 = 24^{\circ}$
	9 = CRI > 95	40 = 4000 K	$38 = 38^{\circ}$
		50 = 5000K	

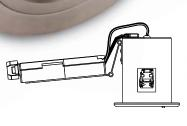
eg. MLXL83024



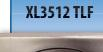




- » For use on 120V circuit
- » Approved for feed-through wiring
- » Can be used with AWG 14 or AWG 12 wire








Module Retaining Mechanism	Twist-Lock	Twist-Lock
Trim Diameter	3 ¾″ (85 mm)	3 3/8" (85 mm ²)
Hole Diameter	2 ¾" (70 mm)	2 ¾" (70 mm)
Height	3 ½" (89 mm)	3 ½" (89 mm)
Rated Location	Damp	Damp
Ceiling Type	Type IC	Type IC
Input Voltage	120 Volt	120 Volt
Output Voltage	35 Volt	35 Volt
Power Consumption (Total)	12 Watt	12 Watt
Module	XL Series	XL Series

* Check for availability











- » For use on 120V circuit/12V output (comes with integral electronic transformer)
- » Approved for feed-through wiring, 5 spring connector makes through-wiring easy with up to a 5 wire cable
- » Can be used with AWG 14 or AWG 12 wire

	CL 1220	CL 1220 TL	CL 1220 TLF	
Lamp Retaining Mechanism	C-Ring	Twist-Lock	Twist-Lock	
Trim Diameter	3 ¾″ (85 mm)	3 3/8" (85 mm)	3 3/8" (85 mm ²)	
Hole Diameter	2 ½" (64 mm)	2 ¾" (70 mm)	2 ¾" (70 mm)	
Height	2 ½" (64 mm)	2 ½" (64 mm)	2 ½" (64 mm)	
Rated Location	Damp	Damp	Damp	
Ceiling Type	Type IC	Type IC	Type IC	
Input Voltage	120 Volt	120 Volt	120 Volt	
Lamp Base	GU5.3	GU5.3	GU5.3	
Output Voltage	12 Volt	12 Volt	12 Volt	
Maximum Wattage	20 Watt **	20 Watt **	20 Watt **	
















3" IC AT Low Voltage

- » Dimmable with a dimmer designed for use with an electronic transformer
- » Fixtures are supplied without lamps
- » When using halogen lamps only use lamps with aluminum backed reflectors

CL 1220TI-TL**	*	CL 1220 TI	CL 1220 TIF	
Twist-Lock (Tilt 35°)		C-Ring (Tilt 35°)	C-Ring (Tilt 35°)	
3 ¾" (95 mm)		3 ½" (89 mm)	3 3/8" (85 mm ²)	
3 ½" (78 mm)		3" (76 mm)	3" (76 mm)	
2 ½" (64 mm)		2 ½" (64 mm)	2 ½" (64 mm)	
Damp		Damp	Damp	
Type IC		Type IC	Type IC	
120 Volt		120 Volt	120 Volt	
GU5.3		GU5.3	GU5.3	
 12 Volt		12 Volt	12 Volt	
20 Watt **		20 Watt **	20 Watt **	

- * Check for availability
- ** Or recommended Soraa LED (pg. 16)
- *** Only available in White and Brushed Steel finishes







3" IC AT Line Voltage

- » Dimmable with TRIAC dimmer (SL12011 non-dimmable)
- » Fixtures are supplied without lamps, excluding SL12011
- » If used for primary lighting we recommend using TCP dimmable LEDs (pg.16)
- » When using halogen lamps only use lamps with aluminum backed reflectors

SL12011	SL 12025 TI	 SL 12025 TIF	
CFL	C-Ring (Tilt 20°)	C-Ring (Tilt 20°)	
3 ¾" (85 mm)	3 ½" (89 mm)	3 3/8" (85 mm ²)	
2 ½" (64 mm)	3" (76 mm)	3" (76 mm)	
3 5⁄8" (92 mm)	4 ¼"(108 mm)	4 ¼"(108 mm)	
Damp	Damp	Damp	
Type IC	Type IC	Type IC	
120 Volt	120 Volt	120 Volt	
GU10	GU10	GU10	
120 Volt	120 Volt	120 Volt	
11 Watt	25 Watt **	25 Watt **	

- * Check for availability
- ** or recommended TCP or Soraa LEDs (pg. 16)





3" NON-IC Line Voltage

- » Dimmable with TRIAC dimmer
- » Fixtures are supplied without lamps
- » When using halogen lamps only use lamps with aluminum backed reflectors

SL12050 TI - SS	***	SL12050 TI	_	SL12050 TIF	
C-Ring (Tilt 20°)		C-Ring (Tilt 20°)		C-Ring (Tilt 20°)	
3 ½" (89 mm)		3 ½" (89 mm)		3 3/8" (85 mm²)	
3" (76mm)		3" (76mm)		3" (76mm)	
4 ¼"(108 mm)		4 ¼"(108 mm)		4 ¼"(108 mm)	
Damp		Damp		Damp	
Type NON-IC		Type NON-IC		Type NON-IC	
120 Volt		120 Volt		120 Volt	
GU10		GU10		GU10	
 120 Volt		120 Volt		120 Volt	
50 Watt **		50 Watt **		50 Watt **	

- * Check for availability
- ** Or recommended TCP or Soraa LEDs (pg. 16)
- *** 316L grade Stainless Steel construction. 10 year rust-free warranty.







With Every Fixture 14

Included in the box...

To make your installation easier we include a few items in the box:



Mounting Ring - our mounting rings help reduce damage to softer ceiling materials and allow easier removal of the fixtures if they require adjustment or maintenance.



Armoured Cable Adaptor - inside every box we include an armoured cable adaptor which replaces the screw down clamp that you would use with regular wire.



Recomended For Our Fixtures

	Halogen	TBL CFL	TCP ELITE LED
Туре	Halogen	CFL	LED
Base	GU10	GU10	GU10
Voltage	120V	120V	120V
Wattage	20W - 35W - 50W	11W	7W
Lumens	180 - 280 - 450	600	500-550
Color Temperature	2700K	2700K	24-, 27-, 30-, 4100K
CRI (Color Rendering Index)	99	80	82
Beam Spread	25°, 35°	90°	20°, 40°
Rated Life (hours)	2000	8000	25,000
Dimmable	YES	NO	YES
Fixture Compatibility	SL & AL Series	SL12011	SL & AL Series



^{*} Only works with TL fixtures

^{**} See our website for recommended dimmers www.twicebright.com







17 **LED Mirrors**



Twice Bright Lighting's LED Mirrors are a must have item in today's luxury bathroom. High quality float glass with bevelled edges, electronic LED driver and superbright LEDs are standard with all our mirrors.

Extras can include: glass shelf, infrared sensor switch, demisting pad, digital clock, power socket, USB socket, RGB LED (remote included).

Make Twice Bright LED Mirrors a part of your residential or architectural project. Please check www.twicebright.com or contact us for for more information.

^{*} Mirrors may not be in stock. Please call for availability.

Under Cabinet, Step/Wall Lights 18













Twice Bright Lighting offers a variety of under cabinet and step/wall light LED products.

Our under cabinet lights are the perfect addition to a modern kitchen.

We have 12V and 120V step/wall lights which install into single, double and triple gang junction boxes. All are approved for Wet Locations.

Our 12V mini step/wall lights, which come in round and square trim options, are great for discreet step and wall lighting applications.

Please visit www.twicebright.com to see our latest offering in these categories.



twicebright

Twice Bright Lighting Co. Ltd. 108 - 11860 Hammersmith Way

Richmond, BC Canada V7A 5G1
Tel: 1 (778) 297-2121
Fax: 1 (778) 297-2122
Toll Free: 1 (888) 484-7295

www.twicebright.com