


## **TL Tapelight Series**

**Mounting Accessories** 

# Type \_\_\_\_\_



### **Aluminum Mounting Channel**

Provides excellent heat sinking and protection to the LEDs while ensuring a clean, straight run. Outdoor/wet listed Tapelight is not compatible with channel end caps or diffusion lenses, except when using the Deep Standard Channel.

TLACS6 - 6' Standard Channel, Aluminum TLACS6-B - 6' Standard Channel, Black

**TLAC8T6** - 6' Deep Standard Channel, Aluminum **TLAC8T6-B** - 6' Deep Standard Channel, Black

**TLACD6** - 6' Double Wide Channel, Aluminum **TLACD6-B** - 6' Double Wide Channel, Black

TLACA6 - 6' 45° Angled Channel, Aluminum
TLACA6-B - 6' 45° Angled Channel, Black
TLACR6 - 6' Recessed Channel, Aluminum

TLACR6 - 6' Recessed Channel, Black
TLAC06 - 6' Round Channel, Aluminum

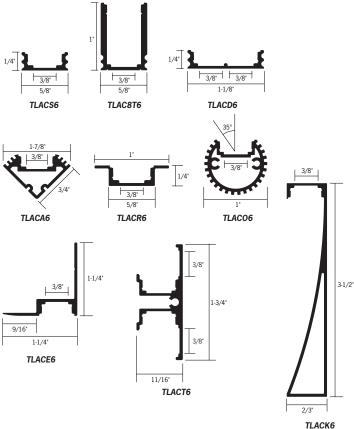
**TLACO6** - 6' Round Channel, Aluminun **TLACO6-B** - 6' Round Channel, Black

TLACE6 - 6' Ceiling Edge Mount Channel, Aluminum
TLACE6-B - 6' Ceiling Edge Mount Channel, Black
TLACE6-P - 6' Ceiling Edge Mount Channel, White

TLACK6 - 6' Toe Kick Channel, Aluminum
TLACK6-B - 6' Toe Kick Channel, Black
TLACK6-P - 6' Toe Kick Channel, White

TLACT6 - 6' Wall Mount "T" Channel, Aluminum TLACT6-B - 6' Wall Mount "T" Channel, Black TLACT6-P - 6' Wall Mount "T" Channel, White







#### **Aluminum Channel Mounting Clips**

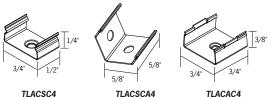
Catalog No.\_

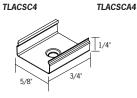
(4) Mounting clips and (4) Philips head screws per package. 24" Between clips recommended for most applications.

**TLACSC4** - Standard Channel Mounting **TLACSCA4** - Standard Channel, Angled Mounting **TLACAC4** - Angled Channel Mounting

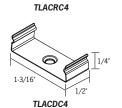
TLACRC4 - Recessed Channel Mounting
TLACOC4 - Round Channel Mounting
TLACDC4 - Double Wide Channel Mounting

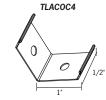
**TLACDCA4** - Double Wide Channel, Angled Mounting **TLACTC4** - Wall Mount "T" Channel Mounting Clip Set

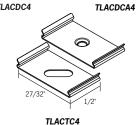














# **TL Tapelight Series**

## **Mounting Accessories**

Туре			
Project			

Catalog No.



#### **Acrylic Diffusion Lens**

For use with mounting channel. Provides extra protection for the LEDs as well as diffusion to reduce glare. 6' L x 1/2" W. Wet listed Tapelight is not compatible with channel end caps or diffusion lenses.

TLALC6 - Clear Lens TLALF6 - Frosted Lens

TLALCD6 - Double Wide Clear Lens **TLALFD6** - Double Wide Frosted Lens



#### **Aluminum Channel End Caps**

Creates a clean finish to the mounting channel. Set of two (2) end caps; one open, one closed. Wet listed Tapelight is not compatible with channel end caps or diffusion lenses.

- Standard Channel End Caps, Grey TLACSE2 TLACSE2-B - Standard Channel End Caps, Black TLAC8TE2 - Deep Channel End Caps. Grev TLAC8TE2-B - Deep Channel End Caps, Black TLACAE2 - Angled Channel End Caps, Grey TLACAE2-B - Angled Channel End Caps, Black **TLACRE2** - Recessed Channel End Caps, Grey TLACRE2-B - Recessed Channel End Caps, Black TLACOE2 - Round Channel End Caps, Grey TLACOE2-B - Round Channel End Caps. Black **TLACDE2** - Double Wide Channel End Caps, Grey TLACDE2-B - Double Wide Channel End Caps, Black **TLACKE2** - Toe Kick End Caps, Grey **TLACKE2-B** - Toe Kick End Caps, Black

TLACKE2-P - Toe Kick End Caps, White TLACTE2 - Wall Mount "T" End Caps, Grey
TLACTE2-B - Wall Mount "T" End Caps, Black
TLACTE2-P - Wall Mount "T" End Caps, White



#### Wet Listed Tapelight End Caps

Included with wet listed Tapelight kit. Use with silicone sealant to create a water tight seal after tape is cut. Set of two (2) end caps.

TLAOEC2



#### **Wet Listed Tapelight Mounting Clips**

Included with wet listed Tapelight kit. Four (4) mounting clips and eight (8) Philips head screws per package. 24" Between clips is recommended for most applications.

**TLAOMC4** 



#### Wet Listed Tapelight Silicone Sealant

Included with wet listed Tapelight kit. For securing end caps to end of tapelight to create a water-tight seal.

www.contechlighting.com

**TLAOSG**