

MIGN

Mini Genie Compact Fully-Recessed Emergency Light

Features

- Fully self-contained emergency light that can be recessed into walls or ceilings.
- Compact, universal (wall or ceiling) backbox is provided with fully adjustable mounting hardware to suit virtually any application.
- Universal backbox can be pre-shipped for pre-installation at job-site.
- Compact rotating 4" door.
- Superflux 25 watt lamps are equivalent to the light output of 35 watt MR11 lamps.
- UL listed 90 minute run-time.
- Can be painted or wall-papered to seamlessly blend with architecture.
- · Soft-close doors.
- Optional infra-red hand-held remote control testing.
- Modular assembly and quick connector wiring for easy installation.
- Uni-directional deflecting drive band motor (patent pending).
- Solid state microprocessor controlled circuitry.
- Line latch prevents unnecessary discharge of battery during installation.
- Brownout sensing ensures emergency operation during periods of low line voltage.
- · Battery LVCO.
- Fully automatic operation.
- Battery diagnostics comes standard on all units.
- Soft start lamp circuit.
- 120/277 VAC field-selectable inputs.

Construction

- Textured, white powder coated, die-cast zinc frame and door.
- Spring latch lamp holders.
- · No external mounting hardware.





Mini Genie Closed



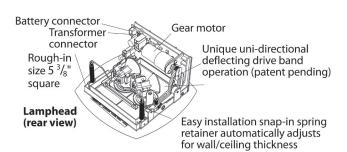


MIGN

Lamps are independently adjustable for optimum \(\)

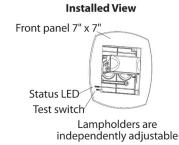
Mini Genie Compact Fully Recessed Emergency Light

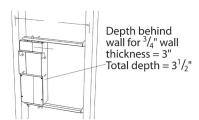
Ordering Information



Wall Mount Unit

Wall Mounting





Multiple Unit Spacing 55' to

Mounting Height 7' to 14'

Series

MIGN-25 = (2) 25W Superflux MR11 Lamps **MIGN-20** = (2) 20W Superflux MR11 Lamps

Battery

LC = Lead Calcium

NC = NiCad

Mounting

UI = Universal Backbox included

SM = Surface Mount

UP = Pre-ship Backbox

Options

CP = Chicago Plenum Listed

DL = Damp Location

NY = New York City Approved

SQ = Square Trim

TD = Time Delay

SD = Full Self-Diagnostics

CC = Custom Color

TLRT = Infra-red remote control (order separately)

Lamp socket rotates on 2nd axis more

than 90 degrees to

to cover around corners.

Overall Size

• Front Panel: 7" x 7"

• Rotating Door: 4" × 4"

Backbox Size

• 5.25" x 14.375"

Rough-in Size

• 5.375" x 5.375"

Weight

12 lb

Approvals

• UL924

• NY City approved calendar #48850

• NFPA 101 Life Safety Code

• NFPA 70-NEC

OSHA

Temperature Rating

• LC: From 45°F to 85°F

• NC: From 32°F to 102°F

Warranty

• Isolite offers a 3-year limited warranty. For further details, refer to General Warranty and Obligations in the Isolite manual or on our website. Lamps not warranted.

4' Egress Path

www.isolite.com